

COMMONWEALTH OF KENTUCKY DEPARTMENT OF REVENUE FRANKFORT, KENTUCKY 40620

42A740(PKT) (10-11)

2011 Kentucky Individual Income Tax Forms



www.revenue.ky.gov



Electronic Filing—It's to your advantage! Choose one of these easy methods!

Federal/State Electronic Filing—Individuals who use a professional tax practitioner to prepare their Kentucky income tax return can file both their state and federal returns by using the E-File Program. With no data entry, you can have your refund in just a few short weeks.

Federal/State Online Filing—This filing method offers the same benefits as the Federal/State E-Filing Program, but you prepare and file your return from the convenience of your own home computer.

What's Inside:				
Forms and Schedules Included				
Form 740				
Form 740–EZ				
Schedule A				
Schedule M				
Schedule P				
Form 2210–K				
Form 5695–K				
Form 8863–K				
Taxpayer Assistance	1			
What's New	2			
General Information	3–5			
Federal/State Differences	6			
Form 740 Instructions	7–18			
Kentucky Use Tax	12			
Schedule M Instructions	20–21			
Depreciation – Create a Kentucky Form 4562	21			
Schedule A Instructions	22–27			
Form 2210-K Instructions	28			
Form 5695-K Instructions	29–30			
Form 8863-K Instructions	31			
Tax Table	33-36			
Your Rights as a Kentucky Taxpayer bac	inside k cover			

Г



CLICK. ZIP. FAST ROUND TRIP.

Are you eligible for free, online tax preparation and electronic filing services?

Thanks to an alliance between the Kentucky Department of Revenue, the Internal Revenue Service (IRS) and the tax software industry called the Free File Alliance, LLC, over one million Kentucky taxpayers may now prepare and file their taxes online at no cost.

For those taxpayers without in-home Internet access, a visit to your local public library can provide the Internet access needed to determine eligibility, select a provider and complete the return.

Visit our Web site at **www.revenue.ky.gov** and check out electronic filing methods.

TAXPAYER ASSISTANCE—www.revenue.ky.gov

Refund Inquiries—Information may be obtained on the status of income tax refunds by using the department's Automated Refund and Tax Information System (ARTIS). This service is available 24 hours a day.

The following information from your return will be required:

· Your Social Security number shown on the return.



• The **exact** whole-dollar amount to be refunded to you.

Once you have the required information, call (502) 564-1600 and follow the recorded instructions. If during the call you do not receive a refund mailing date, **please allow seven days before calling again**.

Kentucky Taxpayer Service Centers – Information and forms are available in the following locations:

Ashland 134 Sixteenth Street, 41101–7670 (606) 920–2037

Bowling Green 201 West Professional Park Court, 42104–3278 (270) 746–7470

Central Kentucky 501 High Street Frankfort, 40601-2103

(502) 564–4581 (General Information) (502) 564–3658 (Forms)

Corbin

15100 North US 25E, Suite 2, 40701–6188 (606) 528–3322

Hopkinsville

181 Hammond Drive, 42240–7926 (270) 889–6521 Louisville 600 West Cedar Street 2nd Floor West, 40202–2310 (502) 595–4512

Northern Kentucky Turfway Ridge Office Park 7310Turfway Road, Suite 190 Florence, 41042–4871 (859) 371–9049

Owensboro

Corporate Center 401 Frederica Street Building C, Suite 201, 42301 (270) 687–7301

Paducah

Clark Business Complex, Suite G 2928 Park Avenue, 42001–4024 (270) 575–7148

Pikeville

Uniplex Center, Suite 203 126 Trivette Drive, 41501–1275 (606) 433–7675

What's New

FAMILY SIZE TAX CREDIT—This credit provides benefits to individuals and families at incomes up to 133 percent of the threshold amount based on the federal poverty level. The 2011 threshold amount is \$10,890 for a family size of one, \$14,710 for a family of two, \$18,530 for a family of three and \$22,350 for a family of four or more.

STANDARD DEDUCTION—For 2011, the standard deduction is \$2,240.

KENTUCKY SMALL BUSINESS INVESTMENT CREDIT—For taxable years beginning after December 31, 2010, a small business may be eligible for a nonrefundable credit of up to one hundred percent (100%) of the Kentucky income tax imposed under KRS 141.020 or 141.040, and the limited liability entity tax imposed under KRS 141.0401.

The small business development credit program authorized by KRS 154.60-020 and KRS 141.384 was amended to allow the credit to apply to taxable years beginning after Dec. 31, 2010. The definition of *base year* for purposes of the credit computation was changed to the first full year of operation that begins on or after Jan.1, 2009 and before Jan. 1, 2010.

Small businesses are eligible to apply for credits and receive final approval for these credits one (1) year after the small business:

- Creates and fills one (1) or more eligible positions over the base employment, and that position or positions are created and filled for twelve (12) months; and
- Invests five thousand dollars (\$5,000) or more in qualifying equipment or technology.

The small business shall submit all information necessary to the Kentucky Economic Development Finance Authority to determine credit eligibility for each year and the amount of credit for which the small business is approved.

The maximum amount of credits that may be committed in each fiscal year by the Kentucky Economic Development Finance Authority shall be capped at three million dollars (\$3,000,000). The maximum amount of credit for each small business for each year shall not exceed twenty-five thousand dollars (\$25,000). Unused credits may be carried forward for up to five (5) years.

ENDOW KENTUCKY TAX CREDIT—Effective for taxable years beginning on or after Jan. 1, 2011, the Endow Kentucky Tax Credit was created to encourage donations to community foundations across the Commonwealth. **KRS 141.438** was created to allow a nonrefundable income tax and limited liability entity tax credit of 20 percent of the value of the endowment gift, not to exceed \$10,000. Unused credit may be carried forward for use in a subsequent taxable year, for a period not to exceed five years. The total amount of credit that may be awarded by the Department of Revenue in each fiscal year is \$500,000. An application for preliminary authorization for the credit must be submitted to the Department of Revenue.

If preliminary approval is received from the department, the taxpayer must make an endowment gift within 30 days of preliminary approval to a qualified community foundation, county-specific component fund, or affiliate community foundation which has been certified by the Endow Kentucky Commission created by KRS Chapter 147A. The taxpayer has ten days after making the gift to provide the department with proof of the gift. The department will issue a final tax credit letter to the taxpayer if the gift is approved after receipt of the proof.

NEW MARKETS DEVELOPMENT PROGRAM TAX CREDIT—The New Markets Development Program Tax Credit was created in KRS 141.432 to 141.434 to encourage taxpayer investment in low-income communities. A taxpayer that makes a qualified equity investment in a qualified community development entity may be eligible for a credit that may be taken against the corporation income tax, individual income tax, insurance premiums taxes and limited liability entity tax. The qualified community development entity must first submit an application to the Department of Revenue for approval. The person or entity actually making the loan or making the equity investment will be able to claim a credit, subject to a \$5 million credit cap each fiscal year, by completing Form 8874(K)-A.

Any unused approved credit may be carried forward for use in any subsequent tax year. Additional information regarding this new credit program will be provided via our Web site at <u>www.revenue.ky.gov</u>.

CERTIFIED REHABILITATION TAX CREDIT—The certified rehabilitation credit cap has been increased from \$3 million to \$5 million effective for applications received on or after April 30, 2010. Effective for applications for preliminary approval received on or after April 30, 2010, the credit will be refundable if a proper election form is filed. The refundable credit is reported on Form 740, Page 2, Line 30(c). (KRS 171.396, 171.397 and 141.382)

General Information

Which form should I file?

File Form 740-EZ if you are a Kentucky resident for the entire year and:

- are filing federal Form 1040EZ.
- file as single.
- do not claim additional credits for being age 65 or over, blind, or a member of the Kentucky National Guard at the end of 2011.
- had only wages, salaries, tips, unemployment compensation, taxable scholarship or fellowship grants, and taxable interest was \$1,500 or less.

File Form 740 if you are a full-year Kentucky resident and:

- have farm, business, rental and/or capital gain income or losses.
- itemize deductions.
- have additions to or subtractions from federal adjusted gross income (see instructions). *Schedule M required.*
- report on an accrual basis.
- claim Kentucky estimated tax payments.
- have pension income.

File Form 740-NP if you are a nonresident and:

• had income from Kentucky sources.

or are a part-year Kentucky resident and:

- moved into or out of Kentucky during the taxable year.
- had income while a Kentucky resident.
- had income from Kentucky sources while a nonresident.

Computer-Generated Returns and 2-D Bar Code

Most software packages produce a 2-D bar code. The Department of Revenue scans the bar code that contains all of the information needed to process your return. The bar code is printed in the upper right-hand corner of the return when you prepare your return using an approved software package. Last minute changes should be entered into the program and the entire return printed again so that the bar code also contains the correct information. This bar code should not be covered up or marked through. Using the bar code reduces data entry errors for the department and results in a faster refund for you.

Check to be sure your software generates an acceptable form. A list of vendors whose software has been approved is posted on the Internet at **www.revenue.ky.gov**, the Department of Revenue's Web site.

Where to Get Forms

Forms and instructions are available online from the Department of Revenue's Web site at **www.revenue.ky.gov** and at all Kentucky Taxpayer Service Centers. They may also be obtained by writing FORMS, Kentucky Department of Revenue, Frankfort, KY 40620, or by calling (502) 564-3658.

Address Change

If you move after you file your tax return, please notify the Kentucky Department of Revenue of your new address. This can be done by sending a change of address card (available at your local post office) to:Taxpayer Assistance Section, Kentucky Department of Revenue, P.O. Box 181, Station 56, Frankfort, KY 40602-0181. Notification can also be made to any Kentucky Taxpayer Service Center. A list of locations is included in your packet.

Refund Inquiries

The Automated Refund and Tax Information System (ARTIS) is a touch-tone telephone system designed to provide information about your individual income tax return. Information about electronically filed returns should be available within 72 hours of receipt. Information about other refund request filed on paper will be available after the return has completed initial processing (approximately 12 weeks).

The ARTIS number is (502) 564-1600. It is available 24 hours a day, 7 days a week. If during the call you do not receive a refund mailing date, please allow seven days before calling again.

Need a Copy of Your Tax Return?

If you need a copy of your tax return, you must send your request in writing to: Taxpayer Assistance Section, Kentucky Department of Revenue, P.O. Box 181, Station 56, Frankfort, KY 40602-0181. Please include your name(s) as it appeared on your return, Social Security number(s), your complete mailing address, and a photo ID. To ensure confidentiality, all requests must include your signature.

How Long Should Records be Kept?

Keep a copy of your tax return, worksheets and records of all items appearing on it (such as Forms W-2 and 1099 or other receipts) until the statute of limitations runs out for that return.

Usually, this is four years from the date the return was due or filed (with extensions), or the date the tax was paid, whichever is later. You should keep some records longer. For example, keep property



records (including those on your home) as long as they are needed to figure the basis of the original or replacement property.

Filing as an Injured Spouse on Your Federal Form 1040?

Kentucky does not recognize the federal injured spouse form. Income tax refunds may be withheld by the department if you owe money to the Kentucky Department of Revenue, another state agency or the Internal Revenue Service.

Kentucky law requires the offset of the entire refund if a joint return is filed. If spouses want to keep their tax liabilities and/or refunds separate, each must file a separate tax form. If you choose to file separately on a combined return, for agencies other than the Department of Revenue, the refund will be apportioned between spouses, based on each spouse's income. The indebted spouse's refund will then be paid to the appropriate agency.

Death of a Taxpayer

If a taxpayer died before filing a return for 2011, the taxpayer's spouse or personal representative may have to file and sign a return for that taxpayer. A personal representative can be an executor, administrator or anyone who is in charge of the deceased taxpayer's property. If the deceased taxpayer did not have to file a return but had tax withheld, a return must be filed to get a refund. The person who files the return should enter "**DECD**" after the deceased taxpayer's name and write "**DECEASED**" and the date of death across the top of the return.

If your spouse died in 2011 and you did not remarry in 2011, you can file jointly or separately on a combined return. The return should show your spouse's 2011 income before death and your income for all of 2011. You can also file jointly or separately on a combined return if your spouse died in 2012 before filing a 2011 return. Write "Filing as surviving spouse" in the area where you sign the return. If someone else is the personal representative, he or she must also sign.

Death of Military Personnel Killed in Line of Duty

KRS 141.010(10)(t) exempts all income earned by soldiers killed in the line of duty from Kentucky tax for the years during which the death occurred and the year prior to the year during which the death occurred.

The exemption applies to tax years beginning after December 31, 2001. The income exclusion applies to all income from all sources of the decedent, not just military income. The exclusion includes all federal and state death benefits payable to the estate or any beneficiaries.

Amended returns may be filed for the year the soldier was killed in the line of duty and the year prior to the year of death. The amended returns must be filed within the statute of limitations period; four years from the due date, the extended due date or the date the tax was paid, whichever is later. If a combined return was filed, the exclusion would apply to the income reported in Column A or Column B of the Kentucky return attributable to the military member. If a joint return was filed, the income must be separated accordingly. Refunds will be issued in the names on the original return. Beneficiaries or estates that received death benefits that were included in a Kentucky return may file an amended return to request a refund of taxes paid on the benefit.

The Department of Revenue will use the Veterans Administration definition for "in the line of duty," which states that a soldier is in the line of duty when he is in active military service, whether on active duty or authorized leave; unless the death was the result of the person's own willful misconduct.

Income Tax Withholding for 2012

If the amount you owe or the amount you overpaid is large, you may want to change the amount of income tax withheld from your 2012 pay. To do so you must file a new Form K-4 with your employer.

The Family Size Tax Credit is based on modified gross income and the size of the family. See instructions for Lines 20 and 21 for further explanation of these limitations. Changes have been made to the Special Withholding Exemption Certificate (Form K-4E) to reflect the Family Size Tax Credit. If you do not expect to have any tax liability for the current year and you meet the modified gross income requirements, you may be entitled to claim exemption from withholding of Kentucky income tax. The Special Withholding Exemption Certificate (Form K-4E) can be downloaded at http://revenue.ky.gov/ business/whtax.htm, the Department of Revenue's Web site.

2012 Estimated Tax Payments

Persons who reasonably expect to have income in excess of \$5,000 from which no Kentucky income tax will be withheld may be required to make estimated tax payments on Form 740-ES. However, if the amount of estimated tax is \$500 or less, no estimated payments are required.

Persons who do not prepay at least 70 percent of the tax liability may be subject to a 10 percent penalty for underpayment of estimated tax. If you are required to make estimated tax payments you may also be subject to interest if the payments are not made timely. Prepayments for 2012 may be made through withholding, a credit forward of a 2011 overpayment or estimated tax installment payments. The instructions for Form 740-ES include a worksheet for calculating the amount of estimated tax due and for making installment payments. These forms may be obtained from the Kentucky Department of Revenue, Frankfort, KY 40620, or any Kentucky Taxpayer Service Center, You may also download Form 740-ES and instructions at www.revenue. ky.gov, the Department of Revenue's Web site.

Return Adjustments

If the Department of Revenue adjusts your return and you do not understand the adjustment, you may write to Taxpayer Assistance, Kentucky Department of Revenue, P.O. Box 181, Station 56, Frankfort, KY 40602-0181 or call (502) 564-4581. If you disagree with an adjustment made to your return, you may appeal that adjustment by submitting a written protest within 45 days of notification.

Amended Returns

If you discover that you omitted deductions or otherwise improperly prepared your return, you may obtain a refund by filing an amended return within four years of the due date of the original return. You are required to file an amended return to report omitted income. You may obtain Form 740-X by contacting a Kentucky Taxpayer Service Center or writing FORMS, Kentucky Department of Revenue, Frankfort, KY 40620. You may also download Form 740-X at www.revenue.ky.gov, the Department of Revenue's Web site.

Federal Audit Adjustments



Taxpayers who have received a final determination of an Internal Revenue Service audit must submit a copy to the department within 30 days of its conclusion. The information should be submitted to the Individual Governmental Program Section, Kentucky Department of Revenue, P.O. Box 1074, Station 68, Frankfort, KY 40602-1074.

Confidentiality

Kentucky Revised Statute 131.190 requires the Department of Revenue to maintain strict confidentiality of all taxpayer records. No employee of the Department of Revenue may divulge any information regarding the tax returns, schedules or reports required to be filed. However, the Department of Revenue is not prohibited from providing evidence to or testifying in any court of law concerning official tax records. Also, Department of Revenue employees or any other person authorized to access confidential state information are prohibited from intentionally viewing such information without an official need to view.

The department may provide official information on a confidential basis to the Internal Revenue Service or to any other governmental agency with which it has an exchange of information agreement whereby the department receives similar or useful information in return.

Individuals who receive a federal extension are not required to request a separate Kentucky extension. They can meet the requirements by attaching a copy of the application for automatic federal extension to the Kentucky return.

IRS extensions by e-file (by personal computer or a tax **P** professional) - Attach a

copy of Form 4868 with the confirmation number in the lower right-hand corner of the form or a copy of the electronic acknowledgment.

VENTURK

Military Personnel—Kentucky residents who are in the military are often granted extensions for tax filings when serving outside the United States. Any extension granted for federal income tax purposes will be honored for Kentucky income tax purposes.

Combat Zone Extension – Members of the Army, Navy, Marines, Air Force, or Public Health Service of the United States government who serve in an area designated as a combat zone by presidential proclamation shall not be required to file an income tax return and pay the taxes, which would otherwise become due during the period of service, until 12 months after the service is completed. Members of the National Guard or any branch of the Reserves called to active duty to serve in a combat zone are granted the same extension.

Interest and Penalties-Interest at the "tax interest rate" applies to any income tax paid after the original due date of the return. If the amount of tax paid by the original due date is less than 75 percent of the tax due, a late payment penalty may be assessed (minimum penalty is \$10).

Interest and penalty charges can be avoided or reduced by sending payment with your extension request by the due date. If you wish to make a payment prior to the due date of your return when using the:

- (1) Kentucky Extension-Complete Section II, Kentucky Extension Payment Voucher, of the Application for Extension of Time to File, Form 40A102, and send with payment. Write "KY Income Tax-2011" and your Social Security number(s) on the face of the check.
- (2) Federal Automatic Extension-Make a copy of the lower portion of the federal Application for Automatic Extension, Form 4868, and send with payment. Write "KY Income Tax-2011" and your Social Security number(s) on the face of the check.

Personal Property Forms

Kentucky business taxpayers are reminded to report all taxable personal property, except motor vehicles, owned on January 1 to either the property valuation administrator in the county of residence (or location of business) or the Office of Property Valuation in Frankfort. Tangible personal property is to be reported on the Tangible

Personal PropertyTax Return, Form 62A500. The due date for this return is May 15.



Do not mail this return with your income tax return; use a separate envelope.

Extension of Time to File

Taxpayers who are unable to file a return by April 17 may request an extension. The request for the extension must be submitted in writing to the Department of Revenue on or before the due date of the return. The request must state a reasonable cause for the inability to file. Inability to pay is not an acceptable reason. Acceptable reasons include, but are not limited to, destruction of records by fire or flood and serious illness of the taxpayer. Extensions are limited to six months. A copy of the Kentucky extension request must be attached to the return.

Kentucky Department of Revenue **Mission Statement**

As part of the Finance and Administration Cabinet, the mission of the Kentucky Department of Revenue is to administer tax laws, collect revenue, and provide services in a fair, courteous, and efficient manner for the benefit of the Commonwealth and its citizens.

* * * * * * * * * * * * * * * *

The Kentucky Department of Revenue does not discriminate on the basis of race, color, national origin, sex, religion, age or disability in employment or the provision of services.

2011 FEDERAL/KENTUCKY INDIVIDUAL INCOME TAX DIFFERENCES

Kentucky income tax law is based on the federal income tax law in effect on December 31, 2006. The Department of Revenue generally follows the administrative regulations and rulings of the Internal Revenue Service in those areas where no specific Kentucky law exists. The chart below provides a quick reference guide to the major federal/Kentucky differences. It is not intended to be all inclusive. Items not listed may be referred to the Department of Revenue to determine Kentucky tax treatment.

PROVISION	FEDERAL TAX TREATMENT	KENTUCKY TAX TREATMENT
1. Interest from Federal Obligations	Taxable	Exempt
2. Retirement Income from:		Partially exempt if retired
Commonwealth of Kentucky Retirement Systems	Taxable	after December 31, 1997; exempt if retired before
Kentucky Local Government Retirement Systems	Taxable	January 1, 1998; Schedule P may be required
Federal and Military Retirement Systems	Taxable	
 Pensions and Annuities Starting After 7/1/86 and Before 1/1/90 	3-year recovery rule eliminated	3-year recovery rule retained
4. Other Pension and Annuity Income	Taxable	100% excludable up to \$41,110;
5. Benefits from U.S. Railroad Retirement Board	May be taxable	Schedule P may be required Exempt; Schedule P may be required
6. Social Security Benefits	May be taxable	Exempt
7. Capital Gains on Sale of Kentucky Turnpike Bonds	Taxable	Exempt
8. Other States' Municipal Bond Interest Income	Exempt	Taxable
9. Kentucky Local Government Lease Interest Payments	Taxable	Exempt
 Long-Term Care Insurance Premiums Paid With After-Tax Dollars 	Limited deduction as self-employed health insurance	100% adjustment to gross income
11. Medical and Dental Insurance Premiums Paid With	Limited deduction as self-employed	100% adjustment to gross
After-Tax Dollars	health insurance	income
12. Capital Gains on PropertyTaken by Eminent Domain	Taxable	Exempt
 Election Workers—Income for Training or Working at Election Booths 	Taxable	Exempt
14. Artistic Contributions	Noncash contribution allowed as itemized deduction	Appraised value allowed as itemized deduction or adjustment to income
15. State Income Taxes	Deductible	Nondeductible
16. Leasehold Interest—Charitable Contribution	May be deductible	Deductible; Schedule HH required
17. Kentucky Unemployment Tax Credit	No credit allowed	\$100 per certified employee; Schedule UTC required
18. Work Opportunity Credit (federal Form 5884)	Tax credit allowed; wage expense reduced by amount of credit	No credit allowed; entire wage expense is deductible
19. Welfare to Work Credit (federal Form 8861)	Tax credit allowed; wage expense reduced by amount of credit	No credit allowed; wage expense reduced by amount of federa credit
20. Child and Dependent Care Credit	Tax credit based on expenses	20% of federal credit
21. Family SizeTax Credit	No credit allowed	Decreasing tax credit allowed
22. Education Tuition Tax Credit	Tax credit based on expenses	Credit allowed Form 8863-K required
23. Taxpayer Who May be Claimed as Dependent on Another's Return (i.e., full-time student)	May not claim self	May claim self
24. Child's Income Reported by Parent 25. National Tobacco Settlement TLAP Income	Permitted; taxed at parent's rate Taxable	Not permitted Exempt
Quota Buyout (including imputed interest)		
26. Bonus Depreciation/Additional Section 179 Expense	Deductible	Nondeductible
27. Mortgage Debt Forgiveness	Exempt	Taxable
28. Domestic Production Activities Deduction	Deductible	Deductible; may be limited
29. Active Duty Military Pay	Taxable	Exempt

INSTRUCTIONS 2011 FORM 740

Do You Have to File a Kentucky Return?

If you were a Kentucky resident for the entire year, your filing requirement depends upon your family size, modified gross income, Kentucky adjusted gross income and income from self-employment. You must file if your modified gross income exceeds the amount in Chart A and your Kentucky adjusted gross income exceeds the amount in Chart B.

Complete your federal tax return first. If you are not required to file a federal tax return, see instructions for Line 5.

MODIFIED GROSS INCOME AND FAMILY SIZE (Use With Chart A)

Family Size—Consists of yourself, your spouse if married and living in the same household and qualifying children. For the purposes of computing the Family Size Tax Credit, the maximum family size is four.

Qualifying Dependent Child—Means a qualifying child as defined in Internal Revenue Code Section 152(c), and includes a child who lives in the household but cannot be claimed as a dependent if the provisions of Internal Revenue Code Section 152(e)(2) and 152(e)(4) apply. In general, to be a taxpayer's qualifying child, a person must satisfy four tests:

- **Relationship**—The taxpayer's child or stepchild (whether by blood or adoption), foster child, sibling or stepsibling, or a descendant of one of these.
- **Residence**—Has the same principal residence as the taxpayer for more than half the tax year. A qualifying child is determined without regard to the exception for children of divorced or separated parents. Other federal exceptions apply.
- Age—Must be under the age of 19 at the end of the tax year, or under the age of 24 if a full-time student for at least five months of the year, or be permanently and totally disabled at any time during the year.
- **Support**—Did not provide more than one-half of his/her own support for the year.

Modified Gross Income—Modified gross income is the greater of federal adjusted gross income adjusted to include interest income derived from municipal bonds (non-Kentucky) and lump-sum pension distributions not included in federal adjusted gross income; *or* Kentucky adjusted gross income adjusted to include lump-sum pension distributions not included in federal adjusted gross income.

	Char	t A	
If Your Family Size is:		Your <i>Modified Gross</i> Income is greater than:	
Two Three	and and	\$10,890 \$14,710 \$18,530 \$22,350	

KENTUCKY ADJUSTED GROSS INCOME (Use Chart B if Modified Gross Income is Greater Than the Amounts in Chart A)

Kentucky Adjusted Gross Income—Consists of your federal adjusted gross income plus any additions and subtractions from Schedule M, Modifications to Federal Adjusted Gross Income.

Chart B					
Your Kentucky Adjusted Gross Income If Your Filing Status is: is greater than:					
and \$ 3,280					
and \$ 5,280					
and \$ 6,550					
and \$ 4,280					
and \$ 5,950					
and \$ 7,050					

TAXPAYERS WITH SELF-EMPLOYMENT INCOME—Must file a Kentucky individual income tax return regardless of the amount of Kentucky adjusted gross income used in the Chart B if you have gross receipts from self-employment in excess of modified gross income for your family size in Chart A.

> **TIP:** Even though the filing requirements are not met, an income tax return must be filed to claim a refund of the Kentucky taxes withheld.

FILING REQUIREMENTS (Continued)

Part-time or part-year workers may have income taxes withheld from their paychecks even though the filing requirements are not met. An income tax return must be filed to claim a refund of the Kentucky taxes withheld.

A child meeting the filing requirements must file a return even though being claimed as a dependent by the parent. Kentucky income tax law contains no special provisions for taxing the income of a minor child at the parent's tax rates nor the reporting of income of a child on the parent's return.

Generally, all income of Kentucky residents, regardless of where it was earned, is subject to Kentucky income tax.

Nonresidents and part-year residents must report income on Form 740-NP.

Military Personnel—MILITARY PAY EXCLUSION—Effective for taxable years beginning on or after January 1, 2010, all military pay received by active duty members of the Armed Forces of the United States, members of reserve components of the Armed Forces of the United States, and members of the National Guard will be exempt from Kentucky income tax. KRS 141.010(10)(u)

Soldiers will claim the exemption by excluding military pay when filing a Kentucky individual income tax return starting with the 2010 return. Provided the military member has no income other than military pay, he or she would not be required to file a Kentucky income tax return. The military pay exemption applies to all Kentucky military members regardless of where the member is stationed. Kentucky income tax should no longer be withheld from checks received for military pay, beginning January 1, 2010. If Kentucky income tax is incorrectly withheld from a soldier's military pay, the Department of Revenue will refund the tax withheld.

Kentucky residents who are in the military are often granted extensions for military service when serving outside the United States. Any extension granted for federal income tax purposes will be honored for Kentucky income tax purposes.

For Fiscal Year Filers Only—Most people pay taxes for a calendar year. However, if you file for a taxable year other than a calendar year or for part of a year, enter the beginning and ending dates of that year on the line at the top of the form.

When and Where to File

The income tax return for calendar year 2011 must be postmarked or submitted electronically no later than April 17, 2012, to avoid penalties and interest. Mail to:



Refund/Other Returns

Kentucky Department of Revenue Frankfort, KY 40618-0006

Pay Returns

Kentucky Department of Revenue Frankfort, KY 40619-0008 Taxpayers who expect refunds should file as early as possible to receive refunds promptly. If you have your tax return prepared by another person, you may wish to mail the return yourself in order to ensure prompt filing.

Political Party Fund Designation

You may designate \$2 of your taxes to either the Democratic or Republican party if you have a tax liability of at least \$2 (\$4 for married persons filing joint returns). Fifty cents will be paid to the corresponding political organization in your county of residence and the remainder will be paid to the respective state political party. *This designation will not increase your tax or decrease your refund*. You may make this designation by checking the applicable box. A husband and wife may each make a designation. Persons making no designation should check the "No Designation" box.



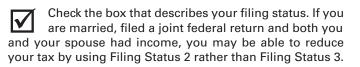
Reporting Periods and Accounting Procedures

Kentucky law requires taxpayers to report income on the same calendar or fiscal year and to use the same methods of accounting as required for federal income tax purposes. Any federally approved change in accounting period or methods must be reported to the Kentucky Department of Revenue. Attach a copy of the federal approval.

Changes to federal income tax law made after the Internal Revenue Code reference date contained in KRS 141.010(3) shall not apply for purposes of Chapter 141 unless adopted by the General Assembly.

Filing Status

Legal liabilities are affected by the choice of filing status. Married persons who file joint or combined returns are jointly and severally liable for all income taxes due for the period covered by the return. That is, each spouse may be held legally responsible for payment of taxes on income earned by the other. If spouses want to credit the refund of one against the liability of the other or combine their tax liabilities or refunds, they must file a combined return. If spouses want to keep their tax liabilities and/or refunds separate, each must file a separate tax form.



Filing Status 1, Single—Use this filing status if you are unmarried, divorced, widowed, legally separated by court decree, or if you filed as "Head of Household" or "Qualifying Widow(er)" on your federal return. Filing Status 2, Married Filing Separately on This Combined Return—Use this filing status to report your incomes individually but on only one tax form. You do this by filling in both Columns A and B. You may file separately on this combined return regardless of whether you filed jointly or separately for federal purposes if both you and your spouse had income. This filing status usually results in a lower tax than Filing Status 3.

Each spouse must claim his or her own income and deductions. The total of Line 5, Columns A and B, must equal your and your spouse's federal adjusted gross income.

Filing Status 3, Married Filing Joint Return—Use this filing status if you and your spouse choose to file a joint return even if one spouse had no income. Jointly means that you and your spouse add your incomes together and report in Column B. If both you and your spouse have income, it may be to your benefit to use Filing Status 2.

Filing Status 4, Married Filing Separate Returns – If using this filing status, you and your spouse must file two separate tax forms. The husband's income is reported on one tax form, the wife's on the other. When filing separate returns, the name and Social Security number of each spouse must be entered on both returns. Enter the spouse's Social Security number in the block provided, and enter the name on Line 4.

Adjusted Gross Income

LINE 5, Federal Adjusted Gross Income

Enter the total amount of your federal adjusted gross income from your federal income tax return in Column B if Filing Status 1, 3 or 4 is used. Use Column A only when entering your spouse's income on a combined return (Filing Status 2). When using Filing Status 2, Columns A and B, Line 5, must equal your federal adjusted gross income. (Do not confuse federal adjusted gross income with federal taxable income shown on the federal return.)

Where husband and wife have filed a joint return for federal income tax purposes and have not elected to file a joint Kentucky income tax return, each spouse must claim his or her own income and deductions.

If you are not required to file a federal income tax return, enter on Line 5 the total of wages, salaries, tips, fees, commissions, bonuses, other payments for personal services, taxable scholarships and fellowships, taxable interest and dividends, trade or business income, unemployment compensation and all other income from sources within and without Kentucky including amounts not reported on attached wage and tax statements. If you have income not supported by a wage and tax statement, attach a supporting schedule showing the source and amount.

Determining Kentucky Adjusted Gross Income—Kentucky law requires that the individual income tax return begin with federal adjusted gross income and be adjusted for any differences to arrive at Kentucky adjusted gross income. Schedule M is designed to make "additions to" federal adjusted gross income and provides for "subtractions from" federal adjusted gross income. For a list of differences, see the Federal/Kentucky Individual IncomeTax Differences chart and the line-by-line instructions.

LINE 6—Additions to Federal Adjusted Gross Income—Enter amount from Schedule M, Part I, Line 8.

LINE 8—Subtractions from Federal Adjusted Gross Income—Enter amount from Schedule M, Part II, Line 20.

LINE 9—Kentucky Adjusted Gross Income—Subtract Line 8 from Line 7. This is your Kentucky Adjusted Gross Income.

Taxable Income

LINE 10, Deductions—Itemizers, complete Schedule A and enter allowable deductions on Line 10. *If one spouse itemizes deductions, the other must itemize.* See specific instructions for Schedule A.

Nonitemizers, enter the standard deduction of \$2,240. If married filing separately on a combined return, enter \$2,240 in both Columns A and B. If filing a joint return, only one \$2,240 standard deduction is allowed.

LINE 11—Subtract Line 10 from Line 9. This is your **Taxable Income**.

Tax

LINE 12-Determining Your Tax

Tax Table or Computation—An optional tax table is located elsewhere in this publication for your convenience. You may use this table whether or not you itemize. Married taxpayers filing separately on a combined return may use the tax table or the tax rate schedule, or one spouse may use the tax table and the other the tax rate schedule. If you choose not to use the tax table, compute your tax using the tax rate schedule below.

Tax Rate Schedule

If taxable amount is:	Tax is:
\$3,000 or less	2% of taxable amount
over \$3,000 but not over \$4,000	\$60 plus 3% of amount over \$3,000
over \$4,000 but not over \$5,000	\$90 plus 4% of amount over \$4,000
over \$5,000 but not over \$8,000	\$130 plus 5% of amount over \$5,000
over \$8,000 but not over \$75,000	\$280 plus 5.8% of amount over \$8,000
over \$75,000	\$4,166 plus 6% of amount over \$75,000

Farm Income Averaging, Schedule J-If you elect farm income averaging on your federal return, you may also use this method for Kentucky. The

amount of income you may average is limited



to the amount elected for federal purposes. Enter tax from Schedule J, Line 22, on Form 740, Line 12, and check the box for "Schedule J." Attach completed Schedule J. LINE 13, Lump-sum Distribution – Special 10–Year Averaging –

Kentucky allows a special 10-year averaging method for determining tax on lump-sum distributions received from certain retirement plans that qualify for federal 10-year averaging. If this special method is used for federal purposes, Form 4972-K, KentuckyTax on Lump-Sum Distributions, and Schedule P, Pension Income Exclusion, must be filed with Form 740. Enter tax from Form 4972-K and check the box.

Recycling Composting Recapture—Enter amount from Schedule RC-R and check the box.

If both Form 4972-K and Schedule RC-R are used, add the amounts together and enter the total on Line 13.

LINE 15—Enter amounts from page 2, Section A. See instructions for Section A.

LINE 17—Enter amounts from page 3, Section B. See instructions for Section B.

LINE 19, Total Tax Liability—Married taxpayers filing a combined return must add the amounts on Line 18, Columns A and B, and enter the sum on Line 19. Other taxpayers should enter the amount from Line 18, Column B, on Line 19.

LINE 20 and LINE 21, Family Size Tax Credit – The Family Size Tax Credit is based on modified gross income (MGI) and the size of the family. If your total MGI is \$29,726 or less, you may qualify for Kentucky Family Size Tax Credit.

STEP ONE—Determine your family size. Check the box on Line 20 to the right of the number that represents your family size.

Family Size—Consists of yourself, your spouse if married and living in the same household and qualifying children.

Family Size 1 is an individual either single, or married living apart from his or her spouse for the entire year. You may qualify for the Family Size Tax Credit even if you are claimed as a dependent on your parent's tax return.

Family Size 2 is an individual with one qualifying child or a married couple.

Family Size 3 is an individual with two qualifying children or a married couple with one qualifying child.

Family Size 4 is an individual with three or more qualifying children or a married couple with two or more qualifying children.

Qualifying Dependent Child—Means a qualifying child as defined in Internal Revenue Code Section 152(c), and includes a child who lives in the household but cannot be claimed as a dependent if the provisions of Internal Revenue Code Section 152(e)(2) and 152(e)(4) apply. In general, to be a taxpayer's qualifying child, a person must satisfy four tests:

Relationship—Must be the taxpayer's child or stepchild (whether by blood or adoption), foster child, sibling or stepsibling, or a descendant of one of these.

Residence—Has the same principal residence as the taxpayer for more than half the tax year. A qualifying child is determined without regard to the exception for children of divorced or separated parents.

Age—Must be under the age of 19 at the end of the tax year, or under the age of 24 if a full-time student for at least five months of the year, or be permanently and totally disabled at any time during the year.

Support – Did not provide more than one-half of his/her own support for the year.

STEP Two—Determine modified gross income.

FORM 740 WORKSHEET FOR COMPUTATION OF MODIFIED GROSS INCOME FOR FAMILY SIZE TAX CREDIT

(a)	Enter your federal adjusted gross income from Line 5. If zero or less, enter zero	(a)	
(b)	If married filing separately on a combined return or married filing separate returns and living		
	in the same household, enter your spouse's federal adjusted gross income. If zero or less, enter zero	(b)	
(c)	Enter tax-exempt interest from municipal bonds (non-Kentucky)	(c)	
(d)	Enter amount of lump-sum distributions not included in federal adjusted gross income (federal Form 4972) (c	(d)	
(e)	Enter total of Lines (a), (b), (c) and (d)	(e)	
(f)	Enter your Kentucky adjusted gross income from Line 9. If zero or less, enter zero	(f)	
(g)	If married filing separately on a combined return or married filing separate returns and living in the same		
	household, enter your spouse's Kentucky adjusted gross income from Line 9. If zero or less, enter zero	(g)	
(h)	Enter amount of lump-sum distributions not included in adjusted gross income (Kentucky Form 4972-K) (h	(h)	
(i)	Enter total of Lines (f), (g) and (h) ((i)	
(j)	Enter the greater of Line (e) or (i). This is your Modified Gross Income.		
	Use this amount to determine if you qualify for the Family Size Tax Credit	(i)	

STEP THREE—Use the Family Size Table to look up the percentage of credit and enter in the space provided on Line 21.

Family Size		One		Two	Three		Four	or More	Credit	
If MGI	is over	is not over	is over	is not over	is over is not over		is over	is not over	Percentage is	
	\$	\$ 10,890	\$	\$14,710	\$	\$18,530	\$	\$22,350	100	
	10,890	11,326	14,710	15,298	18,530	19,271	22,350	23,244	90	
	11,326	11,761	15,298	15,887	19,271	20,012	23,244	24,138	80	
	11,761	12,197	15,887	16,475	20,012	20,754	24,138	25,032	70	
—	12,197	12,632	16,475	17,064	20,754	21,495	25,032	25,926	60	
	12,632	13,068	17,064	17,652	21,495	22,236	25,926	26,820	50	
0	13,068	13,504	17,652	18,240	22,236	22,977	26,820	27,714	40	
\mathbf{N}	13,504	13,830	18,240	18,682	22,977	23,533	27,714	28,385	30	
	13,830	14,157	18,682	19,123	23,533	24,089	28,385	29,055	20	
	14,157	14,484	19,123	19,564	24,089	24,645	29,055	29,726	10	
	14,484		19,564		24,645		29,726		0	

STEP FOUR—Multiply tax from Line 19 by the percentage and enter on Line 21. This is your Family Size Tax Credit.

LINE 23, Education Tuition Tax Credit—Complete Form 8863–K to claim this credit. See form and instructions.

LINE 25, Child and Dependent Care Credit—Enter in the space provided the amount of credit calculated on federal Form 2441, Line 9, for child and dependent care expenses. Multiply this amount by 20 percent (.20), and enter result on Line 25.

If you do not meet the filing requirements to file a federal income tax return but would have been entitled to the federal child and dependent care credit, you may claim the child and dependent care credit for Kentucky purposes. Complete and attach federal Form 2441, state on the form "did not meet federal filing requirements" and follow instructions for Line 25.

LINE 27, Kentucky Use Tax

Important Reminder from the Department of Revenue About Out-of-State Purchases:

If you made <u>untaxed</u> purchases from out-of-state retailers, the use tax line on your return should contain a number.

Like every other state that has a sales tax, Kentucky has a use tax that requires that out-of-state purchases of tangible personal property or digital property for use in Kentucky be taxed at the same amount as if they had taken place in Kentucky and subjected to Kentucky's sales tax. This ensures equality of treatment between in-state and out-of-state transactions. Although the use tax has been in the tax code since 1960, it is now more relevant than ever because of the increasing percentage of online sales. Pursuant to KRS 139.330, a 6 percent use tax is due if you make out-of-state purchases for storage, use or other consumption in Kentucky and did not pay at least 6 percent state sales tax to the seller at the time of purchase. For example, if you order from catalogs, make purchases through the Internet, or shop outside Kentucky for items such as clothing, shoes, jewelry, cleaning supplies, furniture, computer equipment, pre-written computer software, office supplies, books, souvenirs, exercise equipment or subscribe to magazines, you may owe use tax to Kentucky. It is important to remember that use tax applies *only* to items purchased from a retailer outside Kentucky, including another country, which would have been taxed if purchased in Kentucky.

For your convenience, a Use Tax Calculation Worksheet and Optional Use Tax Table are provided below. The Optional Use Tax Table is designed for those purchases of less than \$1,000. If you made <u>untaxed</u> out-of-state purchases in amounts under \$1,000, but do not have records readily available that show the amount of those purchases, you may use the Optional Use Tax Table below to estimate the compensating use tax based on your Kentucky Adjusted Gross Income (KYAGI). All <u>untaxed</u> purchases in the amount of \$1,000 or greater must be accounted for on an actual basis using the Use Tax Calculation Worksheet. Failure to timely report may result in assessment of penalty and interest in addition to the tax amount due.

Optional Use Tax Table	Use Tax Calculation Worksheet				
KY AGI* Tax \$0 - \$10,000 \$4 \$10,001 - \$20,000 \$12 \$20,001 - \$30,000 \$20	Call 502-564-5170 for assistance.				
\$30,001 - \$40,000\$28 \$40,001 - \$50,000\$36 \$50,001 - \$75,000\$50 \$75,001 - \$100,000\$70	 Purchases of \$0 to \$1,000 x 6 percent (.06) OR Use Tax Table Amount 	\$			
Above \$100,000 Multiply AGI by 0.08% (0.0008)	 Purchases of \$1,000 or more x 6 percent (.06) 	\$			
* AGI from Line 9 on KY Form 740 or KY Form 740-NP or Line 1 on KY Form 740-EZ.	3. Total UseTax Due (add lines 1 and 2)	\$			
	Report this amount on Form 740 or 74	40-NP, Line 27; or 740-EZ,			

Credit Against the Kentucky Use Tax Due

You may reduce or eliminate the amount of Kentucky use tax due by the amount of state sales tax paid to the out-of-state seller on the same transaction. The reduction may not exceed the amount of Kentucky use tax due on the purchase. For example, if Georgia state sales tax of 4 percent is paid, only the additional 2 percent is due to Kentucky, or if Illinois state sales tax of 6.25 percent is paid, no additional Kentucky use tax is due. Sales tax paid to a city, county or another country cannot be used as a credit against Kentucky use tax due.

Need more information about use tax?

Visit our Web site at: www.revenue.ky.gov

Call or write: Kentucky Department of Revenue Attention: UseTax P.O. Box 181, Station 53 Frankfort, KY 40602-0181



Monday—Friday 8 a.m.—5:00 p.m., ET (502) 564-5170 LINE 30(a), Tax Withheld—Enter the amount of 2011 Kentucky income tax withheld by your employer(s). This amount is shown on wage and tax statements, including Forms 1099 and W-2G, which you must attach to Form 740 in the designated area.

You will not be given credit for Kentucky income tax withheld unless you attach the wage and tax statements or other supporting documents reflecting Kentucky withholding.

Employers are required to give these statements to employees no later than January 31, 2012. If by March 1 you are unable to obtain a wage and tax statement from an employer, contact the Department of Revenue for instructions.

You may not claim credit for tax **withheld** by another state. Within certain limitations, Kentucky residents may claim a credit for nonrefundable individual income tax **paid** to other states. See Section A, Line 5.

Local government occupational, license or income tax must not be included on Line 30(a).

LINE 30(b), Estimated Tax Paid—Enter Kentucky estimated tax payments made for 2011 and amounts credited from the 2010 return.

Also, include on Line 30(b) payments prepaid with extension requests. Identify as "prepaid with extension."

LINE 30(c), Refundable Certified Rehabilitation Credit— Enter 2011 approved refundable certified rehabilitation credit per KRS 141.382(1)(b).

LINE 30(d), Film Industry Tax Credit—Enter 2011 approved refundable film industy tax credit per KRS 141.383. Attach Schedule K-1, if applicable.

LINE 31-Total of amounts on Lines 30(a) through 30(d).

Compare the amounts on Lines 29 and 31. If Line 31 is larger than Line 29, subtract Line 29 from Line 31. Enter the difference on Line 32. This is the **AMOUNT OVERPAID**.

If Line 31 is smaller than Line 29, you owe additional tax. Subtract Line 31 from Line 29. Enter on Line 40. For instructions on payment, see Line 43, Amount You Owe.

LINE 32, Amount Overpaid—If you have an overpayment on Line 32 you may have all of this amount refunded to you. You also may contribute all or part of it to the Nature and Wildlife Fund, the Child Victims' Trust Fund, the Veterans' Program Trust Fund, and/or the Breast Cancer Research and EducationTrust Fund and/or credit all or part of it toward your 2012 estimated tax.

Voluntary Refund Contributions

Donations to the following funds are voluntary and amounts donated will reduce your refund. You may contribute all or a portion of your overpayment to one or more of the following funds. Enter the amount you wish to contribute on the appropriate lines.

LINE 33, Nature and Wildlife Fund—Contributions to this fund are used to purchase and protect Kentucky's finest natural areas as state nature preserves and for nongame species protection. The Kentucky Department of Fish and Wildlife Resources and the Kentucky State Nature



Preserves Commission work together to protect Kentucky's rare plants and animals; acquire the most precious and threatened forests, wetlands and prairies; and manage Kentucky's diverse wildlife. Your tax deductible contributions play a critical role in protecting and managing

the best examples of Kentucky's natural environment for the future. Contributions may also be made directly to the Nature and Wildlife Fund, c/o the Kentucky State Nature Preserves Commission, 801 Schenkel Lane, Frankfort, KY 40601, or c/o the Kentucky Department of Fish and Wildlife Resources, #1 Sportsman's Lane, Frankfort, KY 40601.

LINE 34, Child Victims' Trust Fund—Contributions to this fund finance local programs designed to prevent the sexual abuse and exploitation of children. This fund is administered through the Attorney General's Office and relies solely on

the tax deductible contributions made by interested citizens. *Contributions may also be made directly to the Child Victims' Trust Fund, c/o Kentucky Attorney General, Capitol Building, Frankfort, KY 40601.*



LINE 35, Veterans' Program Trust Fund—Contributions to this fund are administered by a Board of Directors, who are all veterans. The Trust Fund is used to provide services to veterans that are not already resourced by state law or federal appropriation. In an effort to recognize the service and sacrifice of Kentucky's deserving veterans, the fund supports programs such as state veterans nursing homes, state



veterans cemeteries, homeless veterans transition facilities, and transportation for disabled veterans. *Contributions may also be made directly to the Kentucky Veterans' Program Trust Fund, 1111B Louisville Road, Frankfort, KY 40601.*

LINE 36, Breast Cancer Research and Education Trust Fund Contribution—Contributions will be used to fund breast cancer research, education, awareness, treatment and screening. Additional information may be obtained from the Division of Women's Health, (502) 564-3236 or at *http://*

chfs.ky.gov/dph/info/dwh/. Contributions may also be made directly to the state Department for Public Health, Division of Administration and Financial Management, 275 East Main Street, HS1GWA, Frankfort, KY 40621, (502) 564-6663.



LINE 38, Estimated Tax—You may credit all or part of the overpayment toward your estimated tax liability for 2012. Enter the amount you want credited on Line 38.

LINE 39—Subtract amounts entered on Lines 37 and/or 38 from Line 32. Enter the difference, if any, on Line 39. This amount will be refunded to you. If the total of Lines 37 and 38 equals the amount on Line 32, enter a zero on Line 39.

Note: If the amount of Kentucky tax you overpaid is excessive, obtain a copy of Form K-4A from your employer. If you are entitled to additional allowances, file a new Form K-4 with your employer to reduce the amount of Kentucky tax withheld.

 $\ensuremath{\text{LINE}}$ 40—This is your additional tax due before penalties and interest.

Penalties and Interest

LINE 41(a), Underpayment of EstimatedTax and/or Interest— If the amount owed is more than \$500 and more than 30 percent of the income tax liability on Line 26, you may be subject to a penalty of 10 percent of the underpayment of estimated tax.

The amount of the penalty may be calculated on Form 2210–K. Form 2210–K may also be used by qualifying farmers and others to claim exemption to the penalty. If paying the penalty or claiming an exemption, complete Form 2210–K, attach it to your return and check the box beside Line 41(a). Enter the amount of the penalty on Line 41(a). The minimum penalty is \$25.

Failure to make four equal installment payments timely may result in interest due. See Form 2210-K and instructions.

If your return is filed after April 17, 2012, or any tax due on the return is paid after April 17, 2012, you may be subject to additional penalties and interest.

LINE 41(b), Interest—Interest will be assessed at the "tax interest rate" from the original due date of the return until the date of payment.

LINE 41(c), Late Payment Penalty – If the amount of tax due as shown on Line 40 is not paid by the original due date of the return, a penalty of 2 percent of the tax computed due may be assessed for each 30 days or fraction thereof that the tax is past due, not to exceed 20 percent. The minimum penalty is \$10. However, if the amount timely paid is 75 percent of the tax determined due by the Department of Revenue, no late payment penalty will be assessed.

LINE 41(d), Late Filing Penalty—If a return is not filed by the due date or the extended due date, a penalty of 2 percent of the total tax due for each 30 days or fraction thereof that a return is not filed may be assessed, not to exceed 20 percent. The minimum penalty is \$10.

Note: Penalties but not interest may be reduced or waived if reasonable cause for reduction or waiver can be shown.

LINE 43, Amount You Owe-When filing the return, you must pay any tax due shown on Line 43. Attach check payable to Kentucky State Treasurer to your return. To

help identify your payment properly, write "KY Income Tax—2011" and your Social Security number on the face of the check. Attach check at the left side of Form 740. Place the check on TOP of any wage and tax statements.

Pay by Credit Card or ACH Debit—Pay your 2011 Kentucky individual income tax by MasterCard, VISA, Discover credit card or by ACH Debit through April 17, 2012. Access the Department of Revenue's secure Web site (www.revenue. ky.gov) to make electronic payments over the Internet. Click on the KY E-Tax logo and select E-Payments—Credit Cards and ACH Debits link. If you do not have access to the Internet, you may call the Department of Revenue at (502) 564–4581 for assistance with payments.

To make a credit card payment, the following information is needed: credit card type, credit card number, expiration date, and the cardholder's address as it appears on the credit card billing statement. To make an ACH Debit payment, the following information is needed: bank name, bank account number, and bank routing number.

Note: If you cannot pay your tax in full, file your return and pay as much as possible by April 17. Contact the Department of Revenue for additional payment information.

SECTION A-BUSINESS INCENTIVE AND OTHER TAX CREDITS

Line 1, Nonrefundable Limited Liability EntityTax Credit (KRS 141.0401(2))

An individual that is a partner, member or shareholder of a limited liability pass-through entity is allowed a limited liability entity tax (LLET) credit against the income tax imposed by KRS 141.020 equal to the individual's proportionate share of LLET computed on the gross receipts or gross profits of the limited liability pass-through entity as provided by KRS 141.0401(2), after the LLET is reduced by the minimum tax of \$175 and by other tax credits which the limited liability pass-through entity may be allowed. The credit allowed an individual that is a partner, member, or shareholder of a limited liability pass-through entity against income tax shall be applied only to income tax assessed on the individual's proportionate share of distributive income from the limited liability pass-through entity as provided by KRS 141.0401(3) (b). Any remaining LLET credit shall be disallowed and shall not be carried forward to the next year.

Nonrefundable Kentucky limited liability entity tax credit (KRS 141.0401(2))—The credit amount is shown on Kentucky Schedule(s) K–1 from pass-through entities (PTEs) or Form(s) 725 for single member limited liability companies. **Copies of Kentucky Schedule(s) K-1 or Form(s) 725 must be attached to your return.**

Kentucky Limited Liability Entity Tax Credit Worksheet

Complete a separate worksheet for each LLE. Retain for your records.

Nar	ne	
Ado	dress	
FEI	N	
Per	centage of Ownership	%
1.	Enter Kentucky taxable income from Form 740, Line 11	
2.	Enter LLE income as shown on Kentucky Schedule K-1	
3.	or Form 725 Subtract Line 2 from Line 1 and	
4.	enter total here Enter Kentucky tax on income	
5.	amount on Line 1 Enter Kentucky tax on income amount on Line 3	
6.	Subtract Line 5 from Line 4. If Line 5 is larger than Line 4, enter zero. This is your tax savings if income is ignored	
7.	Enter nonrefundable limited liability entity tax credit (from Kentucky	
8.	Schedule K-1 or Form 725) Enter the lesser of Line 6 or Line 7. This is your credit. Enter here and on Form 740, Section A, Line 1	

Line 2, Kentucky Small Business Investment Credit—For taxable years beginning after December 31, 2010, a small business may be eligible for a nonrefundable credit of up to one hundred percent (100%) of the Kentucky income tax imposed under KRS 141.020 or 141.040, and the limited liability entity tax imposed under KRS 141.0401.

The small business development credit program authorized by KRS 154.60-020 and KRS 141.384 was amended to allow the credit to apply to taxable years beginning after Dec. 31, 2010. The definition of base year for purposes of the credit computation was changed to the first full year of operation that begins on or after Jan.1, 2009 and before Jan. 1, 2010.

Small businesses are eligible to apply for credits and receive final approval for these credits one (1) year after the small business:

- Creates and fills one (1) or more eligible positions over the base employment, and that position or positions are created and filled for twelve (12) months; and
- Invests five thousand dollars (\$5,000) or more in qualifying equipment or technology.

The small business shall submit all information necessary to the Kentucky Economic Development Finance Authority to determine credit eligibility for each year and the amount of credit for which the small business is approved.

A small business that is a pass-through entity not subject to the tax imposed by KRS 141.040 and that has tax credits approved under Subchapter 60 of KRS Chapter 154 shall apply the credits against the limited liability entity tax imposed by KRS 141.0401, and shall also distribute the amount of the approved tax credits to each partner, member, or shareholder based on the partner's, member's, or shareholder's distributive share of income as determined for the year during which the tax credits are approved.

The maximum amount of credits that may be committed in each fiscal year by the Kentucky Economic Development Finance Authority shall be capped at three million dollars (\$3,000,000).

The maximum amount of credit for each small business for each year shall not exceed twenty-five thousand dollars (\$25,000). The credit shall be claimed on the tax return for the year during which the credit was approved. As per KRS 141.0205, individuals entitled to this credit will claim the credit on Line 2, Section A – Business Incentive and Other Tax Credits.

Unused credits may be carried forward for up to five (5) years.

Line 3, Skills Training Investment Tax Credit—Enter the amount of credit certified by the Bluegrass State Skills Corporation. A copy of the Kentucky Schedule K-1 for the year the credit was approved must be attached to the return in the first year the credit is claimed. The excess credit over the income tax liability in the year approved may be carried forward for three successive taxable years. For information regarding the application and approval process for this credit, contact the Cabinet for Economic Development, Bluegrass State Skills Corporation at (502) 564-2021. Line 4, Nonrefundable Certified Rehabilitation Credit – This credit is available to owner-occupied residential and commercial preservation projects for structures that are listed in the National Register of Historic Places, or in a National Register historic district, up to \$3 million annually. The credit is 30 percent of certified rehabilitation expenses for owner-occupied residential properties, not to exceed \$60,000 per project, and 20 percent for commercial and income-producing properties. To qualify, an owner must spend at least \$20,000 on rehabilitation.

Individuals or businesses can apply the credit against their state income tax liability, carry the credit forward up to seven years or transfer it to a banking institution to leverage financing. For applications submitted on or after **April 30**, **2010**, the credit shall be refundable if the taxpayer makes an election under KRS 171.397(2)(b). For more information regarding this credit, visit the Kentucky Heritage Council's Web site at **www.heritage.ky.gov**, or call (502) 564–7005.

Line 5, Credit for Tax Paid to Another State—Kentucky residents are required to report all income received including income from sources outside Kentucky. Within certain limitations, a credit for income tax paid to another state may be claimed. The credit is **limited** to the amount of Kentucky tax savings had the income reported to the other state been omitted, or the amount of tax paid to the other state, whichever is less.

You may not claim credit for tax withheld by another state. You must file a return with the other state and pay tax on income also taxed by Kentucky in order to claim the credit. A copy of the other state's return including a schedule of income sources must be attached to verify this credit. If you owe tax in more than one state, the credit for each state must be computed separately.

Reciprocal States—Kentucky has reciprocal agreements with specific states. These agreements provide for taxpayers to be taxed by their state of residence, and not the state where income is earned. Persons who live in Kentucky for more than 183 days during the tax year are considered residents and reciprocity does not apply. The states and types of exemptions are as follows:

Illinois, West Virginia-wages and salaries

- Indiana-wages, salaries and commissions
- Michigan, Wisconsin—income from personal services (including salaries and wages)
- **Ohio**—wages and salaries. **Note:** Wages which an S corporation pays to a shareholder–employee if the shareholder–employee is a "twenty (20) percent or greater" direct or indirect equity investor in the S corporation shall not be exempt under the reciprocity agreement.

Virginia-commuting daily, salaries and wages

Kentucky does not allow a credit for tax paid to a reciprocal state on the above income. If tax was withheld by a reciprocal state, you must file directly with the other state for a refund of those taxes.

Credit for Taxes Paid to Other State Worksheet

Kentucky residents/part-year residents only. Complete a separate worksheet for each state. See instructions for Form 740, Section A, Line 5.

TIP—Credit for taxes paid to another state may be reduced or eliminated if gambling losses are claimed on Schedule A.

Nar	ne of other state	
1.	List Kentucky taxable income from	
	Form 740, Line 11	
2.	List any gambling losses from	
	Schedule A, Line 29	
3.	Add Lines 1 and 2 and enter	
4.	total here	
4.	List income reported to other state included on Kentucky return	
5.		
5.	enter total here	
6.		
	gambling losses allowed on Kentucky	
	return if income from other state is	
_	ignored	
7.		
6	enter total here	
8.	Enter Kentucky tax on income	
0	amount on Line 7	
э.	Enter Kentucky tax on income amount on Line 1	
10.		
	the tax savings on return if other	
	state's income is ignored	
11.	Enter tax paid to other state on	
	income claimed on Kentucky return	
12.	Enter the lesser of Line 10 or Line 11.	
	This is your credit for tax paid to	
	other state. Carry this total to	
	Form 740, Section A, Line 5	

Line 6, Employer's Unemployment Tax Credit—If you hired unemployed Kentucky residents to work for you during the last six months of 2010 or during 2011, you may be eligible to claim the unemployment tax credit. In order to claim a credit, each person hired must meet specific criteria. For each qualified person, you may claim a tax credit of \$100. The period of unemployment must be certified by the Office of Employment and Training, Education Cabinet, 275 East Main Street, 2-WA, Frankfort, KY 40621-0001, and you must maintain a copy of the certification in your files. A copy of Schedule UTC must be attached to your return.

Line 7, Recycling and/or Composting Tax Credit—Individuals who purchase recycling or composting equipment to be used exclusively in Kentucky for recycling or composting postconsumer waste materials, are entitled to a credit against the tax equal to 50 percent of the installed cost of the equipment pursuant to KRS 141.390. Application for this credit must be made on Schedule RC, which may be obtained from the Department of Revenue. A copy of Schedule RC and/or Schedule RC (K-1) reflecting the amount of credit approved by the Department of Revenue must be attached to the return.

Line 8, Kentucky Investment Fund Tax Credit—Limits on Kentucky Investment Fund Act (KIFA) Credits—An investor whose cash contribution to an investment fund has been certified by the Kentucky Economic Development Finance Authority (KEDFA) is entitled to a nonrefundable credit against Kentucky income tax equal to 40 percent of the cash contribution. For investments before July 1, 2002, the amount of credit that may be claimed in any given year is limited to 25 percent of the total amount certified by the Kentucky Economic Development Finance Authority (KEDFA). For investments after June 30, 2002, the credit is claimed on the tax return filed for the tax year following the year in which the credit is granted and is limited in any tax year to 50 percent of the initial aggregate credit apportioned to the investor. Attach a copy of the certification by KEDFA in the first year claimed. Any excess credit may be carried forward. No credit may extend beyond 15 years of the initial certification.

Line 9, Coal Incentive Tax Credit—An electric power company or a company that owns and operates a coal-fired electric generating plant may be entitled to a coal incentive tax credit. Application for this credit is made on Schedule CI, Application for Coal Incentive Tax Credit, and a copy of the credit certificate issued by the Kentucky Department of Revenue must be attached to the return on which the credit is claimed.

Line 10, Qualified Research Facility Tax Credit – A nonrefundable credit is allowed against individual and corporation income taxes equal to 5 percent of the cost of constructing and equipping new facilities or expanding or remodeling existing facilities in Kentucky for qualified research. "Qualified research" is defined to mean qualified research as defined in Section 41 of the IRC. Any unused credit may be carried forward 10 years. Complete and attach Schedule QR, Qualified Research Facility Tax Credit.

Line 11, Employer GED Incentive Tax Credit—KRS Chapter 151B.127 provides a nonrefundable income tax credit for employers who assist employees in completing a learning contract in which the employee agrees to obtain his or her high school equivalency diploma. The employer shall complete the lower portion of the GED-Incentive Program Final Report (Form DAEL-31) and attach a copy to the return to claim this credit. Shareholders and partners should attach a copy of Schedule K-1 showing the amount of credit distributed. For information regarding the program, contact the Education Cabinet, Kentucky Adult Education, Council on Postsecondary Education.

Line 12, Voluntary Environmental Remediation Credit—This line should be completed only if the taxpayers have an agreed order with the Environmental and Public Protection Cabinet under the provisions of KRS 224.01-518 and have been approved for the credit by the Department of Revenue. Maximum credit allowed to be claimed per taxable year is 25 percent of approved credit. For more information regarding credit for voluntary environmental remediation property, contact the Environmental and Public Protection Cabinet at (502) 564-3350. To claim this credit, Schedule VERB must be attached.

Line 13, Biodiesel and Renewable Diesel Credit—Producers and blenders of biodiesel and producers of renewable diesel are entitled to a tax credit against the taxes imposed by KRS 141.020, KRS 141.040 and KRS 141.0401. The taxpayer must file a claim for biodiesel and renewable diesel credit with the Department of Revenue by January 15 each year for biodiesel produced or blended and the renewable diesel produced in the previous calendar year. The department shall issue a credit certification to the taxpayer by April 15. The credit certification must be attached to the tax return claiming this credit.

Line 14, Environmental Stewardship Tax Credit—An approved company may be permitted a credit against the Kentucky

income tax imposed by KRS 141.020, KRS 141.040 or KRS 141.0401 on the income of the approved company generated by or arising out of a project as determined under KRS 154.48-020. An "environmental stewardship product" means any new manufactured product or substantially improved existing manufactured product that has a lesser or reduced adverse effect on human health and the environment or provides for improvement to human health and the environment when compared with existing products or competing products that serve the same purpose. A company must have eligible costs of at least \$5 million and within six months after the activation date, the approved company compensates a minimum of 90 percent of its full-time employees whose jobs were created or retained base hourly wages equal to either: (1) 75 percent of the average hourly wage for the Commonwealth; or (2) 75 percent of the average hourly wage for the county in which the project is to be undertaken. The maximum amount of negotiated inducement that can be claimed by a company for any single tax year may be up to 25 percent of the authorized inducement. The agreement shall expire on the earlier of the date the approved company has received inducements equal to the approved costs of its project, or 10 years from the activation date. For more information, contact the Cabinet for Economic Development, Old Capitol Annex, 300 West Broadway, Frankfort, KY 40601.

KRS 141.430 was amended to provide that for tax years beginning on or after June 4, 2010, the base tax year is reduced by fifty percent (50%). The base tax year is the combined income tax and LLET for the first taxable year after December 31, 2005, that ends immediately prior to the activation date. If the base year is for a taxable year beginning before January 1, 2007, the LLET will not apply.

Caution: An approved company under the Environmental Stewardship Act shall not be entitled to the recycling credit provided under the provisions of KRS 141.390 for equipment used in the production of an environmental stewardship project.

Line 15, Clean Coal Incentive Tax Credit – A nonrefundable, nontransferable credit against taxes imposed by KRS 136.120, KRS 141.020, KRS 141.040 or KRS 141.0401 shall be allowed for a clean coal facility. As provided by KRS 141.428, a clean coal facility means an electric generation facility beginning commercial operation on or after January 1, 2005, at a cost greater than \$150 million that is located in the Commonwealth of Kentucky and is certified by the Environmental and Public Protection Cabinet as reducing emissions of pollutants released during generation of electricity through the use of clean coal equipment and technologies. The amount of the credit shall be two dollars (\$2) per ton of eligible coal purchased that is used to generate electric power at a certified clean coal facility, except that no credit shall be allowed if the eligible coal has been used to generate a credit under KRS 141.0405 for the taxpayer, parent or a subsidiary.

Line 16, Ethanol Tax Credit—An ethanol producer shall be eligible for a nonrefundable tax credit against the taxes imposed by KRS 141.020 or 141.040 and 141.0401 in an amount certified by the department. The credit rate shall be one dollar (\$1) per ethanol gallon produced, unless the total amount of approved credit for all ethanol producers exceeds the annual ethanol tax credit cap. If the total amount of approved credit for all ethanol producers exceeds the annual ethanol tax credit cap, the department shall determine the amount of credit each ethanol producer receives by multiplying the annual ethanol tax credit cap by a fraction, the numerator of which is the amount of approved credit for the ethanol producer and the denominator of which is the total approved credit for all ethanol producers. The credit allowed shall be applied both to the income tax imposed under KRS 141.020 or 141.040 and to the limited liability entity tax imposed under KRS 141.0401, with the ordering of credits as provided in KRS 141.0205. Any remaining ethanol credit shall be disallowed and shall not be carried forward to the next year. "Ethanol producer" is defined as an entity that uses corn, soybeans, or wheat to manufacture ethanol at a location in this Commonwealth.

Line 17, Cellulosic Ethanol Tax Credit—A cellulosic ethanol producer shall be eligible for a nonrefundable tax credit against the taxes imposed by KRS 141.020 or 141.040 and 141.0401 in an amount certified by the department. The credit rate shall be one dollar (\$1) per cellulosic ethanol gallon produced, unless the total amount of approved credit for all cellulosic ethanol producers exceeds the annual cellulosic ethanol tax credit cap. If the total amount of approved credit for all cellulosic ethanol producers exceeds the annual cellulosic ethanol tax credit cap, the department shall determine the amount of credit each cellulosic ethanol producer receives by multiplying the annual cellulosic ethanol tax credit cap by a fraction, the numerator of which is the amount of approved credit for the cellulosic ethanol producer and the denominator of which is the total approved credit for all cellulosic ethanol producers. The credit allowed shall be applied both to the income tax imposed under KRS 141.020 or 141.040 and to the limited liability entity tax imposed under KRS 141.0401, with the ordering of credits as provided in KRS 141.0205. Any remaining cellulosic ethanol credit shall be disallowed and shall not be carried forward to the next year. "Cellulosic ethanol producer" is defined as an entity that uses cellulosic biomass materials to manufacture cellulosic ethanol at a location in this Commonwealth.

Line 18, Energy Efficiency Products Tax Credits—This nonrefundable credit is available to taxpayers who install energy efficiency products for residential and commercial property located in Kentucky as provided by KRS 141.436 for taxable years beginning after December 31, 2008, and before January 1, 2016.

Complete Form 5695-K, Kentucky Energy Efficiency Products Tax Credit, to see if you meet the qualifications for this credit.

Individuals or businesses can apply the credit against their state income tax liability and carry the credit forward for one (1) year if the credit cannot be taken in full in the year in which the installation is completed.

Line 19, Railroad Maintenance and Improvement Credit—The railroad maintenance and improvement credit provided by KRS 141.385 is a nonrefundable credit that can be applied against the taxes imposed by KRS 141.020, KRS 141.040 and KRS 141.0401. The tax credit shall be used in the tax year of the qualified expenditures which generated the tax credit and cannot be carried forward to a return for any other period.

An *eligible taxpayer* means the owner of a Class II or Class III railroad located in Kentucky, the transporter of property using the rail facilities of a Class II or III railroad in Kentucky, or any person that furnishes railroad-related property or services to a Class II or Class III railroad located in Kentucky. A copy of Schedule RR-I must be attached to your return.

Line 20, Endow Kentucky Credit—Effective for taxable years beginning on or after Jan. 1, 2011, the Endow Kentucky Tax Credit was created to encourage donations to community foundations across the Commonwealth. KRS 141.438 was created to allow a nonrefundable income tax and limited liability entity tax credit of 20 percent of the value of the endowment gift, not to exceed \$10,000.

A taxpayer shall attach a copy of the approved Schedule ENDOW to the tax return each year to claim the tax credit against the taxes imposed by KRS 141.020 or 141.040 and 141.0401.


A partner, member or shareholder of a pass–through entity shall attach a copy of Schedule K–1, Form 720S; Schedule K–1, Form 765; or Schedule K–1, Form 765–GP to the partner's, member's or shareholder's tax return each year to claim the tax credit.

Unused credit may be carried forward for use in a subsequent taxable year, for a period not to exceed five years.

42/	40 A740 partment of Revenue			IN		KENTUCK IDUAL INCOME ull-Year Reside	TAX R		Kentui 20	<i>ky</i> 11
For	calendar year or other taxable year beginning		0			ull-fear Reside		IIIY	20	
	A. Spouse's Social Security Number	B. Your Social Security Number								
N	lame—Last, First, Middle Initial (Joint or combined ret	urn, give both names and initials.)								
N	failing Address (Number and Street including Apartme	ent Number or P.O. Box)	1							
С	Sity, Town or Post Office	State ZIP Code								
1 2 3 4	 <i>Married</i>, filing joint return. <i>Married</i>, filing separate returns 	ns) iis combined return. (If both had inc s. Enter spouse's Social Security nur	nber	above	e	POLI Designating \$2 will Democratic Republican No Designation	not cha A. (1 (2	PARTY FU ange your Spouse 1) 2) 3)		
INC	COME/TAX			A	. s	pouse (Use if			Yourself	
5	Enter amount from federal Form 1040,			Fil	ing S	tatus 2 is checked.)		((or Joint)	
	1040EZ, line 4. (If total of Columns A an may qualify for the Family Size Tax Cred		• [,		00	• 5			00
6	Additions from Schedule M, line 8					00	• 6			00
	Add lines 5 and 6					00				00
, 8						00	• 8			00
	Subtract line 8 from line 7. This is your					00	9			00
	Itemizers: Enter itemized deductions fro			í 🗌			1			
10	Nonitemizers: Enter \$2,240 in Columns		• 1(00	• 10			00
11	Subtract line 10 from line 9. This is you					00	• 11			00
10							1			
12	Enter tax from Tax Table, Computation of Check if from Schedule J		12	,		00	12			00
13	Enter tax from Form 4972-K []; Sched					00	• 13			00
	Add lines 12 and 13 and enter total here					00	1 14			00
	Enter amounts from page 3, Section A,					00	1 15			00
16						00	16			00
17	1					00	• 17			00
18						00	18			00
19							-			00
20								1 🛛 2	2 3 0	4 🗆
20										00
21										00
22										00
23										00
	Enter Child and Dependent Care Credit						24			
20	from federal Form 2441, line 9 >	x 20)% (.2	0)			• 25			00
26	Income Tax Liability. Subtract line 25 fro			,						00
27	1 · · · · ·						• 27			00
	Add lines 26 and 27. Enter here and on									00



RE	FUND/TAX PAYMENT SUMMARY							
29	Enter amount from page 1, line 28. This is your Total Tax Liability				• 29			00
30	(a) Enter Kentucky income tax withheld as shown on attached							
	2011 Form W-2(s) and other supporting statements				00			
	(b) Enter 2011 Kentucky estimated tax payments				00			
	 (c) Enter 2011 refundable certified rehabilitation credit (KRS 141.382(1)(b)) (d) Enter 2011 film industry tax credit (KRS 141.383) 				00			
31	Add lines 30(a) through 30(d)		•		• 31			00
	If line 31 is larger than line 29, enter AMOUNT OVERPAID (see instructions)				32			00
	nd Contributions; See instructions.		 (Enter amou 					00
33	Nature and Wildlife Fund] Othe	r • 33		00			
	Child Victims' Trust Fund				00			
35	Veterans' Program Trust Fund □ \$10 □ \$25 □ \$50 □] Othe	r • 35		00			
36	Breast Cancer Research/Education Trust Fund State \$10 \$25 \$\$50 \$\$] Othe	r • 36	;	00			
37	Add lines 33 through 36				37			00
38	Amount of line 32 to be CREDITED TO YOUR 2012 ESTIMATED TAX				• 38			00
39	Subtract lines 37 and 38 from line 32. Amount to be REFUNDED TO YOU		RE	FUND	• 39			00
40	If line 29 is larger than line 31, enter ADDITIONAL TAX DUE				• 40			00
41	(a) Estimated tax penalty and/or interest. Check if Form 2210-K attached	41(a)		00			
	(b) Interest	41(b)		00			
	(c) Late payment penalty	41	(c)		00			
	(d) Late filing penalty	41(d)		00			
42	Add lines 41(a) through 41(d). Enter here				• 42			00
	Add lines 40 and 42 and enter here. This is the AMOUNT YOU OWE			OWE	43			00
	Add lines 40 and 42 and enter here. This is the AMOUNT YOU OWE		[OWE	43	05		
	 Add lines 40 and 42 and enter here. This is the AMOUNT YOU OWE Make check payable to Kentucky State Treasurer or visit www.revenue.ky.g 	ov for 1	[OWE	43	OFF	FICIAL USE ON	ILY
	Add lines 40 and 42 and enter here. This is the AMOUNT YOU OWE	ov for 1	[OWE	43	OFF	FICIAL USE ON	
43	 Add lines 40 and 42 and enter here. This is the AMOUNT YOU OWE Make check payable to Kentucky State Treasurer or visit www.revenue.ky.g 	ov for 1	[43	OFF	FICIAL USE ON Yourself	ILY
43	 Add lines 40 and 42 and enter here. This is the AMOUNT YOU OWE Make check payable to Kentucky State Treasurer or visit www.revenue.ky.g Write your Social Security number and "KY IncomeTax-2011" on the check 	ov for r k.	more options.		43			ILY
43 SE (Add lines 40 and 42 and enter here. This is the AMOUNT YOU OWE Make check payable to Kentucky State Treasurer or visit www.revenue.ky.g Write your Social Security number and "KY IncomeTax-2011" on the check CTION A-BUSINESS INCENTIVE AND OTHER TAX CREDITS 	ov for r k.	more options.		[PWR
43 SE 1 2	 Add lines 40 and 42 and enter here. This is the AMOUNT YOU OWE Make check payable to Kentucky State Treasurer or visit www.revenue.ky.g Write your Social Security number and "KY IncomeTax – 2011" on the check CTION A – BUSINESS INCENTIVE AND OTHER TAX CREDITS Enter nonrefundable limited liability entity credit (KRS 141.0401(2)) 	ov for r k.	more options.	00	1			PWR 00
43 SE 1 2 3	 Add lines 40 and 42 and enter here. This is the AMOUNT YOU OWE Make check payable to Kentucky State Treasurer or visit www.revenue.ky.g Write your Social Security number and "KY IncomeTax-2011" on the check CTION A-BUSINESS INCENTIVE AND OTHER TAX CREDITS Enter nonrefundable limited liability entity credit (KRS 141.0401(2)) Enter Kentucky small business investment credit 	ov for r k.	more options.	9 00 00	1			PWR 00 00
43 SE 1 2 3 4	 Add lines 40 and 42 and enter here. This is the AMOUNT YOU OWE Make check payable to Kentucky State Treasurer or visit www.revenue.ky.g Write your Social Security number and "KY IncomeTax – 2011" on the check CTION A – BUSINESS INCENTIVE AND OTHER TAX CREDITS Enter nonrefundable limited liability entity credit (KRS 141.0401(2)) Enter Kentucky small business investment credit Enter skills training investment credit (attach copy(ies) of certification) 	ov for r k.	more options.	e 00 00 00	1 2 3			PWR 00 00 00 00
43 SE 1 2 3 4	 Add lines 40 and 42 and enter here. This is the AMOUNT YOU OWE Make check payable to Kentucky State Treasurer or visit www.revenue.ky.g Write your Social Security number and "KY IncomeTax – 2011" on the check CTION A – BUSINESS INCENTIVE AND OTHER TAX CREDITS Enter nonrefundable limited liability entity credit (KRS 141.0401(2)) Enter Kentucky small business investment credit Enter skills training investment credit (attach copy(ies) of certification) Enter nonrefundable certified rehabilitation credit (KRS 171.397(1)(a)) 	ov for r k.	more options.	9 00 00 00 00	1 2 3 4			PWR 00 00 00 00 00
43 SE 1 2 3 4 5 6	 Add lines 40 and 42 and enter here. This is the AMOUNT YOU OWE	ov for r k.	more options.	00 00 00 00 00 00	1 2 3 4 5			PWR 00 00 00 00 00 00 00
43 SE 1 2 3 4 5 6	 Add lines 40 and 42 and enter here. This is the AMOUNT YOU OWE	ov for r k. 1 2 3 4 5 6	more options.	9 00 00 00 00 00 00 00	1 2 3 4 5 6			PWR 00 00 00 00 00 00 00
43 SE (1 2 3 4 5 6 7	 Add lines 40 and 42 and enter here. This is the AMOUNT YOU OWE	ov for r k. 1 2 3 4 5 6 7	more options.	3 00 00 00 00 00 00 00 00	1 2 3 4 5 6 7			PWR 00 00 00 00 00 00 00 00 00
43 SE 1 2 3 4 5 6 7 8	Add lines 40 and 42 and enter here. This is the AMOUNT YOU OWE Make check payable to Kentucky State Treasurer or visit www.revenue.ky.g Write your Social Security number and "KY IncomeTax—2011" on the check CTION A—BUSINESS INCENTIVE AND OTHER TAX CREDITS Enter nonrefundable limited liability entity credit (KRS 141.0401(2)) Enter Kentucky small business investment credit Enter skills training investment credit (attach copy(ies) of certification) Enter onrefundable certified rehabilitation credit (KRS 171.397(1)(a)) Enter credit for tax paid to another state (attach copy of other state's return(s)) Enter unemployment credit (attach Schedule UTC) Enter recycling and/or composting equipment credit (attach Schedule RC) Enter Kentucky Investment Fund credit (attach copy(ies) of certification)	ov for r k. 1 2 3 4 5 6 7 8	more options.	9 00 00 00 00 00 00 00 00 00 00	1 2 3 4 5 6 7 8			PWR 00 00 00 00 00 00 00 00 00 00 00 00 00
43 SE(1 2 3 4 5 6 7 8 9	Add lines 40 and 42 and enter here. This is the AMOUNT YOU OWE Make check payable to Kentucky State Treasurer or visit www.revenue.ky.g Write your Social Security number and "KY IncomeTax—2011" on the check CTION A—BUSINESS INCENTIVE AND OTHER TAX CREDITS Enter nonrefundable limited liability entity credit (KRS 141.0401(2)) Enter Kentucky small business investment credit Enter skills training investment credit (attach copy(ies) of certification) Enter nonrefundable certified rehabilitation credit (KRS 171.397(1)(a)) Enter credit for tax paid to another state (attach copy of other state's return(s)) Enter recycling and/or composting equipment credit (attach Schedule RC) Enter Kentucky Investment Fund credit (attach copy(ies) of certification) Enter coal incentive credit Enter qualified research facility credit (attach Schedule QR)	ov for r k. 1 2 3 4 5 6 7 8 9	more options.	3 00 00 00 00 00 00 00 00 00 00	1 2 3 4 5 6 7 8 9			LY PWR 00 00 00 00 00 00 00 00 00 00 00
43 SE 1 2 3 4 5 6 7 8 9 10	Add lines 40 and 42 and enter here. This is the AMOUNT YOU OWE	ov for r k. 1 2 3 4 5 6 7 8 9 10	more options.	 00 	1 2 3 4 5 6 7 8 9 10			■
43 SE 1 2 3 4 5 6 7 8 9 10 11 12	Add lines 40 and 42 and enter here. This is the AMOUNT YOU OWE	ov for r k. 1 2 3 4 5 6 7 8 9 9 10 11	more options.	3 00 00 00 00 00 00 00 00 00 00 00 00 00	1 2 3 4 5 6 7 8 9 10 11			LY PWR 00 00 00 00 00 00 00 00 00 0
43 SE 1 2 3 4 5 6 7 8 9 10 11 12	Add lines 40 and 42 and enter here. This is the AMOUNT YOU OWE	ov for r k. 1 2 3 4 5 6 7 8 9 10 11 12	more options.	 00 	1 2 3 4 5 6 7 8 9 10 11 12			■
43 SE 1 2 3 4 5 6 7 8 9 10 11 12 13 14	Add lines 40 and 42 and enter here. This is the AMOUNT YOU OWE	ov for r k. 1 2 3 4 5 6 7 8 9 10 11 11 12 13	more options.	3 00 00 00 00 00 00 00 00 00 00 00 00 00	1 2 3 4 5 6 7 8 9 10 11 11 12 13			LV PWR 00 00 00 00 00 00 00 00 00 0
43 SE 1 2 3 4 5 6 7 8 9 10 11 12 13 14	Add lines 40 and 42 and enter here. This is the AMOUNT YOU OWE	ov for r k. 1 2 3 4 5 6 7 8 9 10 11 12 13 14	more options.	 00 	1 2 3 4 5 6 7 8 9 10 11 11 12 13 14			LY PWR 00 00 00 00 00 00 00 00 00 0
43 SE 1 2 3 4 5 6 7 8 9 10 11 12 13 14 15 16	Add lines 40 and 42 and enter here. This is the AMOUNT YOU OWE	ov for r k. 1 2 3 4 5 6 7 8 9 10 11 12 13 14 15 16	more options.	 00 <	1 2 3 4 5 6 7 8 9 10 11 12 13 14 15 16			■
43 SE 1 2 3 4 5 6 7 8 9 10 11 12 13 14 15 16 17	Add lines 40 and 42 and enter here. This is the AMOUNT YOU OWE	ov for r k. 1 2 3 4 5 6 7 8 9 10 11 12 13 14 15	more options.	 00 	1 2 3 4 5 6 7 8 9 10 11 11 12 13 14 15			LY PWR 00 00 00 00 00 00 00 00 00 0



SE	CTION A-BUSINESS INCENTIVE AND	OTHER TAX CREE	DITS (continued)		A. Spouse			B . Ye	ourself	
19	Enter railroad maintenance and impro	ovement credit (at	ttach Schedule RR-I) 19		00	19			00
20	Enter Endow Kentucky credit (attach \$	Schedule ENDOW)	20		00	20			00
21	Add lines 1 through 20, Columns A ar	nd B. Enter here a	nd on page 1, line 1	5 21		00	21			00
SEG	CTION B-PERSONAL TAX CREDITS	Check Regular	Check both if 65	or over (Check both if blind					
1	(a) Credits for yourself:(b) Credits for spouse:					1	boxes	number of checked e 1		
2	Dependents:					2		number of dents who:	_	
	First name Last name	Soc	Dependent's cial Security number	Dependent's relationship to you			 lived 	l with you		
			1 1					not live with instructions	· ·	
							• othe	r dependen	ts	
									_	
3	Add total number of credits claimed of financial filling separately on a comb		r Status 21 apph to	and the second	elaim bie er ber	3	Enter	total credits		
	own credits from line 1, divide the cre						Sp	ouse	Yours	self
	filers enter the amount from line 3 in	Box 3B				≻	•3A		•3B	
4	Multiply credits on line 3A by \$20 and	l enter on line 4A.	Multiply credits on	line 3B by \$	20 and			x \$20	х	x \$20
	enter on line 4B. Enter here and on pa						4A		4B	

SECTION C—**FAMILY SIZE TAX CREDIT** (List the name and Social Security number of qualifying children that are not claimed as dependents in Section B.)

First name	Last name	Social Security number	First name	Last name	Social Security number

Attach a complete copy of federal Form 1040 if you received farm, business, or rental income or loss. If not required, check here.

I, the undersigned, declare under penalties of perjury that I have examined this return, including all accompanying schedules and statements, and to the best of my knowledge and belief, it is true, correct and complete. I also understand and agree that our election to file a combined return under the provisions of Regulation 103 KAR 17:020 will result in refunds being made payable to us jointly and in each of us being jointly and severally liable for all taxes accruing under this return.

				()
Your Signature (If joi	nt or combined return,	both must sign.)	Spouse's Signature	Date Signed	Telephone Number (daytime)
Typed or Printed Name of Preparer Other than Taxpayer		I.D. Number of Preparer	Date		
Firm Name			EIN	Date	
	Mail to:	REFUNDS	Kentucky Department of R	evenue, Frankfort, K	Y 40618-0006.
		PAYMENTS	Kentucky Department of Re	evenue, Frankfort, K	Y 40619-0008.



Name-

Single Persons With No Dependents 42A740-EZ Department

ment of Revenue		
Your Social Security	Number	
I	I	
	1	
–Last, First, Middle Ini	tial	

Mailing Address (Number and Street including Apartment Number or P.O. Box)

City, Town or Post Office

ZIP Code

State

Family Size	1	POLITICAL PARTY FUNDDesignating \$2 will not change your refund or tax due. Mark at Box 1 for Democratic, Box 2 for Republican, or Box 3 for No De		ion.		3
INCOME	1.	Enter federal Adjusted Gross Income from Form 1040EZ, line 4. This is your Kentucky Modified Gross Income (If \$14,484 or less, you may qualify for the Family Size Tax Credit. See instructions on page 2.)	1	•		00
	2.	Standard deduction	2		2,240	00
	3.	Subtract line 2 from line 1. This is your Taxable Income	3			00
ΤΑΧ	4.	Enter tax from Tax Table or Tax Computation for amount on line 3	4			00
	5.	Personal tax credit	5		20	00
		Subtract line 5 from line 4. If line 5 is larger than line 4, enter zero Multiply line 6 by the Family Size Tax Credit for Family Size 1 decimal amount (%) and enter here (see instructions on page 2)		•		00
	8.	Subtract line 7 from line 6. This is your Income Tax Liability	8			00
		Enter Kentucky Use Tax due on Internet, mail order, or other out-of-state purchases (see instructio				00
		Add lines 8 and 9. This is your Total Tax Liability Enter Kentucky Income Tax withheld as shown on <i>attached</i> 2011 Form W-2, Wage and Tax Statement(s)				00
	13.	If line 11 is larger than line 10, enter AMOUNT OVERPAID (see instructions) Fund Contributions; See instructions. > (Enter amount(s) check a Nature and Wildlife Fund \$10 \$25 \$50 b Child Victims' Trust Fund \$10 \$25 \$50 \$10 \$25 \$50 Other • \$10 \$25 \$10 \$25 \$50 Other \$10 \$25 \$50 Other \$10 \$25 \$10 \$25 \$10 \$25 \$50 Other \$10 \$25 \$10 \$25 \$10 \$25 <td>red)</td> <td></td> <td></td> <td>00</td>	red)			00
	15.	Subtract line 14 from line 12. Amount to be refunded to you	D 15	•		00
		If line 10 is larger than line 11, enter amount you owe. Enclose check payable to Kentucky State Treasurer . Write your Social Security number and "KY Income Tax—2011" on the check	/E 16	•		00



Attach Form W-2, Wage and Tax Statement(s) and Payment Here

>

Your Signature **Telephone Number (daytime)** Typed or Printed Name of Preparer Other Than Taxpayer I.D. Number of Preparer Mail to: REFUNDS Kentucky Department of Revenue, Frankfort, KY 40618-0006. Π PAYMENTS Kentucky Department of Revenue, Frankfort, KY 40619-0008.

7

OFFICIAL USE ONI	Y

Date Signed

Date

PWR

Who May Use Form 740-EZ—You may use Form 740-EZ if all five of the following apply:

- ✓ you were a Kentucky resident for the entire year;
- ✓ you are filing federal Form 1040EZ;
- ✓ your filing status is single;
- ✓ you do not claim additional credits for being age 65 or over, blind, or a member of the Kentucky National Guard at the end of 2011; and
- ✓ you had only wages, salaries, tips, unemployment compensation, taxable scholarship or fellowship grants, and your taxable interest was \$1,500 or less.

If you do not meet all five of the above requirements, see Form 740 instructions.

When to File—The 2011 Form 740-EZ must be postmarked no later than April 17, 2012, to avoid penalties and interest.

COMPLETING FORM 740-EZ—For more information, see the General Instructions. You may also contact the Department of Revenue in Frankfort at (502) 564-4581 or a Kentucky Taxpayer Service Center.

Please print your numbers inside the boxes with black ink. Do not use dollar signs.

Political Party Fund Designation—You may designate \$2 of your taxes to either the Democratic or Republican party if you have a tax liability of at least \$2.

LINE-BY-LINE INSTRUCTIONS

Line 1—Enter federal adjusted gross income from Form 1040EZ, Line 4. (Do not confuse federal adjusted gross income with federal taxable income shown on the federal return.) If \$14,484 or less, see instructions for Line 7 and enter the decimal amount on Line 7.

If you are not required to file a federal income tax return, enter the total income from sources within and without Kentucky.

Line 2—The standard deduction of \$2,240 has been preprinted. If your itemized deductions exceed \$2,240, it will benefit you to file Form 740 and itemize your deductions on Schedule A.

Line 4—Compute your tax using the following tax rate schedule.

If taxable income is: Tax before credit is:

\$ 0 -	\$3,000	2% of taxable income
\$3,001 —	\$4,000	3% of taxable income minus \$30
\$4,001 —	\$5,000	4% of taxable income minus \$70
\$5,001 —	\$8,000	5% of taxable income minus \$120
\$8,001 —	\$75,000	5.8% of taxable income minus \$184
\$75,001 ar	ıd up	6% of taxable income minus \$334
Example	e: (Taxable income)	\$8,500 x 5.8% - \$184 = \$309

Note: An optional tax table is available online at www.revenue.ky.gov or by calling the Department of Revenue, (502) 564-4581.

Line 7, Family SizeTax Credit—For single persons eligible to file Form 740-EZ, Kentucky family size is one and Kentucky modified gross income is equal to federal adjusted gross income. A family size tax credit is allowed for single persons whose Kentucky modified gross income is not over \$14,484. If over \$14,484, you do not qualify for this tax credit. Skip Line 7.

Enter in the space provided the decimal amount from the following table.

Family One		Percent of Tax as Family Size Tax Credit		
If the Kentuck gross income		Enter decimal amount on Line 7		
over	but not over			
\$ 0	\$10,890	1.00	(100%)	
\$10,890	\$11,326	0.90	(90%)	
\$11,326	\$11,761	0.80	(80%)	
\$11,761	\$12,197	0.70	(70%)	
\$12,197	\$12,632	0.60	(60%)	
\$12,632	\$13,068	0.50	(50%)	
\$13,068	\$13,504	0.40	(40%)	
\$13,504	\$13,830	0.30	(30%)	
\$13,830	\$14,157	0.20	(20%)	
\$14,157	\$14,484	0.10	(10%)	

Multiply amount on Line 6 by decimal amount. Enter result on Line 7. This is your Family Size Tax Credit.

Line 9, Kentucky UseTax—Enter 6 percent of out-of-state purchases for use in Kentucky on which sales tax was not charged. Include Internet and catalog purchases, subscriptions, furniture, carpet, boats, etc.

Line 11, Kentucky Tax Withheld—Enter the amount of Kentucky income tax withheld as shown on your 2011 wage and tax statements. These statements must be attached to your return. Make sure you file the copy designated to be filed with your state return. Do not include amounts withheld by your employer for other states. Amounts withheld in other states cannot be credited to your Kentucky income tax. Local government occupational, license or income taxes must not be included on Line 11.

Line 12—If the amount on Line 11 (Kentucky Tax Withheld) is more than the amount on Line 10 (Total Tax Liability), you have an overpayment and are due a refund. Subtract Line 10 from Line 11, and enter the difference on Line 12 as an overpayment. However, if your Total Tax Liability on Line 10 is larger than Line 11, you owe additional tax. Subtract Line 11 from Line 10 and enter on Line 16.

Line 13—If you show an overpayment on Line 12, you may contribute to: (a) the Nature and Wildlife Fund, (b) the Child Victims' Trust Fund, (c) the Veterans' Program Trust Fund and/ or (d) the Breast Cancer Research and Education Trust Fund. Donations are voluntary and amounts donated will be deducted from your refund.

Enter the amount(s) you wish to contribute on Lines 13(a), 13(b), 13(c) and/or 13(d). The total of these amounts cannot exceed the amount of the overpayment.

Line 16—You must pay any tax due shown on Line 16. Make check payable to **Kentucky State Treasurer**, and attach it to your return. On the face of the check, please write "KY Income Tax–2011" and your Social Security number.

Underpayment of Estimated Tax—If the amount owed is more than 30 percent of the income tax liability on Line 8, you may be subject to a penalty of 10 percent of the underpayment of estimated tax. The minimum penalty is \$25. The amount of the penalty may be calculated on Form 2210-K, which may be obtained from the Department of Revenue.

Interest and Penalties—File your return and pay any additional tax due by April 17, 2012 to avoid interest and penalties. See the General Instructions or contact the Department of Revenue for additional information.

Note: Penalties but not interest may be reduced or waived if reasonable cause can be shown.

Signature—Each return must be properly signed by the taxpayer.



Enter name(s) as shown on Form 740, page 1.



KENTUCKY ITEMIZED DEDUCTIONS

See instructions.

Your Social Security Number

► Attach to Form 740.

I

2011

	13 311	own on Form 740, page 1.			
Medical and		Do not include expenses reimbursed or paid by others.			
Dental	1.	Medical and dental expenses	. 1		
Expenses		Enter 7.5% (.075) of the amount from Form 740, line 9			
	3.	Total medical and dental. Subtract line 2 from line 1. If zero or less, enter	-0	> 3	00
Taxes	4.	Local income taxes (do not include state income tax)	. 4		
	5.	Real estate taxes	. 5		
Vote: Sales and use taxes	6.	Personal property taxes	. 6		
and new motor	7.	Other taxes (list)			
vehicle taxes			. 7		
are not deductible.	8	Total taxes. Add lines 4 through 7. Enter here		▶ 8	00
		Home mortgage interest and points reported to you on			
nterest Expense	J .	federal Form 1098	Q		
zpense	10	Home mortgage interest not reported to you on federal			
	10.				
Vote:		Form 1098 (if paid to an individual, show that person's name, identifying number and address)			
Personal		name, identifying number and address)			
nterest			10		
s not leductible.			. 10		
	11		11		
		Points not reported to you on federal Form 1098			
		Qualified mortgage insurance premiums			
	13.	Investment interest (attach federal Form 4952 if required)	. 13		
	14.	Total interest. Add lines 9 through 13. Enter here		➤ 14	00
Contributions		Contributions by cash or check	. 15		
Vote:	16.	Other than cash or check (attach federal Form 8283			
For any contri- bution of \$250		if over \$500)	. 16		
or more, see	17.	Artistic charitable contributions deduction			
instructions.		(attach copy of appraisal)	. 17		
	18.	Carryover from prior year	. 18		T
	19.	Total contributions. Add lines 15 through 18. Enter here		> 19	00
Casualty and	20.	Enter amount from attached federal Form 4684,			I
Theft Losses		Section A, line 16	. 20		
	21.	Enter 10% (.10) of the amount from Form 740, line 9			
		Total casualty or theft loss(es). Subtract line 21 from line 20.	L		
		If zero or less, enter -0-		▶ 22	00
Job Expenses	23.	Unreimbursed employee expenses—job travel, union dues,			
and .		job education, etc. (attach Form 2106 or 2106-EZ if			
Nost Other		applicable) list	. 23		
Miscellaneous	24.	Tax preparation fees			
Deductions	25.	Other (investment, safe deposit box, etc.) list			
			. 25		
		Add the amounts on lines 23, 24 and 25. Enter here	. 26		
	27.	Enter 2% (.02) of the amount from Form 740, line 9	. 27		
	28.	Total. Subtract line 27 from line 26. If zero or less, enter -0		► 28	00
Other					
Viscellaneous Deductions	29.	Other (see instructions)		≻ 29	00
Total					
ltemized Deductions	30.	Add lines 3, 8, 14, 19, 22, 28 and 29. Enter here		➤ 30	00

If single or married filing jointly, enter the total itemized deductions from line 30 on Form 740, line 10, column B.
 All others go to page 2.



PART I-DIVIDING DEDUCTIONS BETWEEN SPOUSES

Use this schedule if married filing separately on a combined return.

1.	Total itemized deductions from page 1, line 30	
2.	Percent of income (Form 740, line 9, Column A) to total income (Form 740, total of line 9, Columns A and B)	%
3.	Percent of income (Form 740, line 9, Column B) to total income (Form 740, total of line 9, Columns A and B)	%
4.	Percent on line 2 times total deductions entered on line 1 (enter here and on Form 740, line 10, Column A)	
5.	Percent on line 3 times total deductions entered on line 1 (enter here and on Form 740, line 10, Column B)	

SCHEDULE M



Form 740, page 1, line 8

Form 740 42A740-M

KENTUCKY FEDERAL ADJUSTED GROSS INCOME MODIFICATIONS

Department of Revenue Attach to Form 740. Enter name(s) as shown on tax return. Your Social Security Number B. Yourself A. Spouse ADDITIONS TO FEDERAL PART I (Use if Filing Status 2 (or Joint) ADJUSTED GROSS INCOME is checked.) Enter interest income from bonds issued by 1 other states and their political subdivisions..... 00 00 1 1 Enter self-employed health insurance deduction from federal Form 1040, line 29..... 2 00 2 00 3 Enter resident adjustment from partnerships, fiduciaries and S corporations, Schedule K-1..... 00 3 3 00 4 Enter federal depreciation from Form 4562..... 4 00 4 00 5 Enter federal Net Operating Loss 00 5 00 5 Enter federal domestic production activities deduction 6 from federal Form 8903, line 25..... 6 00 6 00 7 Other additions (list and enter total): (a) ____ _____ (b) (c) 7 00 7 00 _____ Total Additions. Enter here and on 8 Form 740, page 1, line 6 8 00 8 00 SUBTRACTIONS FROM FEDERAL PART II ADJUSTED GROSS INCOME Enter state income tax refund or credit 9 reported as income on federal Form 1040..... 9 00 9 00 10 Enter interest income from U.S. government bonds and securities..... 00 10 00 10 11 Enter excludable amount of retirement income (attach Schedule P if more than \$41,110)..... 11 00 11 00 Enter taxable amount of Social Security 12 and Railroad Retirement Board benefits from federal Form 1040, line 20(b) (1040A, line 14(b)) 00 00 12 12 13 Enter long-term care insurance premiums..... 13 00 13 00 14 Enter health insurance premiums not previously deducted from income. Do not include premiums paid with pretax dollars (cafeteria plan)..... 00 14 00 14 Enter resident adjustment from partnerships, 15 fiduciaries and S corporations, Schedule K-1 00 15 00 15 Enter Kentucky depreciation from 16 revised Form 4562 00 16 16 00 17 Enter Kentucky Net Operating Loss 17 00 17 00 Enter Kentucky domestic production activities 18 deduction (see instructions)..... 00 18 00 18 Other subtractions (list and enter total): 19 (a) _____ 19 00 19 00 _____ Total Subtractions. Enter here and on 20

20

00

20

00



42A740-P

Department of Revenue

Use this form to calculate excludable retirement income.

KENTUCKY PENSION INCOME EXCLUSION

► Attach to Form 740, 740-NP or 741.

Enter name(s) as shown on tax return.

n. Your Social Security Number

Complete this schedule and file with Form 740 if:

- 1. your taxable pension and retirement income from all sources is greater than \$41,110; and
 - (a) you are retired from the federal government, the Commonwealth of Kentucky or a Kentucky local government; or(b) you receive supplemental (Tier 2) U.S. Railroad Retirement Board benefits.

- (b) you receive supplemental (mer 2) 0.0. Namoad nethement boar
- 2. you file Form 4972-K, Tax on Lump-Sum Distributions.

All others, 500, you do not need to complete Schedule P. See instructions for Schedule M, line 11.

PART I-EXEMPT RETIREMENT INCOME (Do Not Include Income From Deferred Compensation Plans)

- Enter on line (a) or (b) the amount of federal, Kentucky state and Kentucky local government pension income attributable to service credit earned before January 1, 1998, and supplemental (Tier 2) U.S. Railroad Retirement Board benefits included on federal Form 1040, line 16(b) (Form 1040A, line 12(b)). Also include federal or Kentucky disability retirement income attributable to service credit earned before January 1, 1998.
 - (a) If date of retirement is before January 1, 1998, enter here.

Names of Payers	Date of Retirement	A. Spouse	Yourself B.
	Total >		

(b) If date of retirement is after December 31, 1997, see the instructions.

	Names of Payers	Date of Retirement	Taxable Pension	Exempt Percentage	A. Spouse				B. Yourself	
				Total >						
(c)	c) Add lines 1(a) and 1(b) (c)									

PART II-OTHER RETIREMENT INCOME (Amounts Not Included in Line 1(c))

2.	Enter the total of taxable retirement income not included in line 1(c) above as reported		
	on federal Form 1040, line 15(b) and 16(b) (Form 1040A, line 11(b) and 12(b)). Also report		
	other disability retirement income or deferred compensation included on federal Form		
	1040, line 7 (Form 1040A, line 7) 2		

PART III-TOTAL TO BE EXCLUDED THIS YEAR

3.	Enter the lesser of line 2 or \$41,110			
4.	Add lines 1(c) and 3. Enter here and on Schedule M, line 11 (Form 740-NP, page 4,			
	line 10(b) or Form 741, line 11) 4			
	<i>Joint filers</i> —Combine lines 4(a) and 4(b) and enter on appropriate form.	<u> </u>		



Stop here unless you have a lump-sum distribution reported on Form 4972-K.

Form 4972-K Filers—If line 3 is less than \$41,110, enter the amount on Form 4972-K, Part II, line 2.

INSTRUCTIONS-SCHEDULE P

Types of Income Subject to Exclusion—All pension and retirement income paid under a written retirement plan is eligible for exclusion. This includes pensions, annuities, IRA accounts, 401(k) and similar deferred compensation plans, death benefits, and other similar accounts or plans. As a general rule, if the income is reported on the federal income tax return, Form 1040, line 15(b) or 16(b); Form 1040A, line 11(b) or 12(b); Form 4972; or is a disability retirement benefit or deferred compensation distribution reported on Form 1040, line 7 or 1040A, line 7, then it qualifies for the exclusion.

Form 740-NP filers report only pension income received while a resident of Kentucky.

LINE-BY-LINE INSTRUCTIONS

STOP

Column A, Column B—This exclusion is for each taxpayer. A husband and wife must compute and claim their own exclusion, regardless of filing status.

PART I-Exempt Retirement Income-Enter the federally taxable portion of pension income paid by the federal government, by the Commonwealth of Kentucky, or by any Kentucky local government. Also include supplemental (Tier 2) U.S. Railroad Retirement Board benefits reported on Form 1040, line 16(b) (Form 1040A, line 12(b)) and federal or Kentucky disability retirement income included on federal Form 1040, line 7 (Form 1040A, line 7). Do not include income from deferred compensation plans in Part I.

Use Line 1(a) if retired before January 1, 1998, to report fully exempt pension benefits.

Use Line 1(b) if retired after December 31, 1997, to compute the amount of pension income attributable to service credits earned before January 1, 1998. Multiply the taxable pension

by the exempt percentage, enter the result (exempt amount) in Column A or Column B. **Use the worksheet below to compute the exempt percentage in the year of retirement**.

Note: Subtract the exempt amount from the taxable pension amount and include the difference with other retirement income in Part II.

PART II-Other Retirement Income, Line 2-Enter the amount reported on federal Form 1040 or 1040A of non-lump-sum pension and retirement income not reported on line 1(c). Also include amounts from Schedule M, line 7 (Form 740-NP, page 4, line 16) that reflect pension and IRA bases differences.

PART III—Total to Be Excluded This Year, Line 3—Enter the lesser of the amount on line 2 or \$41,110.

Line 4—Enter the total of lines 1(c) and 3. This is your pension income exclusion. Enter on line 4 and as follows: Schedule M, line 11; Form 740-NP, page 4, line 10(b); or Form 741, page 1, line 11.

$\ensuremath{\mathsf{DEFINITIONS}}\xspace - \ensuremath{\mathsf{For}}\xspace$ use with Schedule P and the worksheet below.

Service Credit—Number of months (years) used by your retirement system to determine retirement benefits.

Purchased Service Credit—Voluntary purchases of service credit as allowed by your retirement system (i.e., military service or prior service with the same or similar system). **Note:** Purchased time is credited based on the dates of service.

Purchased Service Credit (Air-time)—Certain retirement plans allow for the purchase of up to five years of service credit unrelated to prior work history. These purchases are commonly known as air-time. Air-time is not included in total service earned after December 31, 1997, regardless of when purchased.

Worksheet for Federal, Kentucky State and Kentucky Local Government Retirees Who Retired After 12/31/97

Complete this worksheet only if you retired in 2011 or have not computed your exempt percentage in prior years. Keep this worksheet in your records. The percentage will be used this year and in future years to determine the amount of exempt retirement income.

Complete this worksheet to determine what percentage of your pension income is exempt. This percentage must be calculated for each pension.

If your retirement system has computed the exempt amount (earned before January 1, 1998), enter the amount on page 1, line 1(b), column A or B. If your retirement system has computed the exempt percentage, enter the exempt percentage on page 1, line 1(b) in the exempt percentage column. Use a separate worksheet for each governmental pension. Retain this worksheet with your tax records. Use the percentage on line 4 to compute the exempt portion of your pension in future years.

	Enter total months of service credit including purchased service
3.	Subtract line 2 from line 1. Total months of service before January 1, 1998
4.	Divide line 3 by line 1. Enter here and on page 1, line 1(b), in the exempt percentage column Use this percentage to determine the amount of pension attributable to service earned before 1/1/98.



42A740-S1

Commonwealth of Kentucky DEPARTMENT OF REVENUE

► Attach to Form 740 or 740-NP.

Enter name(s) as shown on page 1, Form 740 or 740-NP.

Your Social Security Number	
-----------------------------	--

PART I-EXCEPTIONS AND EXCLUSIONS

The penalty shall not apply if one of the following exceptions is met. If one or more of the following applies to you, check the appropriate block(s), complete any necessary blank(s) and check the "Form 2210-K attached" block on Form 740, line 41a (Form 740-NP, line 41a). **If none of the exceptions apply, go to Part II**.

Check applicable block(s).

1. The taxpayer died during the taxable year.

2.	The declaration was not required until after September 1, 2011, and the taxpayer
	files a return and pays the full amount of the tax computed on the return on or
	before January 31, 2012.

3.	Two-thirds $(2/_{3})$ or more of the gross income was from farming; this return is
	being filed on or before March 1, 2012; and the total tax due is being paid in full. Fiscal
	year taxpayers must file a return and pay the tax due on or before the first day of
	the third month following the close of the tax year.
	a. Enter total gross income
	b. Multiply by 2/3 (.67)
	c. Enter gross income from farming
	Line (c) must <i>equal or exceed</i> line (b) to qualify for the exception.

	Line (b) made equal of encode line (b) to quality for the encoderion.	
4.	Prepaid tax <i>equals or exceeds</i> last year's income tax liability.	
	a. Enter the liability from the 2010 return, Form 740 or Form 740-NP,	
	page 1, line 28	
	b. Enter amount from the 2011 Form 740, line 31 (Form 740-NP, page 2, line 31)*	

Line (b) must *equal or exceed* line (a) to claim the exception.

PART II – FIGURING THE UNDERPAYMENT AND PENALTY (Complete Part II only if the **additional** tax due exceeds \$500; otherwise, proceed to page 2, Part III.)

1.	a. Enter 2011 income tax liability from Form 740, line 26 (Form 740-NP, page 1, line 26)	1a	<u> </u>	
	b. Enter credit for taxes paid to another state from Form 740, Section A, line 5			
	(Form 740-NP, Section A, line 5)	1b		
	c. Total (add lines 1a and 1b)	1c		
2.			x .7	
3.	Multiply line 1c by line 2			
4.	a. Enter the amount from Form 740, line 31 (Form 740-NP, page 2, line 31)*	4a		
	b. Enter credit for taxes paid to another state from Form 740, Section A, line 5			
	(Form 740-NP, Section A, line 5)	4b		
	c. Total (add lines 4a and 4b)	4c		
5.	Subtract line 4c from line 3 (If line 4c exceeds line 3, no penalty applies.)			
6.	Penalty percentage is 10%	6	x .1	
7.	Multiply line 5 by line 6. This is the amount of the penalty for underpayment			
	of estimated tax (minimum penalty \$25)	7		
8.	Enter interest amount due from Form 2210-K, page 2, line 22	8		
	Add lines 7 and 8. Enter here and on Form 740 or Form 740-NP, line 41(a).			
	Also check the "Form 2210-K attached" box	9		

To Avoid Underpayment Penalty in the Future, Obtain and File Form 740-ES.

*Do not include amounts prepaid with extension after the due date of the fourth declaration installment.



NOTE: Use this page to calculate interest amount due on underpaid or untimely required estimated payments. See instructions for list of exclusions.

PA	RT III—REQUIRED ANNUAL PAYMENT		
1.	Enter 2011 income tax liability: (Form 740 or Form 740-NP, page 1, line 26)	1	
2.	Enter 2011 income tax withheld and refundable credits: (Form 740 or Form 740-NP, page 2,		
	line 30a, 30c and 30d)	2	
3.	Enter 2011 nonresident withholding: (Form 740-NP, page 2, line 30e)	3	
4.	Add lines 2 and 3. Enter total here	4	
5.	Subtract line 4 from line 1. (If the result is \$500 or less, stop here. Do not compute		
	this schedule.)	5	
6.	Enter 2010 income tax liability: (2010 Form 740 or Form 740-NP, page 1, line 28)	6	
7.	Required annual payment. Enter the smaller of line 1 or line 6	7	

Note: If line 4 is equal to or greater than line 7, stop here. You do not owe interest.

PAYMENT DUE DATES		A 4-15-11	B 6-15-11	C 9-15-11	D 1-15-12
8.	Required Installments. Enter 1/4 (.25)				
	of line 7 in each column 8				
9.	Estimated tax paid and tax withheld. For				
	column A only, enter the amount from line				
	9 on line 13. If line 9 is equal to or greater				
	than line 8 for all payment periods (columns				
	A through D), stop here. You do not owe				
	interest. Complete lines 10 through 17 of each				
	column before going to the next column				
10.	Enter amount, if any, from line 17 of				
	previous column 10				
11.	Add lines 9 and 10. Enter here 11				
12.	Enter the amount from line 16 of previous				
	column				
13.	Subtract line 12 from line 11. If zero or				
	less, enter -0 For column A only, enter				
	the amount from line 913				
14.	If the amount on line 13 is zero, subtract				
	line 11 from line 12. Otherwise, enter zero 14				
15.	Underpayment. If line 8 is equal to or				
	greater than line 13, subtract line 13				
	from line 8. Otherwise, go to line 17 15				
16.	Add lines 14 and 15. Enter here. If line 8				
	is equal to or greater than line 13, then				
	go to line 10 of the next column				
17.	Overpayment. If line 13 is more than line				
	8, subtract line 8 from line 13, then go to				
	line 10 of the next column 17				
	URING THE INTEREST				
	Interest calculation payment date	6-15-11	9-15-11	1-15-12	4-15-12
19.	Number of days from the payment				
	due date shown at the top of the				
	column above line 8 to the date the				
	amount on line 16 was paid, or the				
	date shown for that column on line				
	18, whichever is earlier 19				
	Annual Percentage Rate (APR)20	.05	.05	.05 .06	.06
21.	Underpayment Number of from line 16 X <u>days from line 19</u> X APR on line 20 36521				
22	INTEREST DUE: Add amounts on line 21 columns A	through D. Enter th	e total here		L
<i>22</i> .	and on Form 2210-K, page 1, line 8	•			



41A720–S7 (10–11) Commonwealth of Kentucky DEPARTMENT OF REVENUE

See instructions.



► Attach to Form 720, 720S, 725, 740, 740–NP, 741, 765 or 765–GP.

Kentucky	Energy Efficiency Products Tax Cre	edit
	KRS 141.435 to KRS 141.436	

5	141.435	to	KRS	141.436	

Name of Entity/Individual		cation Number (SSN	or FEIN)	Kentucky Corporation/LLET Account Number (if applicable)		
Part I–Qualifications						
					Yes	No
Was the installation of the energy efficiency product						
 Was the installation of the energy efficiency product Have you taken a tax credit as provided by KRS 141. 						
home or an ENERGY STAR manufactured home?						
If you answered "yes" to any of the questions above, STOF	; you do not qua	lify for these credits.				
If you answered "no" to all of the questions above, go to P	art II.					
Part II–Installation of Energy Efficiency Produ	ıcts					
Residence or Single–family or Multifamily						
Residential Rental Unit:						
1. Qualified upgraded insulation costs	1	00				

1.	Qualified upgraded insulation costs	1		00		
2.	Multiply line 1 by 30% (.30)	2		00		
3.	Credit from pass-through entities	3		00		
4.	Add lines 2 and 3	4		00		
5.	Maximum Credit amount	5	\$100	00		
6.	Enter the smaller of line 4 or line 5				6 00	
7.	Qualified energy–efficient windows and					
	storm doors	7		00		
8.	Multiply line 7 by 30% (.30)	8		00		
9.	Credit from pass-through entities	9		00		
10.	Add lines 8 and 9	10		00	4	
11.	Maximum Credit amount	11	\$250	00		
12.	Enter the smaller of line 10 or line 11	_			12 00	
13.	Qualified energy property	13		00		
14.	Multiply line 13 by 30% (.30)	14		00		
15.	Credit from pass-through entities	15		00	4	
16.	Add lines 14 and 15			00		
17.	Maximum Credit amount					
18.	Enter the smaller of line 16 or line 17				18 00	
19.	Add lines 6, 12 and 18				19 00	
20.	Maximum Credit amount				20 \$500 00	
20.					20 00	
21.						21 00
21. Resi	Enter the smaller of line 19 or line 20 dence or Single-family Residential					21 00
21. Resi	Enter the smaller of line 19 or line 20 dence or Single–family Residential al Unit:					21 00
21. Resi	Enter the smaller of line 19 or line 20 dence or Single-family Residential al Unit: Qualified active solar space-heating system	22		00		21 00
21. Resi Rent 22. 23.	Enter the smaller of line 19 or line 20 dence or Single-family Residential cal Unit: Qualified active solar space-heating system Qualified passive solar space-heating system					21 00
21. Resi Rent 22. 23.	Enter the smaller of line 19 or line 20 dence or Single-family Residential cal Unit: Qualified active solar space-heating system Qualified passive solar space-heating system Qualified combined active solar space-heating	22 23		00		21 00
21. Resi Rent 22. 23.	Enter the smaller of line 19 or line 20 dence or Single-family Residential cal Unit: Qualified active solar space-heating system Qualified passive solar space-heating system Qualified combined active solar space-heating and water-heating system	22 23 24		00 00 00		21 00
21. Resi Rent 22. 23.	Enter the smaller of line 19 or line 20 dence or Single-family Residential cal Unit: Qualified active solar space-heating system Qualified passive solar space-heating system Qualified combined active solar space-heating and water-heating system Qualified solar water-heating system	22 23		00		21 00
21. Resi Rent 22. 23. 24.	Enter the smaller of line 19 or line 20 dence or Single-family Residential cal Unit: Qualified active solar space-heating system Qualified passive solar space-heating system Qualified combined active solar space-heating and water-heating system Qualified solar water-heating system Qualified wind turbine or wind machine	22 23 24 25 26		00 00 00 00		21 00
21. Resi 22. 23. 24. 25.	Enter the smaller of line 19 or line 20 dence or Single-family Residential al Unit: Qualified active solar space-heating system Qualified passive solar space-heating system Qualified combined active solar space-heating and water-heating system Qualified solar water-heating system Qualified wind turbine or wind machine Add lines 22 through 26	22 23 24 25 26 27		00 00 00 00 00		21 00
 21. Resi 22. 23. 24. 25. 26. 27. 28. 	Enter the smaller of line 19 or line 20 dence or Single-family Residential al Unit: Qualified active solar space-heating system Qualified passive solar space-heating system Qualified combined active solar space-heating and water-heating system Qualified solar water-heating system Qualified wind turbine or wind machine Add lines 22 through 26 Multiply line 27 by 30% (.30)	22 23 24 25 26 27 28		00 00 00 00 00 00 00		21 00
 21. Resi 22. 23. 24. 25. 26. 27. 28. 29. 	Enter the smaller of line 19 or line 20 dence or Single-family Residential al Unit: Qualified active solar space-heating system Qualified passive solar space-heating system Qualified combined active solar space-heating and water-heating system Qualified solar water-heating system Qualified wind turbine or wind machine Add lines 22 through 26 Multiply line 27 by 30% (.30) Credit from pass-through entities	22 23 24 25 26 27 28 29		00 00 00 00 00 00 00		21 00
 21. Resi 22. 23. 24. 25. 26. 27. 28. 29. 	Enter the smaller of line 19 or line 20 dence or Single-family Residential cal Unit: Qualified active solar space-heating system Qualified passive solar space-heating system Qualified combined active solar space-heating and water-heating system Qualified solar water-heating system Qualified solar water-heating system Qualified wind turbine or wind machine Add lines 22 through 26 Multiply line 27 by 30% (.30) Credit from pass-through entities Add lines 28 and 29	22 23 24 25 26 27 28		00 00 00 00 00 00 00		21 00
 21. Resi 22. 23. 24. 25. 26. 27. 28. 29. 	Enter the smaller of line 19 or line 20 dence or Single-family Residential al Unit: Qualified active solar space-heating system Qualified passive solar space-heating system Qualified combined active solar space-heating and water-heating system Qualified solar water-heating system Qualified wind turbine or wind machine Add lines 22 through 26 Multiply line 27 by 30% (.30) Credit from pass-through entities Add lines 28 and 29 Qualified solar photovoltaic system-Watts of	22 23 24 25 26 27 28 29 30		00 00 00 00 00 00 00 00 00		21 00
 21. Resi 22. 23. 24. 25. 26. 27. 28. 29. 30. 31. 	Enter the smaller of line 19 or line 20 dence or Single-family Residential al Unit: Qualified active solar space-heating system Qualified combined active solar space-heating and water-heating system Qualified solar water-heating system Qualified wind turbine or wind machine Add lines 22 through 26 Multiply line 27 by 30% (.30) Credit from pass-through entities Add lines 28 and 29 Qualified solar photovoltaic system-Watts of direct current (DC) X \$3	22 23 24 25 26 27 28 29 30 30		00 00 00 00 00 00 00 00 00 00		21 00
 21. Resi Rent 22. 23. 24. 25. 26. 27. 28. 29. 30. 31. 32. 	Enter the smaller of line 19 or line 20 dence or Single-family Residential al Unit: Qualified active solar space-heating system Qualified combined active solar space-heating and water-heating system Qualified solar water-heating system Qualified wind turbine or wind machine Add lines 22 through 26 Multiply line 27 by 30% (.30) Credit from pass-through entities Add lines 28 and 29 Qualified solar photovoltaic system-Watts of direct current (DC) X \$3	22 23 24 25 26 27 28 29 30 31 32		00 00 00 00 00 00 00 00 00 00 00		21 00
 21. Resi Rent 22. 23. 24. 25. 26. 27. 28. 29. 30. 31. 32. 33. 	Enter the smaller of line 19 or line 20 dence or Single-family Residential fal Unit: Qualified active solar space-heating system Qualified combined active solar space-heating and water-heating system Qualified solar water-heating system Qualified solar water-heating system Qualified wind turbine or wind machine Add lines 22 through 26 Multiply line 27 by 30% (.30) Credit from pass-through entities Add lines 28 and 29 Qualified solar photovoltaic system-Watts of direct current (DC) X \$3 Add lines 31 and 32	22 23 24 25 26 27 28 29 30 30 31 32 33		00 00 00 00 00 00 00 00 00 00 00 00		21 00
 21. Resi Rent 22. 23. 24. 25. 26. 27. 28. 29. 30. 31. 32. 33. 34. 	Enter the smaller of line 19 or line 20 dence or Single-family Residential fal Unit: Qualified active solar space-heating system Qualified passive solar space-heating system Qualified combined active solar space-heating and water-heating system Qualified solar water-heating system Qualified wind turbine or wind machine Add lines 22 through 26 Multiply line 27 by 30% (.30) Credit from pass-through entities Add lines 28 and 29 Qualified solar photovoltaic system-Watts of direct current (DC) X \$3 Credit from pass-through entities Add lines 31 and 32 Enter the larger of line 30 or line 33	22 23 24 25 26 27 28 29 30 30 31 32 33		00 00 00 00 00 00 00 00 00 00 00	34	21 00
 21. Resi Rent 22. 23. 24. 25. 26. 27. 28. 29. 30. 31. 32. 33. 34. 35. 	Enter the smaller of line 19 or line 20 dence or Single-family Residential fal Unit: Qualified active solar space-heating system Qualified combined active solar space-heating and water-heating system Qualified solar water-heating system Qualified solar water-heating system Qualified wind turbine or wind machine Add lines 22 through 26 Multiply line 27 by 30% (.30) Credit from pass-through entities Add lines 28 and 29 Qualified solar photovoltaic system-Watts of direct current (DC) X \$3 Add lines 31 and 32	22 23 24 25 26 27 28 29 30 31 32 33		00 00 00 00 00 00 00 00 00 00 00 00	34 00 35 \$500 00	21 00



Part II–Installation of Energy Efficiency Products (continued)

Commercial Property: 37 00 37. Qualified active solar space-heating system 37 00 38. Qualified combined active solar space-heating system 38 00 39. Qualified solar water-heating system 39 00 40. Qualified solar water-heating system 40 00 41. Qualified wind turbine or wind machine 41 00 42. Add lines 37 through 41 42 00 43. Multiply line 42 by 30% (.30) 43 00 44. 00 45 00 45. Add lines 43 and 44 45 00 47. Credit from pass-through entities 46 00 48. 00 48 00 49 49. 00 50 \$1,000 00	
38. Qualified passive solar space-heating system 38 00 39. Qualified combined active solar space-heating and water-heating system 39 00 40. Qualified solar water-heating system 39 00 41. Qualified wind turbine or wind machine 40 00 42. Add lines 37 through 41 41 00 43. Multiply line 42 by 30% (.30) 43 00 44. Credit from pass-through entities 44 00 45. Add lines 43 and 44 45 00 46. Qualified solar photovoltaic system-Watts of direct current (DC) X \$3 46 47. Credit from pass-through entities 46 00 48. Add lines 46 and 47 48 00 49. Enter the larger of line 45 or line 48 49 00 50. Maximum Credit amount 50 \$1,000 00	
39. Qualified combined active solar space-heating and water-heating system 39 00 40. Qualified solar water-heating system 39 00 41. Qualified wind turbine or wind machine 41 00 42. Add lines 37 through 41 42 00 43. Multiply line 42 by 30% (.30) 43 00 44. Credit from pass-through entities 44 00 45. Add lines 43 and 44 45 00 46. Qualified solar photovoltaic system-Watts of direct current (DC) X \$3 46 00 47. Credit from pass-through entities 46 00 47 00 48. Add lines 46 and 47 48 00 49 00 50. Maximum Credit amount 50 \$1,000 00	
and water-heating system390040. Qualified solar water-heating system400041. Qualified wind turbine or wind machine410042. Add lines 37 through 41420043. Multiply line 42 by 30% (.30)430044. Credit from pass-through entities440045. Add lines 43 and 44450046. Qualified solar photovoltaic system-Watts of direct current (DC)X \$34647. Credit from pass-through entities460048. Add lines 46 and 47480049. Enter the larger of line 45 or line 48490050. Maximum Credit amount50\$1,00000	
40.Qualified solar water-heating system400041.Qualified wind turbine or wind machine410042.Add lines 37 through 41420043.Multiply line 42 by 30% (.30)430044.Credit from pass-through entities440045.Add lines 43 and 44450046.Qualified solar photovoltaic system-Watts of direct current (DC)X \$34647.Credit from pass-through entities460048.Add lines 46 and 47480049.Enter the larger of line 45 or line 48490050.Maximum Credit amount50\$1,00000	
41. Qualified wind turbine or wind machine 41 00 42. Add lines 37 through 41	
42. Add lines 37 through 41 42 00 43. Multiply line 42 by 30% (.30) 43 00 44. Credit from pass-through entities 44 00 45. Add lines 43 and 44 45 00 46. Qualified solar photovoltaic system-Watts of direct current (DC) X \$3 46 00 47. Credit from pass-through entities 46 00 47 00 48. Add lines 46 and 47 48 00 49 00 49. Enter the larger of line 45 or line 48 49 00 00 50. Maximum Credit amount 50 \$1,000 00	
43. Multiply line 42 by 30% (.30) 43 00 44. Credit from pass-through entities 44 00 45. Add lines 43 and 44 45 00 46. Qualified solar photovoltaic system-Watts of direct current (DC) X \$3 46 00 47. Credit from pass-through entities 46 00 47 00 48. Add lines 46 and 47 48 00 49 00 49. Enter the larger of line 45 or line 48 49 00 00 50. Maximum Credit amount 50 \$1,000 00	
44. Credit from pass-through entities	
45. Add lines 43 and 44	
 46. Qualified solar photovoltaic system–Watts of direct current (DC) X \$3	
direct current (DC) X \$3	
47. Credit from pass-through entities	
47. Credit from pass-through entities	
48. Add lines 46 and 47 48 00 49. Enter the larger of line 45 or line 48 49 00 50. Maximum Credit amount 50 \$1,000 00	
50. Maximum Credit amount	
51. Enter the smaller of line 49 or line 50	00
Commercial Property:	
52. Qualified energy–efficient interior lighting	
system	
53. Multiply line 52 by 30% (.30) 53 00	
54. Credit from pass–through entities	
55. Add lines 53 and 54	
56. Maximum Credit amount	
57. Enter the smaller of line 55 or line 56 57 00	
58. Qualified energy–efficient heating, cooling,	
ventilation, or hot water system	
59. Multiply line 58 by 30% (.30) 59 00	
60. Credit from pass–through entities	
61. Add lines 59 and 60	
62. Maximum Credit amount	
63. Enter the smaller of line 61 or line 62	
64. Add lines 57 and 63	
65. Add lines 21, 36, 51 and 64	00
66. Enter any unused Energy Efficiency Products Tax Credit earned in 2010, if applicable	00
67. Add lines 65 and 66	

Enter the amounts from Form 5695-K on the applicable tax return as follows:

Individual, estate or trust filing:

- Form 740–Enter the amount from Line 67 on Form 740, Section A, Line 18.
- Form 740–NP–Enter the amount from Line 67 on Form 740–NP, Section A, Line 18.
- Form 741–Enter the amount from Line 67 on Form 741, Line 18.

Corporation or pass-through entity filing:

- Form 720–Enter the amount from Line 67 on Schedule TCS, Line 16.
- Form 720S–Enter the amounts from Lines 6, 12, 18, 36, 36, 51, 51, 57 and 63 on Form 720S, Schedule K, Lines 27, 28, 29, 30, 31, 32, 33, 34 and 35, respectively; and the amount from Line 67 on ScheduleTCS, Line 16.
- Form 725–Enter the amount from Line 67 on Schedule TCS, Line 16.
- Form 765–Enter the amounts from Lines 6, 12, 18, 36, 36, 51, 51, 57 and 63 on Form 765, Schedule K, Lines 28, 29, 30, 31, 32, 33, 34, 35 and 36, respectively; and the amount from Line 67 on Schedule TCS, Line 16.
- Form 765–GP–Enter the amounts from Lines 6, 12, 18, 36, 36, 51, 51, 57 and 63 on Form 765–GP, Schedule K, Lines 28, 29, 30, 31, 32, 33, 34, 35 and 36, respectively.





Department of Revenue



► Attach to Form 740 or Form 740-NP.

KENTUCKY EDUCATION TUITION TAX CREDIT

Enter name(s) as shown on Form 740 or Form 740-NP, page 1.

Your Social Security Number

If you have a credit carry forward from previous years, see Page 2, Part V.
Caution: Requirements for the 2011 Kentucky Education Tuition Tax Credit are different from the federal education requirements.
Please review instructions to determine if you meet the qualifications for this credit.

PART I—Qualifications

		Yes	No
•	Are all expenses claimed on this form from an eligible educational institution located within the Commonwealth of Kentucky (Kentucky institution)?		
•	Are all of the expenses claimed on this form for undergraduate studies?		
•	Is your Kentucky filing status single; married filing separately on a combined return; or married filing a joint return?		
lf	you answered "No" to any of these questions above. STOP you do not qualify for this credit.		

If you answered "Yes" to all questions above, go to Part II.

PART II-Hope Credit (List only expenses from Kentucky institutions.) See Instructions

1. (a) <u>Student Name</u> SSN	(c) Qualified Expenses (see instructions). Do not enter more than \$2,400 for each student.	(d) Enter the smaller of the amount in column (c) or \$1,200	(e) Add column (c) and column (d)	(f) Enter one-half of the amount in column (e)
	\$	\$	\$	\$
(b) Institution Name and Address				
(a) <u>Student Name</u> SSN	(c) Qualified Expenses (see instructions). Do not enter more than \$2,400 for each student.	(d) Enter the smaller of the amount in column (c) or \$1,200	(e) Add column (c) and column (d)	(f) Enter one-half of the amount in column (e)
	\$	\$	\$	\$
(b) Institution Name and Address	\$	\$	\$	\$

2. Tentative Hope Credit. Add the amounts on line 1, column (f). If you are taking the Lifetime Learning Credit for another student, go to Part III; otherwise, go to line 7 2

PART III – Lifetime Learning Cre	dit				
3. (a) Student Name	(b) Student SSN	(c) Name and Address of Kentucky Institution	(d) Qualified Expenses (See instructions)		
			_		
4. Add the amounts on line	3, column (d) and ente	r total here 4			
5. Enter the smaller of line 4					
6. Tentative Lifetime Learning					
7. Tentative Kentucky Educa					

Note: If you have an unused credit from prior year(s), complete Page 2, Part V to determine your carryforward amount. You must have completed Form 8863-K in prior years to claim any allowable unused credit carryforward.



PAF	RT IV—Allowable Education Credits		
8.	Enter tentative Kentucky Education Credits from page 1, line 7	. 8	
9.	Enter: \$122,000 if married filing jointly or married filing separately on a combined return;		
	\$61,000 if single <u>9</u>		
10.	Enter the amount from Form 1040, line 37, or Form 1040A, line 21 10		
11.	Subtract line 10 from line 9. If zero or less, STOP; you cannot take		
	any education credits for Kentucky		
12.	Enter \$20,000 if married filing jointly or married filing separately		
	on a combined return; \$10,000 if single		
13.	If line 11 is equal to or more than line 12, enter the amount from line 8		
	on line 14 and go to line 15. If line 11 is less than line 12, divide line 11		
	by line 12. Enter the result as a decimal (rounded to at least three places)	. 13	Χ.
14.	Multiply line 8 by the decimal amount on line 13 and enter here	. 14	
15.	Multiply the amount on line 14 by 25% (.25) and enter total here	. 15	
16.	Enter tentative tax from Form 740 or Form 740-NP, page 1, line 22	. 16	
	Enter amount from Part V, line 37. If Part V, line 37 is blank, enter -0		
18.	Subtract line 17 from line 16	. 18	
	Enter the smaller of line 18 or line 15	. 19	
20.	Add lines 17 and 19. Enter here and on Form 740 or Form 740-NP, line 23.		
	This is your allowable 2011 education credit	. 20	
21.	If line 18 is smaller than line 15, subtract line 18 from line 15. This is the amount		
	of unused credit carryforward from 2011 to 2012. Enter here and on the 2011 Carryforward		
	Worksheet, Line E, provided below	. 21	
PAF	RT V—Credit Carryforward from Prior Years		
22.	Enter tentative tax from Form 740 or Form 740-NP, page 1, line 22	. 22	
	Enter your credit carryforward from 2006		
24.	Enter your credit carryforward from 2007	. 24	
	Enter your credit carryforward from 2008		
26.	Enter your credit carryforward from 2009	. 26	
27.	Enter your credit carryforward from 2010	. 27	
28.	Add lines 23 through 27 and enter total here	. 28	
29.	Subtract line 23 from line 22. If zero or less, enter -0	. 29	
30.	Enter 2007 credit carryforward to 2012. Subtract line 29 from line 24. If zero or less, enter -0	. 30	
31.	Subtract line 24 from line 29. If zero or less, enter -0	. 31	
32.	Enter 2008 credit carryforward to 2012. Subtract line 31 from line 25. If zero or less, enter -0	. 32	
33.	Subtract line 25 from line 31. If zero or less, enter -0	. 33	
34.	Enter 2009 credit carryforward to 2012. Subtract line 33 from line 26. If zero or less, enter -0	. 34	
35.	Subtract line 26 from line 33. If zero or less, enter -0	35	
36.	Enter 2010 credit carryforward to 2012. Subtract line 35 from line 27. If zero or less, enter -0	. 36	
37.	Enter the smaller of line 22 or line 28	. 37	

2011 Carryforward Worksheet

- A. From Part V, Line 30, 2007 to 2012
- B. From Part V, Line 32, 2008 to 2012
- C. From Part V, Line 34, 2009 to 2012
- D. From Part V, Line 36, 2010 to 2012
- E. From Part IV, Line 21, 2011 to 2012

If you have a carryforward of credit, maintain a copy of this worksheet or Form 8863-K for your records. This information will be needed to prepare future returns.

SECTION B-PERSONAL TAX CREDITS

Line 1(a), Yourself-You are always allowed to claim a tax credit for yourself (even if your parent(s) can claim a credit for you on their return). On Line 1(a), there are five boxes under three separate headings. Always check the box under "Check Regular" to claim a tax credit for yourself. If 65 or older, also check the next two boxes on the line. If legally blind, also check the last two boxes on the line.

Line 1(b), Your Spouse – Do not fill in Line 1(b) if (1) you are single; (2) you are married and you and your spouse are filing two separate returns; or (3) your spouse received more than half of his or her support from another taxpayer.

Fill in Line 1(b) if you are married and (1) you and your spouse are filing a joint or combined return, or (2) if your spouse had no income or is not required to file a return. If you meet these criteria, check the first box on Line 1(b) for your spouse. If your spouse is 65 or older, also check the next two boxes. If your spouse was legally blind at the end of the taxable year, also check the last two boxes on Line 1(b).

Dependents-You are allowed to claim a tax credit for each person defined as a dependent in the Internal Revenue Code. Generally, dependents who qualify for federal purposes also qualify for Kentucky.

Line 2, Dependents Who Live With You

Use to claim tax credits for your dependent children, including stepchildren and legally adopted children, who lived with you during the taxable year. If the dependent meets the requirements for a qualifying child under the provisions of IRC 152(c), check the box; this child qualifies to be counted to determine the family size.

Dependents Who Did Not Live With You

Also use Line 2 to claim tax credits for your dependent children who did not live with you and to claim tax credits for other persons who qualify as dependents. These dependents do not qualify to be counted to determine the family size.

Children of Divorced or Separated Parents-Attach a copy of federal Form 8332 filed with your federal return. Children may only be counted for family size by the custodial parent.

Tax Credits for Individuals Supported by More Than One Taxpayer – Attach a copy of federal Form 2120 filed with your federal return.

Kentucky National Guard Members-Persons who were members of the Kentucky National Guard on December 31, 2011, may claim an additional credit on Line 2. Designate this credit with the initials "N.G." Kentucky law specifically restricts this credit to Kentucky National Guard members; military reserve members are not eligible.

Lines 3A and 3B, Dividing the Credits-Each taxpayer must claim all of his or her own tax credits including the credits for age and blindness. Therefore, if married, each spouse must claim at least one credit. However, spouses may divide tax credits for dependents, or one spouse may claim all dependent credits and the other none.

Example I-A husband who is 65 and a wife who is 60 are filing separately on a combined return. The husband must claim three credits (one regular and two for being 65 or older), and the wife must claim one.

Example II-A husband and wife have two dependents. The husband must claim his regular credit, and the wife must claim hers. However, the two dependent credits may be claimed by either spouse, or each spouse may claim one.

For married taxpayers, each spouse must claim all of his or her own credits. Therefore, each spouse must claim at least one credit. Credits for dependents may be divided between the spouses, or one spouse may claim all the credits for dependents and the other none.

TIP—Multiply credits by \$20 and subtract from tax on page 1. The tax table and the tax rate schedule do not deduct for tax credits.

> Remember to carry amounts from page 3, Line 4A and/or 4B, to page 1, Line 17.

SECTION C-FAMILY SIZE TAX CREDIT

Children may only be counted for family size by the custodial parent. Even if you have signed federal Form 8332 and may not claim the child as a dependent, you may count children who otherwise meet the requirements for the Family Size Tax Credit.

You must include in Section C the names and Social Security numbers of the qualifying children that are not claimed as dependents in Section B in order to count them in your total family size.

COPY OF FEDERAL RETURN

You must attach a complete copy of your federal return if you received farm, business, or rental income or loss.

The Kentucky Department of Revenue does not require copies if you filed Form 1040EZ or 1040A. Check the box on Form 740, page 3 if you are not required to attach a copy of your federal return.

SIGN RETURN

Be sure to sign on page 3 after completion of pages 1, 2 and 3 of your return. Each return must be signed by the taxpayer. Joint and combined returns must be signed by both husband and wife. Returns that are not signed may be returned to you for signature.

Please enter a telephone number where you can be reached during regular working hours. You may be contacted for additional information needed to complete processing your tax return.

Instructions for Schedule M-Modifications to Federal Adjusted Gross Income

Additions to Federal Adjusted Gross Income

Line 1—Interest on securities issued by other states and their political subdivisions is taxed by Kentucky and must be reported. Also report dividends received from regulated investment companies (mutual funds) that are taxable for Kentucky income tax purposes. *Note: Interest from securities of Kentucky and its political subdivisions is exempt.*

Line 2—Enter the self-employed health insurance deduction from federal Form 1040, Line 29.

Line 3—Enter resident adjustment from Kentucky Schedule K-1. Partners, beneficiaries of estates and trusts and S corporation shareholders, see Kentucky Schedule K-1 instructions.

Line 4—Enter total depreciation from federal Form 4562 if you have elected to take the 30 percent or 50 percent special depreciation allowance or the increased Section 179 deduction for property placed in service after September 10, 2001. See Line 16 for additional instructions.

Line 5—Enter federal net operating loss reported on Line 21 of 2011 federal Form 1040.

Line 6—Enter federal domestic production activities deduction from federal Form 8903, line 25.

Line 7—Enter other additions to federal adjusted gross income not listed above (attach detailed schedule). Include:

 the portion of a lump-sum distribution on which you have elected the 20 percent capital gains rate for federal income tax purposes (Schedule P and Form 4972-K required);

- any mortgage debt forgiven under the Mortgage Forgiveness Debt Relief Act of 2007;
- the passive activity loss adjustment (see Form 8582-K and instructions);
- differences in pension (3-year recovery rule) and IRA bases;
- differences in gains (losses) from the sale of intangible assets amortized under the provisions of the Revenue Reconciliation Act of 1993; and
- differences in gains (losses) from the sale of depreciable property placed in service after September 10, 2001.

Note: Before entering the difference on Line 7 you must take into account any addition or subtraction affecting the at–risk limitations. See instructions for Line 19.

Line 8, Total Additions—Add Lines 1 through 7. Enter on Line 8 and on Form 740, page 1, Line 6.

Subtractions from Federal Adjusted Gross Income

Line 9—Enter the amount of taxable state income tax refund or credit **reported on your federal return** and included as income on Form 740, page 1, Line 5.

Line 10—Enter interest income from U.S. government bonds and securities. Do not include taxable interest from securities, such as FNMA (Fannie Mae), GNMA (Ginnie Mae) and FHLMC (Freddie Mac), which are merely guaranteed by the U.S. government.

Line 11, Pension Income Exclusion — The 2011 exclusion amount is 100 percent of taxable retirement benefits or \$41,110, whichever is less. All pension and retirement income paid under a written retirement plan (qualified or unqualified) is eligible for exclusion. This includes pensions, annuities, IRA accounts, 401(k) and similar deferred compensation plans, income received from converting a regular IRA to a Roth IRA, death benefits, disability retirement benefits and other similar accounts or plans.

This exclusion is for each taxpayer and must be computed independently of your spouse who may be filing on the same return. A husband and wife must complete and claim their own exclusion, regardless of filing status. *Joint filers—Combine the separately computed pension exclusion amounts and enter on Schedule M, Line 11, Column B.*

Pension Income Exclusion Worksheet

St	ер 1.	Column A Spouse	Column B Yourself
b. c.	Enter taxable pension income reported on your federal Form 1040, Line 15(b) or 16(b); Form 1040A, Line 11(b) or 12(b)a Enter disability retirement benefits on Form 1040, Line 7 or Form 1040A, Line 7b Enter deferred compensation reported on Form 1040, Line 7 or Form 1040A, Line 7c Add Lines a, b and cd		
	ep 2. Line d is \$41,110 or less. Enter the amount from Line d on Schedule M, Line 11.		
feo	ep 3. Line d is more than \$41,110. Do you have retirement income from the deral government, the Commonwealth of Kentucky or a Kentucky local vernment; or supplemental U.S. Railroad Retirement Board benefits?	□ Yes □ No	□ Yes □ No
lf y	ou answered no, enter \$41,110 on Schedule M, Line 11.		
	ou answered yes, you must complete Schedule P to determine your pension clusion.		

Line 12—Enter Social Security and Social Security equivalent U.S. Railroad Retirement Board benefits included on Form 740, page 1, Line 5. These amounts are reported on federal Form 1040, Line 20(b) (Form 1040A, Line 14(b)).

Line 13, Long-term Care Insurance Premiums—Enter longterm care insurance premiums paid in 2011. Do not claim as an itemized deduction.

Line 14, Health Insurance Premiums—Enter medical and dental insurance premiums paid for yourself, your spouse and your dependents. This deduction applies to premiums paid with after-tax dollars. Note: You cannot deduct on Line 14 insurance premiums paid with pretax dollars (cafeteria plans and vouchers already excluded from wage income) because the premiums are not included in box 1 of your W-2 form(s). Do not include long-term care insurance premiums included on Schedule M, Line 13. You may not deduct premiums paid on your behalf (advance payments) and you must reduce the amount you paid by the amount of health coverage tax credit. (See federal Form 8885.)

Line 15—Enter resident adjustment from Kentucky Schedule K-1. Partners, beneficiaries of estates and trusts and S corporation shareholders, see Kentucky Schedule K-1 instructions. Subtract the distributive share of net income from an S corporation subject to the franchise tax imposed under KRS 136.505 or the capital stock tax imposed under KRS 136.300.

Line 16—Depreciation, Section 179 Deduction and Gains/ Losses From Disposition of Assets—Important: Use Schedule M, Lines 4 and 16 only if you have elected for federal income tax purposes to take the 30 percent or the 50 percent special depreciation allowance or the increased Section 179 deduction for property placed in service after September 10, 2001. A copy of the federal Form 4562 if filed for federal income tax purposes must be submitted with Form 740 to verify that no adjustments are required.

Reporting Depreciation and Section 179 Deduction Differences for Property Placed in Service After September 10, 2001

Create a Kentucky Form 4562 by entering **Kentucky** at the top center of a federal Form 4562 above Depreciation and Amortization. In Part I replace the \$250,000 maximum amount on Line 1 with the Kentucky limit of \$25,000 and replace the \$800,000 threshold amount on Line 3 with the Kentucky phase-out threshold of \$200,000. In Part II, strike through and ignore Line 14, Special depreciation allowance for qualified property placed in service during the tax year.

Use the created Kentucky Form 4562 to compute Kentucky depreciation and Section 179 deduction in accordance with the IRC in effect on December 31, 2001. **Note:** In determining the Section 179 deduction for Kentucky the income limitation on Line 11 is Kentucky net income before the Section 179 deduction instead of federal taxable income. **Attach the** *created* **Kentucky Form 4562** to Form 740 and enter the amount of Kentucky depreciation from Line 22 on Line 16.

Line 17—Enter Kentucky net operating loss calculated from prior years. Keep worksheet detailing the net operating loss claimed with your records.

Note: If your net operating loss occurred in 2011, complete Kentucky Schedule KNOL to determine the amount of your loss to be carried forward in future years. Any carry forward of a prior year loss claimed on Line 17 of Schedule M should be calculated using a worksheet. Keep a copy for your records and attach a copy to your return. **Line 18**—Enter Kentucky domestic productions activities deduction. Beginning on or after January 1, 2010 limit the federal domestic productions activity by the six percent (6%) in lieu of the rate provided by IRC§ 199(a).

Line 19—Enter other subtractions from federal adjusted gross income not listed above (attach detailed schedule). Include:

- income of active duty military pay;
- income received from the tobacco quota buyout;
- income received as a result of the MasterTobacco Settlement Agreement, the secondary settlement fund referred to as "Phase II";
- income received from the Tobacco Loss Assistance Program (TLAP);
- income of precinct workers for election training or working at election booths;
- · capital gains on property taken by eminent domain;
- passive activity loss adjustment (see Form 8582-K and instructions);
- income of a child reported on the parent's return;
- artistic charitable contributions (if you do not itemize deductions);
- the federal work opportunity credit used to reduce wages;
- at-risk limitations (see instructions below);
- qualified farm networking project differences per KRS 141.0101(15);
- differences in the gains (losses) from the sale of intangible assets amortized under the provisions of the Revenue Reconciliation Act of 1993;
- differences in gains (losses) from assets purchased after September 10, 2001; and
- income of military personnel killed in the line of duty.

Note: All income earned by soldiers killed in the line of duty is exempt from Kentucky tax for the year during which the death occurred and the year preceding the death. Federal and state death benefits payable to the estate or any beneficiaries may also be excluded. Additional information may be found in the General Information section of the instructions for Form 740.

Determining and Reporting Differences in Gain or Loss From Disposition of Assets—If during the year you dispose of assets placed in service after September 10, 2001, on which the 30 percent or the 50 percent special depreciation allowance or the increased Section 179 deduction was taken for federal income tax purposes, you will need to determine and report the difference in the amount of gain or loss on the assets as follows:

Create a Kentucky form by entering **Kentucky** at the top center of a federal Schedule D, federal Form 4797 and other applicable federal forms. Compute Kentucky gain or loss from the disposed assets using the Kentucky basis. Enter the difference in federal gain or loss and the Kentucky gain or loss on the appropriate line. **Attach the** *created* **Kentucky Schedule D**, **Kentucky Form 4797 and other forms or schedules to support the deduction**.

At-Risk Limitations – Federal/Kentucky income (loss) differences may create different allowable losses due to at-risk limitations. If you have amounts invested in an activity for which you are not at risk and used federal Form 6198, At-Risk Limitations, complete federal Form 6198 using Kentucky amounts to determine if the Kentucky allowable loss differs from the federal allowable loss. For a passive activity, use the Kentucky allowable loss to complete Form 8582-K. For all other activities (nonpassive), enter the difference as an "other addition" or "other subtraction" on Line 7 or Line 19.

Line 20, Total Subtractions—Add Lines 9 through 19. Enter on Line 20 and on Form 740, page 1, Line 8.

Instructions for Schedule A

Do not include on Schedule A items deducted elsewhere, such as on Schedule C, C-EZ, E, F or Kentucky Schedule M.

You may itemize your deductions for Kentucky even if you do not itemize for federal purposes. Generally, if your deductions exceed \$2,240, it will benefit you to itemize. If you do not itemize, a standard deduction of \$2,240 is allowed.

Special Rules for Married Couples—*If one spouse itemizes deductions, the other must also itemize.* Married couples filing a joint federal return and who wish to file separate returns or a combined return for Kentucky may: (a) file separate Schedules A showing the specific deductions claimed by each, or (b) file one Schedule A and divide the total deductions between them based on the percentage of each spouse's income to total income.

Lines 1 through 3-Medical and Dental Expenses

You may deduct only your medical and dental expenses that exceed 7.5 percent of Line 9, Form 740. Include all amounts you paid during 2011 but **do not** include amounts which have been previously deducted; paid by hospital, health or accident insurance; or paid by your employer. Federal rules apply for reimbursement.

When you compute your deduction, you may include medical and dental bills you paid for:

- Yourself.
- All dependents you claim on your return.
- Your child whom you do not claim as a dependent because of the rules for Children of Divorced or Separated Parents.
- Any person that you could have claimed as a dependent on your return if that person had not received \$3,650 or more of gross income or had not filed a joint return.

Examples of Medical and Dental Payments You MAY Deduct

To the extent you were not reimbursed, you may deduct what you paid for:

- Medicines and drugs that required a prescription, or insulin.
- Medical doctors, dentists, eye doctors, chiropractors, osteopaths, podiatrists, psychiatrists, psychologists, physical therapists, acupuncturists and psychoanalysts (medical care only).
- Medical examinations, X-ray and laboratory services, insulin treatment and whirlpool baths your doctor ordered.
- Nursing help. If you paid someone to do both nursing and housework, you may deduct only the cost of the nursing help.
- Hospital care (including meals and lodging), clinic costs and lab fees.

Medical treatment at a center for drug or alcohol addiction.

- Medical aids such as hearing aids (and batteries), false teeth, eyeglasses, contact lenses, braces, crutches, wheelchairs, guide dogs and the cost of maintaining them.
- Lodging expenses (but not meals) paid while away from home to receive medical care in a hospital or a medical care facility that is related to a hospital. Do not include more than \$50 a night for each eligible person.
- Ambulance service and other travel costs to get medical care. If you used your own car, you may claim what you spent for gas and oil to go to and from the place you received the care; or you may claim mileage. From 1/1/2011 - 6/30/2011 the mileage rate is 19 cents per mile. From 7/1/2011 - 12/31/2011 the mileage rate is 23.5 cents per mile. Add parking and tolls to the amount you claim under either method.
- The supplemental part of Medicare insurance (Medicare B). To claim these expenses, see instructions for Schedule M, Line 14.
- Surgery to improve vision including radial keratotomy or other laser eye surgery.

Examples of Medical and Dental Payments You MAY NOT Deduct

You may not deduct payments for the following:

Elective cosmetic surgery.

- Hospital, medical and extra Medicare B insurance. To claim these expenses, see instructions for Schedule M, Line 14.
- The basic cost of Medicare insurance (Medicare A).
- (**Note**: If you are 65 or over and not entitled to Social Security benefits, you may deduct premiums you voluntarily paid for Medicare A coverage.)
- Life insurance or income protection policies.
- Long-term care insurance premiums. To claim, see instructions for Schedule M, Line 13.
- The hospital insurance benefits (Medicare) tax withheld from your pay as part of the Social Security tax or paid as part of Social Security self-employment tax.
- Nursing care for a healthy baby.

Illegal operations or drugs.

Medicines or drugs you bought without a prescription.

Travel your doctor told you to take for rest or change.

Funeral, burial or cremation costs.

See federal Publication 502 for more information on allowable medical and dental expenses including deductions for capital expenditures and special care for persons with disabilities.

Lines 4 through 8-Taxes

Taxes You MAY Deduct

Line 4, Local Income Taxes—Enter the total amount of local occupational (payroll) tax paid. Do not include state or federal income taxes paid or withheld; they are not deductible.

Line 5, Real Estate Taxes—Enter the amount of local and state property taxes you paid on real estate owned by you. Do not report real estate taxes here that were paid in connection with a business or profession and have been deducted on Schedule C, E or F.

Line 6, Personal Property Taxes—Enter property taxes paid on automobiles, intangible property (accounts receivable, bonds, etc.) or other personal property.

Line 7, Other Taxes—Enter other taxes that are deductible. Do not deduct on Schedule A taxes paid in connection with a business or profession which are deductible on Schedule C, E or F.

Taxes You MAY NOT Deduct

Foreign income taxes paid.

Sales and use taxes.

New motor vehicle taxes.

Usage taxes on motor vehicles.

State or federal income taxes.

State or federal inheritance or estate taxes.

State gasoline taxes.

Federal excise taxes on your personal expenditures, such as taxes on theater admissions, furs, jewelry, cosmetics, tires, telephone service, airplane tickets, etc.

Federal Social Security taxes.

Hunting, fishing or dog licenses.

Auto inspection fees.

Auto license fees.

Cigarette or liquor taxes.

Taxes paid by you for another person.

Motorboat registration fees.

Drivers' license fees.

Sewer assessments.

School taxes based on electric, water, sewer, gas and telephone bills.

Local or state insurance premiums taxes or surcharges.

Lines 9 through 14-Interest Expense

You may deduct interest that you have paid during the taxable year on a home mortgage. You may not deduct interest paid on credit or charge card accounts, a life insurance loan, an automobile or other consumer loan, delinquent taxes or on a personal note held by a bank or individual.

Interest paid on business debts should be deducted as a business expense on the appropriate business income schedule.

You may not deduct interest on an indebtedness of another person when you are not legally liable for payment of the interest. Nor may you deduct interest paid on a gambling debt or any other nonenforceable obligation. Interest paid on money borrowed to buy tax-exempt securities or single premium life insurance is not deductible.

Line 9—List the interest and points (including "seller-paid points") paid on your home mortgage to financial institutions and reported to you on federal Form 1098.

Line 10—List other interest paid on your home mortgage and not reported to you on federal Form 1098. Show name and address of individual to whom interest was paid.

Line 11—List points (including "seller-paid points") not reported to you on federal Form 1098. Points (including loan origination fees) charged only for the use of money and paid with funds other than those obtained from the lender are deductible over the life of the mortgage. However, points may be deducted in the year paid if all three of the following apply: (1) the loan was used to **buy, build or improve your main home**, and was secured by that home, (2) the points did not exceed the points usually charged in the area where the loan was made, and were figured as a percentage of the loan amount, and (3) if the loan was used to **buy or build** the home, you must have provided funds (see below) at least equal to the points charged. If the loan was used to **improve** the home, you must have paid the points with funds other than those obtained from the lender.

Funds provided by you include down payments, escrow deposits, earnest money applied at closing, and other amounts actually paid at closing. They do not include amounts you borrowed as part of the overall transaction.


Seller-Paid Points—If you are the buyer, you may be able to deduct points the seller paid in 2011. You can do this if the loan was used to buy your main home and the points meet item 2 above. You must reduce your basis in the home by those points, even if you do not deduct them.

If you are the seller, you **cannot** deduct the points as interest. Instead, include them as an expense of the sale.

This generally does not apply to points paid to refinance your mortgage. Federal rules apply. See federal Publication 936 for more information.

Line 12, Qualified Mortgage Insurance Premiums—Premiums that you pay or accrue for "qualified mortgage insurance" during 2011 in connection with home acquisition debt on your qualified home are deductible as home mortgage insurance premiums. Qualified mortgage insurance is mortgage insurance provided by the Veterans Administration, the Federal Housing Administration, or the Rural Housing Administration, and private mortgage insurance. Mortgage insurance premiums you paid or accrued on any mortgage insurance contract issued before January 1, 2007, are not deductible.

Limit on amount you can deduct. You cannot deduct your mortgage insurance premiums if the amount on Form 740, line 9, is more than \$109,000 (\$54,500 if married filing separately on a combined return or separate returns). If the amount on Form 740, line 9, is more than \$100,000 (\$50,000 if married filing separately on a combined return or separate returns), your deduction is limited and you must use the worksheet below to figure your deduction.



Line 13, Interest on Investment Property—Investment interest is interest paid on money you borrowed that is allocable to property held for investment. It does not include any interest allocable to a passive activity or to securities that generate tax-exempt income.

Complete and attach federal Form 4952, Investment Interest Expense Deduction, to figure your deduction.

Exception. You do not have to file federal Form 4952 if all three of the following apply:

- (a) your investment interest is not more than your investment income from interest and ordinary dividends,
- (b) you have no other deductible investment expenses, and

(c) you have no disallowed investment interest expense from 2010.

For more details, see federal Publication 550, Investment Income and Expenses.

Lines 15 through 19-Contributions

You may deduct what you actually gave to organizations that are religious, charitable, educational, scientific or literary in purpose. You may also deduct what you gave to organizations that work to prevent cruelty to children or animals. In general, contributions deductible for federal income tax purposes are also deductible for Kentucky.

Examples of qualifying organizations are:

- Churches, temples, synagogues, Salvation Army, Red Cross, CARE, Goodwill Industries, United Way, Boy Scouts, Girl Scouts, Boys and Girls Clubs of America, etc.
- Fraternal orders if the gifts will be used for the purposes listed above.
- Veterans' and certain cultural groups.
- Nonprofit schools, hospitals and organizations whose purpose is to find a cure for, or help people who have arthritis, asthma, birth defects, cancer, cerebral palsy, cystic fibrosis, diabetes, heart disease, hemophilia, mental illness or retardation, multiple sclerosis, muscular dystrophy, tuberculosis, etc.
- Federal, state and local governments if the gifts are solely for public purposes.

If you contributed to a qualifying charitable organization and also received a benefit from it, you may deduct only the amount that is more than the value of the benefit you received.

Contributions You MAY Deduct

Contributions may be in cash, property or out-of-pocket expenses you paid to do volunteer work for the kinds of organizations described above. If you drove to and from the volunteer work, you may take 14 cents a mile or the actual cost of gas and oil. Add parking and tolls to the amount you claim under either method. (Do not deduct any amounts that were repaid to you.)

Note: You are required to maintain receipts, cancelled checks or other reliable written documentation showing the name of the organization and the date and amount given to support claimed deductions for charitable contributions.

Separate contributions of \$250 or more require written substantiation from the donee organization in addition to your proof of payment. It is your responsibility to secure substantiation. A letter or other documentation from the qualifying charitable organization that acknowledges receipt of the contribution and shows the date and amount constitutes a receipt. This substantiation should be kept in your files. Do not send it with your return.

See federal Publication 526 for special rules that apply if:

- your total deduction for gifts of property is over \$500,
- you gave less than your entire interest in the property,
- your cash contributions or contributions of ordinary income property are more than 30 percent of Line 9, Form 740,
- your gifts of capital gain property to certain organizations are more than 20 percent of Line 9, Form 740, or
- you gave gifts of property that increased in value, made bargain sales to charity, or gave gifts of the use of property.

You MAY NOT Deduct as Contributions

Travel expenses (including meals and lodging) while away from home unless there was no significant element of personal pleasure, recreation or vacation in the travel. Political contributions.

- Dues, fees or bills paid to country clubs, lodges, fraternal orders or similar groups.
- Value of any benefit, such as food, entertainment or merchandise that you received in connection with a contribution to a charitable organization.

Cost of raffle, bingo or lottery tickets.

- Cost of tuition.
- Value of your time or service.

Value of blood given to a blood bank.

The transfer of a future interest in tangible personal property (generally, until the entire interest has been transferred).

Gifts to:

- Individuals.
- Foreign organizations.
- Groups that are run for personal profit.
- Groups whose purpose is to lobby for changes in the laws.
- Civic leagues, social and sports clubs, labor unions and chambers of commerce.

Line 15—Enter all of your contributions paid by cash or check (including out-of-pocket expenses).

Line 16—Enter your contributions of property. If you gave used items, such as clothing or furniture, deduct their fair market value at the time you gave them. Fair market value is what a willing buyer would pay a willing seller when neither has to buy or sell and both are aware of the conditions of the sale. If your total deduction for gifts of property is more than \$500, you must complete and attach federal Form 8283, Noncash Charitable Contributions. If your total deduction is over \$5,000, you may also have to obtain appraisals of the values of the donated property. See federal Form 8283 and its instructions for details.

Also include the value of a leasehold interest property contributed to a charitable organization to provide temporary housing for the homeless. Attach Schedule HH.

Recordkeeping—If you gave property, you should keep a receipt or written statement from the organization you gave the property to, or a reliable written record, that shows the organization's name and address, the date and location of the gift and a description of the property. You should also keep reliable written records for each gift of property that include the following information:

- (a) How you figured the property's value at the time you gave it. (If the value was determined by an appraisal, you should also keep a signed copy of the appraisal.)
- (b) The cost or other basis of the property if you must reduce it by any ordinary income or capital gain that would have resulted if the property had been sold at its fair market value.
- (c) How you figured your deduction if you chose to reduce your deduction for gifts of capital gain property.
- (d) Any conditions attached to the gift.
- (e) If the gift was a "qualified conservation contribution" under IRC Section 170(h), the fair market value of the underlying property before and after the gift, the type of legal interest donated and the conservation purpose furthered by the gift.

Line 17—Enter artistic charitable contributions. A deduction is allowed for "qualified artistic charitable contributions" of any literary, musical, artistic or scholarly composition, letter or memorandum, or similar property.

An amount equal to the fair market value of the property on the date contributed is allowable as a deduction. However, the deduction is limited to the amount of the taxpayer's artistic adjusted gross income for the taxable year.

The following requirements for a deduction must be met:

- (a) The property must have been created by the personal efforts of the taxpayer at least one year prior to the date contributed. The creation of this property cannot be related to the performance of duties while an officer or employee of the United States, any state or political subdivision thereof.
- (b) A written appraisal of the fair market value of the contributed property must be made by a qualified independent appraiser within one year of the date of the contribution. A copy of the appraisal must be attached to the tax return.
- (c) The contribution must be made to a qualified organization as described in this section.

Line 18—Enter any carryover of contributions that you were not able to deduct in an earlier year because they exceeded your adjusted gross income limit. See federal Publication 526 for details on how to figure your carryover.

Lines 20 through 22-Casualty and Theft Losses

Line 20—Enter casualty or theft losses of property that is not trade, business, rent or royalty property. Attach federal Form 4684, Casualties and Thefts, or a similar statement to figure your loss.

Losses You MAY Deduct

You may be able to deduct all or part of each loss caused by theft, vandalism, fire, storm, and car, boat and other accidents or similar causes. You may also be able to deduct money you had in a financial institution but lost because of the insolvency or bankruptcy of the institution.

You may deduct nonbusiness casualty or theft losses only to the extent that:

- (a) the amount of *each* separate casualty or theft loss is more than \$100, and
- (b) the total amount of *all* losses during the year is more than 10 percent of Line 9, Form 740.

Special rules apply if you had both gains and losses from nonbusiness casualties or thefts. See federal Form 4684 for details.

Losses You MAY NOT Deduct

Money or property misplaced or lost.

- Breakage of china, glassware, furniture and similar items under normal conditions.
- Progressive damage to property (buildings, clothes, trees, etc.) caused by termites, moths, other insects or disease.

Deduct the costs of proving you had a property loss as a miscellaneous deduction on Line 25, Schedule A. (Examples of these costs are appraisal fees and photographs used to establish the amount of your loss.)

For more details, see federal Publication 547, Nonbusiness Disasters, Casualties, and Thefts. It also gives information about federal disaster area losses.

Lines 23 through 28-Miscellaneous Deductions

Most miscellaneous deductions cannot be deducted in full. You must subtract 2 percent of your adjusted gross income from the total. Compute the 2 percent limit on Line 27.

Generally, the 2 percent limit applies to job-related expenses you paid for which you were not reimbursed (Line 23). The limit also applies to certain expenses you paid to produce or collect taxable income (Line 25). See the instructions for Lines 23 and 25 for examples of expenses to claim on these lines.

The 2 percent limit does not apply to certain other miscellaneous expenses that you may deduct. These expenses can be deducted in full on Line 29. The Line 29 instructions describe these expenses. Included are deductible gambling losses (to the extent of winnings) and certain job expenses of disabled employees. See federal Publication 529, Miscellaneous Deductions, for more information.

Expenses You MAY NOT Deduct

Political contributions.

- Personal legal expenses.
- Lost or misplaced cash or property (but see casualty and theft losses).

Expenses for meals during regular or extra work hours. The cost of entertaining friends.

Expenses of going to or from your regular workplace.

Education needed to meet minimum requirements for your job or that will qualify you for a new occupation.

Travel expenses for employment away from home if that period of employment exceeds one year.

Expenses of:

- (a) Travel as a form of education.
- (b) Attending a seminar, convention or similar meeting unless it is related to your employment.
- (c) Adopting a child, including a child with special needs.

Fines and penalties.

Expenses of producing tax-exempt income.

Amounts paid to organizations or establishments which have been found to practice discrimination.

Expenses Subject to the 2 Percent Limit

Important: The increase in first-year luxury automobile depreciation caps, the 30 percent and the 50 percent special depreciation allowance, the additional New York Liberty Zone Section 179 deduction for property placed in service after September 10, 2001, and the increased Section 179 deduction limits and thresholds for property placed in service after December 31, 2002, are not allowable for Kentucky tax purposes. For passenger automobiles purchased after September 10, 2001, you must compute Kentucky depreciation in accordance with the IRC in effect on December 31, 2001. Create a Kentucky Form 2106 by entering Kentucky at the top center of a federal Form 2106, Employee Business Expenses. Complete Section D-Depreciation of Vehicles in accordance with the IRC in effect on December 31, 2001. Attach a copy of the federal Form 2106 filed for federal income tax purposes if no adjustments are required.

Line 23 — Use this line to report job-related expenses you paid for which you were not reimbursed. You MUST first fill out Form 2106, Employee Business Expenses, or Form 2106-EZ, Unreimbursed Employee Business Expenses, if you claim any unreimbursed travel, transportation, meal or entertainment expenses for your job; or your employer paid you for any of your job-related expenses reportable on Line 23.

Enter the amount of unreimbursed employee business expense from Form 2106 or 2106-EZ on Line 23 of Schedule A.

If you do not have to fill out Form 2106 or 2106-EZ, list the type and amount of your expenses in the space provided. If you need more space, attach a statement showing the type and amount of the expense. Enter one total on Line 23.

Examples of expenses to include on Line 23 are:

Travel, transportation, meal or entertainment expense. (Note: If you have any of these expenses, you must use Form 2106 or 2106-EZ for all of your job-related expenses.)

Union dues.

- Safety equipment, small tools and supplies required for your job.
- Uniforms required by your employer, which you may not usually wear away from work.
- Protective clothing, required in your work, such as hard hats and safety shoes and glasses.
- Physical examinations required by your employer.
- Dues to professional organizations and chambers of commerce.
- Subscriptions to professional journals.
- Fees to employment agencies and other costs to look for a new job in your present occupation, even if you do not get a new job.
- Business use of part of your home but only if you use that part exclusively and on a regular basis in your work and for the convenience of your employer. For details, including limits that apply, see federal Publication 587, Business Use of Your Home.
- Education expenses you paid that were required by your employer, or by law or regulations, to keep your salary or job. In general, you may also include the cost of keeping or improving skills you must have in your job. For more details, see federal Publication 508, Educational Expenses. Some education expenses are not deductible. See "Expenses You MAY NOT Deduct."

Line 24—Use this line to report tax return preparation fees paid during the taxable year including fees paid for filing your return electronically.

Line 25—Use this line for amounts you paid to produce or collect taxable income and manage or protect property held for earning income. List the type and amount of each expense in the space provided. If you need more space, attach a state-

ment showing the type and amount of each expense. Enter one total on Line 25. Examples of these expenses are:

Safe deposit box rental.

- Certain legal and accounting fees.
- Clerical help and office rent.
- Custodial (e.g., trust account) fees.
- Your share of the investment expenses of a regulated investment company.
- Certain losses on nonfederally insured deposits in an insolvent or bankrupt financial institution. For more information (including limits on the amount you can deduct), see federal Publication 529.
- Deduction for repayment of amounts under a claim of right if \$3,000 or less.
- Expenses related to an activity not engaged in for profit. These expenses are limited to the income from the activity that you reported on federal Form 1040, Line 21. See Not-for-Profit Activities in federal Publication 535, Business Expenses, for details on how to figure the amount to deduct.

Line 29-Other Miscellaneous Deductions

Use this line to report miscellaneous deductions that are NOT subject to the 2 percent adjusted gross income limit. Only the expenses listed below can be deducted on Line 29.

Expenses NOT Subject to the 2 Percent Limit

- Gambling losses to the extent of gambling winnings. Gambling winnings must be included in federal adjusted gross income (Form 740, Line 5). (**Note**: Gambling losses must be verified by supplemental records. These include a diary and unredeemed tickets, payment slips and winning statements.)
- Federal estate tax on income in respect of a decedent.
- Amortizable bond premium on bonds acquired before October 23, 1986.
- Deduction for repayment of amounts under a claim of right if more than \$3,000. See federal Publication 525.
- Unrecovered investment in a pension.
- Impairment-related work expenses of a disabled person.
- Casualty and theft losses of income-producing property.

List the type and amount of each expense. Enter one total on Line 29. For more information on these expenses, see federal Publication 529.

Note: A credit for tax paid to another state on gambling income may be allowed if the income is taxed by **both** Kentucky and the other state. However, if you have paid tax on gambling income in another state **and** you claimed an itemized deduction on your Kentucky Schedule A for losses, the allowable credit may be reduced or eliminated.

Line 30-Total Itemized Deductions

Dividing Deductions Between Spouses—Married taxpayers who are filing separate returns or a combined return but using only one Schedule A must divide the itemized deductions. Complete page 2, Part I, Lines 1 through 5. If one spouse is not required to file a Kentucky return, total deductions may be divided between them based on the percentage of each spouse's income to total income or separate Schedules A may be filed.

Instructions for Form 2210-K

Purpose of Form—Use this form to determine if you owe an underpayment of estimated tax penalty for failing to prepay 70% of your tax liability and/or interest for failing to make four equal estimated tax installments timely. You may be subject to one or both even if you are due a refund when you file your tax return.

Underpayment of Estimated Tax Penalty—You may be charged an underpayment of estimated tax penalty if you did not prepay 70% of your tax liability and you did not meet one of the exceptions listed in Part I.

Estimated Tax Interest — You may also be charged interest if you failed to make four equal installments timely pursuant to KRS 141.305. These payments are due by April 15, June 15, September 15 of the taxable year, and on January 15 of the succeeding taxable year. Failure to make these equal installments timely may result in interest due pursuant to KRS 141.985. The interest is computed separately for each due date.

 If you paid estimated tax on January 16th or 17th, 2012, it is considered paid on January 15th, 2012, to the extent it is applied to the fourth required installment.

Part I-Exceptions and Exclusions—The underpayment of estimated tax penalty may not apply if one of the exceptions listed in Part I is met. If you meet one or more of the exceptions, check the appropriate block(s), complete the lines associated with the exception and check the "Form 2210-K attached" block on form 740, line 41a (Form 740-NP, line 41a). If none of the exceptions apply, go to Part II.

Part II—Figuring the Underpayment and Penalty—Only complete this section if the additional tax due exceeds \$500 and you do not meet one of the exceptions listed in Part I. Do not include amounts that were prepaid with extension or payments made after the due date of the fourth declaration installment. To avoid this penalty in the future, obtain and file Form 740-ES.

Part III – Required Annual Payment and Interest Calculation – This section is used to calculate your required annual payment. The required annual payment is used to calculate the amount of payment that you should have made each quarter. If you do not pay the required amount in each quarter, you will be subject to interest until that payment is made. You may not be required to pay estimated tax payments if you meet one of the following exceptions:

- Taxpayer died during the taxable year
- Declaration was not required until after September 1, 2011, and the taxpayer files a return and pays the full amount of the tax computed on the return on or before February 1, 2012.
- Two-thirds (2/3) or more of the gross income was from farming; this return is being filed on or before March 1, 2012; and the total tax due is being paid in full.
- Prepaid your last years tax liability with timely payments.

Lines 1–7—Calculates your required annual payment which is the lesser of your current years income tax liability or your previous years tax liability. If you have paid withholding that exceeds the lesser of the two, you do not owe interest and you do not need to complete the rest of the form.

Line 8—Multiply line 7, page 2, by 25 percent (.25) and enter amount in columns A through D. However, if your source(s) of income changed unexpectedly throughout the year or your income was received later in the year, the required number of installments may be fewer. A taxpayer who is not required to pay estimated tax in four equal installments at the beginning of the year may be required to make installment payments during the remainder of the year. Refer to the payment due dates at the top of columns A - D to determine how many installments you are required to make based on when your income changed or was received.

If you are required to make 3 installments, multiply line 7 by 33.3 percent (.333) and enter in columns B through D.

If you are required to make 2 installments, multiply line 7 by 50 percent (.50) and enter in columns C and D.

If you are required to only make 1 installment, multiply line 7 by 100 percent (1.00) and enter in column D.

Line 9—Enter the sum of estimated tax payments made and Kentucky withholding for each quarter. If you have Kentucky income tax withheld, multiply the total by 25 percent (.25) and enter in columns A through D. If you had a credit forward from a prior year return, enter the total amount in Column A only.

Note: Complete lines 10 through 17 for Column A before going to Column B, etc.

Line 10—Enter amount from line 17 of the previous column. This amount should be the overpayment if any from the previous column.

Line 12—Enter amount from line 16 of the previous column. This amount should be the underpayment amount from the previous column that will be carried over to each column until the payment is made.

Line 16—This is the underpayment amount for that column and any underpayment from the previous columns. The underpayment will continue to carryover to the next column until the payment is made or the due date, whichever is earlier.

Figuring the Interest—Interest will be calculated on each underpayment in each column from the payment due date written above line 8 to the date on line 18 or the date the payment was made, whichever is earlier. The underpayments will carryover to the next column and be added to that columns underpayment to calculate interest on that balance.

Line 18—Use this date to calculate the number of days that the current interest amount will be based upon, unless the underpayment was paid prior to this date.

Line 19—This is the number of days from the payment due date shown above line 8 to the date the amount on line 16 was paid or the date shown on line 18 for the column in which you are calculating interest.

For example, if your underpayment on line 16 for column A is \$1,000, you would calculate the interest from 4–15–11 to 6–15–11 and enter 61 days on line 19. If this \$1,000 remains unpaid, it will be added to any underpayment in column B and you would calculate interest from 6–15–11 until 9–15–11 which would be 92 days for that period, etc.

Line 20—The annual interest rate is established by the Department of Revenue for each calendar year. The interest rate for calendar year 2011 is 5 percent and the interest rate for calendar year 2012 is 6 percent. The interest calculation for the required third installment payment may be calculated using two different interest rates.

INSTRUCTIONS FOR FORM 5695-K

Purpose of Form—This form is used by a taxpayer to claim a tax credit for installation of energy efficiency products for residential and commercial property as provided by KRS 141.436. The nonrefundable credit shall apply against tax imposed under KRS 141.020 or 141.040, and KRS 141.0401 for taxable years beginning after December 31, 2008, and before January 1, 2016. An unused tax credit may be carried forward one year.

PART I - QUALIFICATIONS

The tax credit provided by KRS 141.436 shall apply in the tax year in which the installation is complete. If the installation was completed before January 1, 2011, or after December 31, 2011, you do not qualify for this credit. If you have taken the ENERGY STAR home or the ENERGY STAR manufactured home tax credit provided by KRS 141.437, you do not qualify for this credit.

PART II - INSTALLATION OF ENERGY EFFICIENCY PRODUCTS

Taxpayer's Residence or Single–family or Multifamily Residential Rental Unit:

Line 1—Enter the installed cost of qualified upgraded insulation. KRS 141.435(15) provides that "upgraded insulation" means insulation with the following R-value ratings: (a) Attic insulation rated R-38 or higher; (b) Exterior wall, crawl space, and basement exterior wall insulation rated R-13 or higher; and (c) Floor insulation rated R-19 or higher.

Line 2-Enter the amount on Line 1 multiplied by 30 percent (.30).

Line 3—Enter the total of the amounts from Form 720S, Schedule K–1, Line 26 and Form 765 or Form 765–GP, Schedule K–1, Line 27.

Line 4-Enter the total of Lines 2 and 3.

Line 6—Enter the smaller of Line 4 or Line 5.

Line 7—Enter the installed cost of qualified energy–efficient windows and storm doors. KRS 141.435(8) provides that "energy–efficient windows and storm doors" means windows and storm doors that are: (a) ENERGY STAR–labeled; and (b) Certified by the National Fenestration Rating Council as meeting the North–Central U.S. climate zone performance standards for U–factor (nonsolar heat conductance), solar heat gain coefficient, air leakage, visible–light transmittance, and condensation resistance.

Line 8-Enter the amount on Line 7 multiplied by 30 percent (.30).

Line 9—Enter the total of the amounts from Form 720S, Schedule K–1, Line 27 and Form 765 or Form 765–GP, Schedule K–1, Line 28.

Line 10—Enter the total of Lines 8 and 9.

Line 12—Enter the smaller of Line 10 or Line 11.

Line 13—Enter the installed cost of qualified energy property. KRS 141.435(12) provides that "qualified energy property" means the following property that meets the performance, quality, and certification standards of and that would have been eligible for the federal tax credit for residential energy property expenditures under 26 U.S.C. § 25C, as it existed on December 31, 2007: (a) An electric heat pump water heater; (b) An electric heat pump; (c) A closed loop geothermal heat pump; (d) An open loop geothermal heat pump; (e) A direct expansion (DX) geothermal heat pump; (f) A central air conditioner; (g) A natural gas, propane, or oil furnace or hot water heater; (h) A hot water boiler including outdoor wood-fired boiler units; or (i) An advanced main air circulating fan.

Line 14—Enter the amount on Line 13 multiplied by 30 percent (.30).

Line 15—Enter the total of the amounts from Form 720S, Schedule K–1, Line 28 and Form 765 or Form 765–GP, Schedule K–1, Line 29.

Line 16—Enter the total of Lines 14 and 15.

Line 18—Enter the smaller of Line 16 or Line 17.

Line 19—Enter the total of Lines 6, 12, and 18.

Line 21—Enter the smaller of Line 19 or Line 20.

Taxpayer's Residence or Single-family Residential Rental Unit:

Line 22—Enter the installed cost of a qualified active solar space-heating system. KRS 141.435(1) provides that "active solar space-heating system" means a system that: (a) Consists of solar energy collectors that collect and absorb solar radiation combined with electric fans or pumps to transfer and distribute that solar heat; (b) May include an energy storage space-heating system to provide heat when the sun is not shining; and (c) Is installed by a certified installer.

Line 23-Enter the installed cost of a qualified passive solar space-heating system. KRS 141.435(11) provides that "passive solar space-heating system" means a system that: (a) Takes advantage of the warmth of the sun through the use of design features such as large south-facing windows and materials in the floors or walls that absorb warmth during the day and release that warmth at night; (b) Includes one or more of the following designs: (i) Direct gain which stores and slowly releases heat energy collected from the sun shining directly into the building and warming materials such as tile or concrete; (ii) Indirect gain which uses materials that are located between the sun and the living space such as a wall to hold, store, and release heat; or (iii) Isolated gain which collects warmer air from an area that is remote from the living space, such as a sunroom attached to a house, and the warmer air flows naturally to the rest of the house; and (c) Meets the guidelines and technical requirements for passive solar design.

Line 24—Enter the installed cost of a qualified combined active solar space-heating and water-heating system. KRS 141.435(3) provides that a "combined active solar space-heating and water-heating system" means a system that meets the requirements of both an active solar space-heating system and a solar water-heating system and is installed by a certified installer.

Line 25—Enter the installed cost of a qualified solar water-heating system. KRS 141.435(14) provides that a "solar water-heating system" means a system that: (a) Uses solar-thermal energy to heat water; (b) Is an indirect pressurized glycol system that uses propylene glycol or an indirect drainback system that uses distilled water or propylene glycol; (c) Uses OG–100 solar thermal collectors that are certified by the Solar Rating and Certification Corporation and covered by a manufacturer's warranty of not less than five years; (d) Is installed by a certified installer; and (e) Is warranted by the certified installer for a period of not less than two years.

Line 26—Enter the installed cost of a qualified wind turbine or wind machine. KRS 141.435(16) provides that a "wind turbine" or "wind machine" means a turbine or machine used for

INSTRUCTIONS FOR FORM 5695-K

electricity that: (a) Is certified as meeting the U.S. Wind Industry Consensus Standards developed by the American Wind Energy Association in partnership with the U.S. Department of Energy; (b) Is covered by a manufacturer's warranty of not less than five years; (c) Is in compliance with all relevant building codes, height restriction variances, other special code requirements, and zoning ordinances; (d) Has been installed in accordance with all building codes and all permits were received prior to the start of construction and installation; (e) Is in compliance with all applicable Federal Aviation Administration regulations; (f) Meets all requirements of Article 705 of the National Electrical Code for electrical components and installations; and (g) Is rated and listed by Underwriters Laboratories.

Line 27-Enter the total of Lines 22 through 26.

Line 28—Enter the amount on Line 27 multiplied by 30 percent (.30).

Line 29—Enter the total of the amounts from Form 720S, Schedule K–1, Line 29 and Form 765 or Form 765–GP, Schedule K–1, Line 30.

Line 30—Enter the total of Lines 28 and 29.

Line 31—Enter the total watts of direct current (DC) (enter watts in space provided on this line) of the rated capacity of a qualified solar photovoltaic system multiplied by \$3. KRS 141.435(13) provides that a "solar photovoltaic system" means a system for electricity generation that: (a) Includes solar photovoltaic panels, structural attachments, electric wiring, inverters for converting direct current output to alternating current, and appropriate controls and safety measures for output monitoring; (b) Meets the requirements of Article 690 of the National Electrical Code; (c) Uses solar photovoltaic panels and inverters that are rated and listed by Underwriters Laboratories; and (d) Is installed by a certified installer.

Line 32—Enter the total of the amounts from Form 720S, Schedule K–1, Line 30 and Form 765 or Form 765–GP, Schedule K–1, Line 31.

Line 33—Enter the total of Lines 31 and 32.

Line 34—Enter the larger of Line 30 or Line 33.

Line 36—Enter the smaller of Line 34 or Line 35.

Multifamily Residential Rental Unit or Commercial Property:

Line 37—Enter the installed cost of a qualified active solar space-heating system. See instructions for Line 22 to determine qualified cost.

Line 38—Enter the installed cost of a qualified passive solar space–heating system. See instructions for Line 23 to determine qualified cost.

Line 39—Enter the installed cost of a qualified combined active solar space–heating and water–heating system. See instructions for Line 24 to determine qualified cost.

Line 40—Enter the installed cost of a qualified solar water-heating system. See instructions for Line 25 to determine qualified cost.

Line 41—Enter the installed cost of a qualified wind turbine or wind machine. See instructions for Line 26 to determine qualified cost.

Line 42—Enter the total of Lines 37 through 41. **30**

Line 43—Enter the amount on Line 42 multiplied by 30 percent (.30).

Line 44—Enter the total of the amounts from Form 720S, Schedule K–1, Line 31 and Form 765 or Form 765–GP, Schedule K–1, Line 32.

Line 45—Enter the total of Lines 43 and 44.

Line 46—Enter the total watts of direct current (DC) (enter watts in space provided on this line) of the rated capacity of a qualified solar photovoltaic system multiplied by \$3. See instructions for Line 31 to determine qualified cost.

Line 47—Enter the total of the amounts from Form 720S, Schedule K–1, Line 32 and Form 765 or Form 765–GP, Schedule K–1, Line 33.

Line 48-Enter the total of Lines 46 and 47.

Line 49—Enter the larger of Line 45 or Line 48.

Line 51—Enter the smaller of Line 49 or Line 50.

Commercial Property:

Line 52—Enter the installed cost of a qualified energy–efficient interior lighting system. KRS 141.435(6) provides that "energy– efficient interior lighting system" means an interior lighting system that meets the maximum reduction in lighting power density requirements for the federal energy efficient commercial building deduction under 26 U.S.C. § 179D, as in effect December 31, 2007.

Line 53—Enter the amount on Line 52 multiplied by 30 percent (.30).

Line 54—Enter the total of the amounts from Form 720S, Schedule K–1, Line 33 and Form 765 or Form 765–GP, Schedule K–1, Line 34.

Line 55—Enter the total of Lines 53 and 54.

Line 57—Enter the smaller of Line 55 or Line 56.

Line 58—Enter the installed cost of a qualified energy–efficient heating, cooling, ventilation, or hot water system. KRS 141.435(7) provides that "energy–efficient heating, cooling, ventilation, or hot water system" means a heating, cooling, ventilation, or hot water system that meets the requirements for the federal energy–efficient commercial building deduction under 26 U.S.C. § 179D, as in effect December 31, 2007.

Line 59—Enter the amount on Line 58 multiplied by 30 percent (.30).

Line 60—Enter the total of the amounts from Form 720S, Schedule K–1, Line 34 and Form 765 or Form 765–GP, Schedule K–1, Line 35.

Line 61—Enter the total of Lines 59 and 60.

Line 63—Enter the smaller of Line 61 or Line 62.

Line 64-Enter the total of Lines 57 and 63.

Line 65—Enter the total of Lines 21, 36, 51 and 64.

Line 66—Enter the carry forward balance of any Energy Efficiency Products Tax Credit earned in 2010, if applicable.

Line 67-Enter the total of Lines 65 and 66.

Instructions for Form 8863-K

Purpose of Form—Use Form 8863-K to calculate and claim your education credits. The education credits are: the Hope Credit and the Lifetime Learning Credit. These credits are based on qualified education expenses paid to an eligible postsecondary educational institution located in Kentucky. If you elected to claim the education credit for federal purposes rather than the tuition and fees deduction, you must make that same election for Kentucky purposes.

Caution: Requirements for the 2011 Kentucky Education Tuition Tax Credit are different from the federal education requirements due to Kentucky not adopting the American Recovery and Reinvestment Act of 2009.

Qualified Education Expenses—Generally, qualified education expenses are amounts paid in 2011 for tuition and fees required for the student's enrollment or attendance at an eligible educational institution. It does not matter whether the expenses were paid in cash, by check, by credit card, or with borrowed funds.

Eligible Educational Institution located in Kentucky—An eligible educational institution is generally any accredited public, nonprofit, or private college, university, vocational school, or other postsecondary institution. Also, the institution must be eligible to participate in a student aid program administered by the Department of Education. The institution must also be physically located in Kentucky to qualify.

Part I, Qualifications—All questions in Part I must be answered yes to be eligible for the Kentucky Education Tuition Tax Credit.

Part II, Hope Credit—You may be able to take a credit of up to 25% of \$1,800 for qualified education expenses paid for each student who qualifies for the Hope Credit. The Hope Credit equals 100% of the first \$1,200 and 50% of the next \$1,200 of qualified expenses paid for each eligible student. For Kentucky, the credit is then limited to 25% for a maximum amount allowed of \$450 for each student who qualified. You can take the Hope Credit for a student if all of the following apply.

- As of the beginning of 2011, the student had not completed the first 2 years of postsecondary education (generally, the freshman and sophomore years of college), as determined by the eligible educational institution. For this purpose, do not include academic credit awarded solely because of the student's performance on proficiency exams.
- The student was enrolled in 2011 in a program that leads to a degree, certificate, or other recognized educational credential.
- The student was taking at least one-half the normal fulltime workload for his or her course of study for at least one academic period beginning in 2011.
- The Hope Credit was not claimed for that student's expenses in more than one prior tax year.
- The student has not been convicted of a felony for possessing or distributing a controlled substance.
- **Note:** If a student does not meet all of the above qualifications, you may be able to take the Lifetime Learning Credit for part or all of the student's qualified education expenses.

Line 1, Columns A and B—Enter student's name, Social Security number and the name and address of qualified Kentucky institution.

Line 1, Column C—Enter qualified expenses; do not enter more than \$2,400 for each student.

Line 1, Column D—Enter the amount from Column C or \$1,200, whichever is smaller.

Line 1, Column E-Add Column C and Column D.

Line 1, Column F—Enter one-half of the amount in Column E.

Line 2—Add all amounts in Column F for all students to compute your tentative Hope credit. If you have expenses for more than two students, attach a list to Form 8863-K and list the total for all students on Line 2. If you are taking the Lifetime Learning Credit for another student, go to Part III; otherwise go to Part IV.

Part III—Lifetime Learning Credit—You may be able to take 25% of the Lifetime Learning Credit that equals 20% of qualified expenses paid, up to a maximum of \$10,000 of qualified expenses per return. The maximum amount of Lifetime Learning Credit you can claim on your tax return for the tax year is \$2,000. For Kentucky, the Lifetime Learning Credit is then limited to 25% of the \$2,000 for a maximum allowed of \$500 per return.

Line 3, Column A–D–Enter student's name, Social security number, name and address of qualified Kentucky institution and amount of qualified expenses.

Line 4—Add all amounts in Column D for all students.

Line 5—Enter the smaller of Line 4 or \$10,000.

Line 6—Multiply Line 5 by 20%. Do not enter more than \$2,000. This is your tentative Lifetime Learning Credit.

Line 7—Add Line 2 (tentative Hope Credit) and Line 6 (tentative Lifetime Learning Credit) to get your tentative Kentucky Education Credits. Enter the amount on Line 7 and on page 2, Line 8.

Part IV-Allowable Education Credits-

Line 9 – Line 13—You cannot take any Kentucky Education Credits if your federal adjusted gross income (federal Form 1040, Line 37 or 1040A, Line 21) exceeds \$122,000 if married, filing jointly or married, filing separately on a combined return (\$61,000 if single). If you are filing a separate return, you do not qualify for this credit. If your income is greater than \$100,000, you may only be entitled to a portion of the credits, if any. Proceed to Line 14 if your income is less than \$100,000.

Line 14—Enter the amount from Line 8 if your credit was not limited based on income. If the credit was limited based on income, multiply the amount on Line 8 by the decimal amount on Line 13.

Line 15—Multiply Line 14 by 25% (.25). This is your tentative Kentucky allowable credit.

Line 16—Enter the tentative tax from Form 740 or Form 740-NP, page 1, Line 22.

Line 17—Enter the amount from page 2, Part V, Line 37. This is the allowable credit carryforward from prior year(s). If there is no carryforward, enter zero.

Line 18—Subtract Line 17 from Line 16.

Line 19-Enter the smaller of Line 18 or Line 15.

Line 20—Add Lines 17 and 19. Enter here and on Form 740 or Form 740-NP, Line 23. This is your allowable 2011 education credit.

Line 21—If Line 18 is smaller than Line 15, subtract Line 18 from Line 15. This is the amount of unused credit carryforward from 2011 to 2012. Maintain records for following years.

Part V, Credit Carryforward from Prior Years—The Kentucky Education Tuition Tax credit can be carried forward for up to 5 years if unused during the preceding tax year(s). You must have completed Form 8863-K for any prior year in which you are claiming a credit carryforward.

									-			
lf Taxable			If Taxable Income But Not			lf Taxable Income But Not			lf Taxable Income But Not			
ls Over	Over	Тах	ls Over	Over	Tax	ls Over	Over	Tax	ls Over	Over	Tax	
\$0	\$ 100	\$ 1	\$ 6,500	\$ 6,600	\$208	\$13,000	\$13,100	\$573	\$19,500	\$19,600	\$ 950	
100	200	3	6,600	6,700	213	13,100	13,200	579	19,600	19,700	956	
200	300	5	6,700	6,800	218	13,200	13,300	585	19,700	19,800	962	
300	400	7	6,800	6,900	223	13,300	13,400	590	19,800	19,900	967	
400	500	9	6,900	7,000	228	13,400	13,500	596	19,900	20,000	973	
500	600	11	7,000	7,100	233	13,500	13,600	602	20,000	20,100	979	
600	700	13	7,100	7,200	238	13,600	13,700	608	20,100	20,200	985	
700	800	15	7,200	7,300	243	13,700	13,800	614	20,200	20,300	991	
800	900	17	7,300	7,400	248	13,800	13,900	619	20,300	20,400	996	
900	1,000	19	7,400	7,500	253	13,900	14,000	625	20,400	20,500	1,002	
1,000	1,100	21	7,500	7,600	258	14,000	14,100	631	20,500	20,600	1,008	
1,100	1,200	23	7,600	7,700	263	14,100	14,200	637	20,600	20,700	1,014	
1,200	1,300	25	7,700	7,800	268	14,200	14,300	643	20,700	20,800	1,020	
1,300	1,400	27	7,800	7,900	273	14,300	14,400	648	20,800	20,900	1,025	
1,400	1,500	29	7,900	8,000	278	14,400	14,500	654	20,900	21,000	1,031	
1,500	1,600	31	8,000	8,100	283	14,500	14,600	660	21,000	21,100	1,037	
1,600	1,700	33	8,100	8,200	289	14,600	14,700	666	21,100	21,200	1,043	
1,700	1,800	35	8,200	8,300	295	14,700	14,800	672	21,200	21,300	1,049	
1,800	1,900	37	8,300	8,400	300	14,800	14,900	677	21,300	21,400	1,054	
1,900	2,000	39	8,400	8,500	306	14,900	15,000	683	21,400	21,500	1,060	
2,000	2,100	41	8,500	8,600	312	15,000	15,100	689	21,500	21,600	1,066	
2,100	2,200	43	8,600	8,700	318	15,100	15,200	695	21,600	21,700	1,072	
2,200	2,300	45	8,700	8,800	324	15,200	15,300	701	21,700	21,800	1,078	
2,300	2,400	47	8,800	8,900	329	15,300	15,400	706	21,800	21,900	1,083	
2,400	2,500	49	8,900	9,000	335	15,400	15,500	712	21,900	22,000	1,089	
2,500	2,600	51	9,000	9,100	341	15,500	15,600	718	22,000	22,100	1,095	
2,600	2,700	53	9,100	9,200	347	15,600	15,700	724	22,100	22,200	1,101	
2,700	2,800	55	9,200	9,300	353	15,700	15,800	730	22,200	22,300	1,107	
2,800	2,900	57	9,300	9,400	358	15,800	15,900	735	22,300	22,400	1,112	
2,900	3,000	59	9,400	9,500	364	15,900	16,000	741	22,400	22,500	1,118	
3,000	3,100	62	9,500	9,600	370	16,000	16,100	747	22,500	22,600	1,124	
3,100	3,200	65	9,600	9,700	376	16,100	16,200	753	22,600	22,700	1,130	
3,200	3,300	68	9,700	9,800	382	16,200	16,300	759	22,700	22,800	1,136	
3,300	3,400	71	9,800	9,900	387	16,300	16,400	764	22,800	22,900	1,141	
3,400	3,500	74	9,900	10,000	393	16,400	16,500	770	22,900	23,000	1,147	
3,500	3,600	77	10,000	10,100	399	16,500	16,600	776	23,000	23,100	1,153	
3,600	3,700	80	10,100	10,200	405	16,600	16,700	782	23,100	23,200	1,159	
3,700	3,800	83	10,200	10,300	411	16,700	16,800	788	23,200	23,300	1,165	
3,800	3,900	86	10,300	10,400	416	16,800	16,900	793	23,300	23,400	1,170	
3,900	4,000	89	10,400	10,500	422	16,900	17,000	799	23,400	23,500	1,176	
4,000	4,100	92	10,500	10,600	428	17,000	17,100	805	23,500	23,600	1,182	
4,100	4,200	96	10,600	10,700	434	17,100	17,200	811	23,600	23,700	1,188	
4,200	4,300	100	10,700	10,800	440	17,200	17,300	817	23,700	23,800	1,194	
4,300	4,400	104	10,800	10,900	445	17,300	17,400	822	23,800	23,900	1,199	
4,400	4,500	108	10,900	11,000	451	17,400	17,500	828	23,900	24,000	1,205	
4,500	4,600	112	11,000	11,100	457	17,500	17,600	834	24,000	24,100	1,211	
4,600	4,700	116	11,100	11,200	463	17,600	17,700	840	24,100	24,200	1,217	
4,700	4,800	120	11,200	11,300	469	17,700	17,800	846	24,200	24,300	1,223	
4,800	4,900	124	11,300	11,400	474	17,800	17,900	851	24,300	24,400	1,228	
4,900	5,000	128	11,400	11,500	480	17,900	18,000	857	24,400	24,500	1,234	
5,000	5,100	133	11,500	11,600	486	18,000	18,100	863	24,500	24,600	1,240	
5,100	5,200	138	11,600	11,700	492	18,100	18,200	869	24,600	24,700	1,246	
5,200	5,300	143	11,700	11,800	498	18,200	18,300	875	24,700	24,800	1,252	
5,300	5,400	148	11,800	11,900	503	18,300	18,400	880	24,800	24,900	1,257	
5,400	5,500	153	11,900	12,000	509	18,400	18,500	886	24,900	25,000	1,263	
5,500	5,600	158	12,000	12,100	515	18,500	18,600	892	25,000	25,100	1,269	
5,600	5,700	163	12,100	12,200	521	18,600	18,700	898	25,100	25,200	1,275	
5,700	5,800	168	12,200	12,300	527	18,700	18,800	904	25,200	25,300	1,281	
5,800	5,900	173	12,300	12,400	532	18,800	18,900	909	25,300	25,400	1,286	
5,900	6,000	178	12,400	12,500	538	18,900	19,000	915	25,400	25,500	1,292	
6,000	6,100	183	12,500	12,600	544	19,000	19,100	921	25,500	25,600	1,298	
6,100	6,200	188	12,600	12,700	550	19,100	19,200	927	25,600	25,700	1,304	
6,200	6,300	193	12,700	12,800	556	19,200	19,300	933	25,700	25,800	1,310	
6,300	6,400	198	12,800	12,900	561	19,300	19,400	938	25,800	25,900	1,315	
6,400	6,500	203	12,900	13,000	567	19,400	19,500	944	25,900	26,000	1,321	

f Income			ncome			ncome			ncome	
But Not Over	Тах	ls Over	But Not Over	Tax	ls Over	But Not Over	Tax	ls Over	But Not Over	Tax
\$26,100	\$1,327	\$32,500	\$32,600	\$1,704	\$39,000	\$39,100	\$2,081	\$45,500	\$45,600	\$2,458
26,200	1,333	32,600	32,700	1,710	39,100	39,200	2,087	45,600	45,700	2,464
26,300	1,339	32,700	32,800	1,716	39,200	39,300	2,093	45,700	45,800	2,470
26,400	1,344	32,800	32,900	1,721	39,300	39,400	2,098	45,800	45,900	2,475
26,500	1,350	32,900	33,000	1,727	39,400	39,500	2,104	45,900	46,000	2,481
26,600	1,356	33,000	33,100	1,733	39,500	39,600	2,110	46,000	46,100	2,487
26,700	1,362	33,100	33,200	1,739	39,600	39,700	2,116	46,100	46,200	2,493
26,800	1,368	33,200	33,300	1,745	39,700	39,800	2,122	46,200	46,300	2,499
26,900	1,373	33,300	33,400	1,750	39,800	39,900	2,127	46,300	46,400	2,504
27,000	1,379	33,400	33,500	1,756	39,900	40,000	2,133	46,400	46,500	2,510
27,100	1,385	33,500	33,600	1,762	40,000	40,100	2,139	46,500	46,600	2,516
27,200	1,391	33,600	33,700	1,768	40,100	40,200	2,145	46,600	46,700	2,522
27,300	1,397	33,700	33,800	1,774	40,200	40,300	2,151	46,700	46,800	2,528
27,400	1,402	33,800	33,900	1,779	40,300	40,400	2,156	46,800	46,900	2,533
27,500	1,408	33,900	34,000	1,785	40,400	40,500	2,162	46,900	47,000	2,539
27,600	1,414	34,000	34,100	1,791	40,500	40,600	2,168	47,000	47,100	2,545
27,700	1,420	34,100	34,200	1,797	40,600	40,700	2,174	47,100	47,200	2,551
27,800	1,426	34,200	34,300	1,803	40,700	40,800	2,180	47,200	47,300	2,557
27,900	1,431	34,300	34,400	1,808	40,800	40,900	2,185	47,300	47,400	2,562
28,000	1,437	34,400	34,500	1,814	40,900	41,000	2,191	47,400	47,500	2,568
28,100	1,443	34,500	34,600	1,820	41,000	41,100	2,197	47,500	47,600	2,574
28,200	1,449	34,600	34,700	1,826	41,100	41,200	2,203	47,600	47,700	2,580
28,300	1,455	34,700	34,800	1,832	41,200	41,300	2,209	47,700	47,800	2,586
28,400	1,460	34,800	34,900	1,837	41,300	41,400	2,214	47,800	47,900	2,591
28,500	1,466	34,900	35,000	1,843	41,400	41,500	2,220	47,900	48,000	2,597
28,600	1,472	35,000	35,100	1,849	41,500	41,600	2,226	48,000	48,100	2,603
28,700	1,478	35,100	35,200	1,855	41,600	41,700	2,232	48,100	48,200	2,609
28,800	1,484	35,200	35,300	1,861	41,700	41,800	2,238	48,200	48,300	2,615
28,900	1,489	35,300	35,400	1,866	41,800	41,900	2,243	48,300	48,400	2,620
29,000	1,495	35,400	35,500	1,872	41,900	42,000	2,249	48,400	48,500	2,626
29,100	1,501	35,500	35,600	1,878	42,000	42,100	2,255	48,500	48,600	2,632
29,200	1,507	35,600	35,700	1,884	42,100	42,200	2,261	48,600	48,700	2,638
29,300	1,513	35,700	35,800	1,890	42,200	42,300	2,267	48,700	48,800	2,644
29,400	1,518	35,800	35,900	1,895	42,300	42,400	2,272	48,800	48,900	2,649
29,500	1,524	35,900	36,000	1,901	42,400	42,500	2,278	48,900	49,000	2,655
29,600	1,530	36,000	36,100	1,907	42,500	42,600	2,284	49,000	49,100	2,661
29,700	1,536	36,100	36,200	1,913	42,600	42,700	2,290	49,100	49,200	2,667
29,800	1,542	36,200	36,300	1,919	42,700	42,800	2,296	49,200	49,300	2,673
29,900	1,547	36,300	36,400	1,924	42,800	42,900	2,301	49,300	49,400	2,678
30,000	1,553	36,400	36,500	1,930	42,900	43,000	2,307	49,400	49,500	2,684
30,100	1,559	36,500	36,600	1,936	43,000	43,100	2,313	49,500	49,600	2,690
30,200	1,565	36,600	36,700	1,942	43,100	43,200	2,319	49,600	49,700	2,696
30,300	1,571	36,700	36,800	1,948	43,200	43,300	2,325	49,700	49,800	2,702
30,400	1,576	36,800	36,900	1,953	43,300	43,400	2,330	49,800	49,900	2,707
30,500	1,582	36,900	37,000	1,959	43,400	43,500	2,336	49,900	50,000	2,713
30,600	1,588	37,000	37,100	1,965	43,500	43,600	2,342	50,000	50,100	2,719
30,700	1,594	37,100	37,200	1,971	43,600	43,700	2,348	50,100	50,200	2,725
30,800	1,600	37,200	37,300	1,977	43,700	43,800	2,354	50,200	50,300	2,731
30,900	1,605	37,300	37,400	1,982	43,800	43,900	2,359	50,300	50,400	2,736
31,000	1,611	37,400	37,500	1,988	43,900	44,000	2,365	50,400	50,500	2,742
31,100	1,617	37,500	37,600	1,994	44,000	44,100	2,371	50,500	50,600	2,748
31,200	1,623	37,600	37,700	2,000	44,100	44,200	2,377	50,600	50,700	2,754
31,300	1,629	37,700	37,800	2,006	44,200	44,300	2,383	50,700	50,800	2,760
31,400	1,634	37,800	37,900	2,011	44,300	44,400	2,388	50,800	50,900	2,765
31,500	1,640	37,900	38,000	2,017	44,400	44,500	2,394	50,900	51,000	2,771
31,600	1,646	38,000	38,100	2,023	44,500	44,600	2,400	51,000	51,100	2,777
31,700	1,652	38,100	38,200	2,029	44,600	44,700	2,406	51,100	51,200	2,783
31,800	1,658	38,200	38,300	2,035	44,700	44,800	2,412	51,200	51,300	2,789
31,900	1,663	38,300	38,400	2,040	44,800	44,900	2,417	51,300	51,400	2,794
32,000	1,669	38,400	38,500	2,046	44,900	45,000	2,423	51,400	51,500	2,800
32,100	1,675	38,500	38,600	2,052	45,000	45,100	2,429	51,500	51,600	2,806
32,200	1,681	38,600	38,700	2,058	45,100	45,200	2,435	51,600	51,700	2,812
32,300	1,687	38,700	38,800	2,064	45,200	45,300	2,441	51,700	51,800	2,818
32,400	1,692	38,800	38,900	2,069	45,300	45,400	2,446	51,800	51,900	2,823
32,500	1,698	38,900	39,000	2,075	45,400	45,500	2,452	51,900	52,000	2,829
	Income But Not Over \$26,100 26,200 26,200 26,300 26,400 26,500 26,600 26,700 27,000 27,000 27,200 27,200 27,200 27,200 27,200 27,200 27,200 27,200 27,200 27,200 27,200 27,200 27,200 28,000 28,000 28,000 28,000 28,000 28,000 28,000 28,000 28,000 28,000 28,000 28,000 29,000 30,000 30,000 30,000 30,000 30,000 30,000 31,000 31,000 31,000 31,000 31,000 31,000 31,000 31,000 31,000 31,000 31,000 31,000 31,000 31,000 31,000 31,000 31,000 31,000 32,000 32,000 32,000 32,000 32,000 32,000 32,000	Income But Not Over Tax \$26,100 \$1,327 26,200 1,333 26,300 1,339 26,400 1,344 26,500 1,350 26,600 1,362 26,800 1,368 26,900 1,373 27,000 1,391 27,300 1,397 27,400 1,402 27,500 1,408 27,600 1,414 27,700 1,437 28,000 1,431 28,000 1,443 28,200 1,443 28,200 1,443 28,500 1,466 28,600 1,472 28,700 1,478 28,800 1,489 29,000 1,501 29,000 1,501 29,100 1,501 29,200 1,507 29,300 1,513 29,000 1,542 29,000 1,513 29,000 1,513<	Income But Not Over Tax Is Over \$26,100 \$1,327 \$32,500 26,200 1,333 32,600 26,300 1,339 32,700 26,600 1,350 32,900 26,600 1,368 33,200 26,600 1,368 33,200 26,800 1,373 33,300 27,000 1,373 33,300 27,000 1,391 33,600 27,200 1,391 33,600 27,500 1,408 33,900 27,600 1,414 34,000 27,700 1,420 34,100 27,800 1,426 34,200 27,800 1,426 34,200 28,000 1,443 34,600 28,000 1,443 34,600 28,000 1,443 34,600 28,000 1,443 34,600 28,000 1,444 35,100 28,600 1,445 35,000 28,600 1,455	Income But Not Over Tax Taxable Income But Not SQC But Not Over \$26,100 \$1,327 \$32,500 \$32,600 \$26,200 1,333 32,600 32,700 26,300 1,339 32,700 32,800 26,500 1,356 32,900 33,000 26,600 1,356 33,000 33,100 26,600 1,358 33,200 33,300 26,800 1,373 33,300 33,400 27,000 1,397 33,700 33,800 27,000 1,397 33,700 33,800 27,400 1,402 33,800 34,000 27,600 1,414 34,000 34,200 27,800 1,426 34,200 34,400 28,000 1,437 34,400 34,600 28,000 1,443 34,600 34,900 28,000 1,443 34,500 35,100 28,000 1,448 35,200 35,100 28,000 1,448	Income But Not Over Tax Taxable Income But Not Over Tax \$226,100 \$1,327 \$32,600 \$32,600 \$1,704 \$26,100 \$1,333 \$32,600 \$2,700 1,710 26,600 1,333 \$32,700 \$32,600 \$1,704 26,600 1,350 \$2,900 \$3,000 1,727 26,600 1,366 \$3,000 \$3,300 1,733 26,600 1,368 \$3,200 \$3,300 1,745 26,600 1,368 \$3,200 \$3,300 1,775 27,100 1,385 \$3,500 \$3,600 1,762 27,200 1,391 \$3,600 \$3,700 1,779 27,600 1,414 \$4,000 \$4,000 1,779 27,600 1,414 \$4,000 \$4,000 1,779 27,600 1,414 \$4,000 \$4,000 1,803 27,600 1,414 \$4,000 \$4,000 1,803 27,600 1,414 \$4,000 \$4,000	Income But Not Over Tax Taxble Income But Not Is Over Taxble I But Not Over Taxble I Tax Taxble I Is Over \$26,100 \$1,327 \$32,500 \$32,600 \$1,704 \$39,000 26,200 1,333 32,600 32,700 1,716 39,200 26,600 1,356 33,000 33,000 1,721 39,300 26,600 1,362 33,100 33,200 1,723 39,600 26,600 1,362 33,100 33,200 1,745 39,900 27,000 1,373 33,300 33,600 1,762 40,000 27,000 1,379 33,600 33,700 1,768 40,100 27,000 1,414 34,000 34,100 1,779 40,300 27,000 1,412 34,000 34,000 1,779 40,500 27,000 1,413 34,000 34,000 1,785 40,400 27,000 1,413 34,000 34,000 1,787 40,500 27,000	Income But Not Over Taxable Income But Not 26,200 Taxable Income S2,200 Taxable Income S2,200 <thtaxable income<br="">S2,20</thtaxable>	$ \begin{array}{ $	Income But Not Over Taxble Income But Not \$26,100 \$1,327 \$32,500 \$32,600 \$1,704 \$39,100 \$2,081 \$46,500 \$26,400 1,334 32,700 32,900 1,716 \$39,400 33,000 2,093 46,600 \$26,600 1,356 33,000 33,100 1,733 39,600 2,116 46,000 \$26,600 1,365 33,000 1,727 39,400 39,600 2,116 46,000 \$27,000 1,362 33,500 1,766 39,900 40,000 2,133 46,000 \$27,000 1,373 33,600 1,762 40,000 40,100 2,137 46,600 \$27,000 1,373 33,600 1,776 40,400 40,400 2,162 46,600 \$27,000 1,402 33,900 1,776 40,400 40,600 2,164 46,600	

Taxable			lf Taxable Ir			lf Taxable I			lf Taxable Iı		
Is Over	But Not Over	Tax	ls Over	But Not Over	Tax	ls Over	But Not Over	Tax	ls Over	But Not Over	Tax
\$52,000 52,100 52,200 52,300 52,400	\$52,100 52,200 52,300 52,400 52,500	\$2,835 2,841 2,847 2,852 2,858	\$58,500 58,600 58,700 58,800 58,900	\$58,600 58,700 58,800 58,900 59,000	\$3,212 3,218 3,224 3,229 3,235	\$65,000 65,100 65,200 65,300 65,400	\$65,100 65,200 65,300 65,400 65,500	\$3,589 3,595 3,601 3,606 3,612	\$71,500 71,600 71,700 71,800 71,900	\$71,600 71,700 71,800 71,900 72,000	\$3,966 3,972 3,978 3,983 3,983 3,989
52,500	52,600	2,864	59,000	59,100	3,241	65,500	65,600	3,618	72,000	72,100	3,995
52,600	52,700	2,870	59,100	59,200	3,247	65,600	65,700	3,624	72,100	72,200	4,001
52,700	52,800	2,876	59,200	59,300	3,253	65,700	65,800	3,630	72,200	72,300	4,007
52,800	52,900	2,881	59,300	59,400	3,258	65,800	65,900	3,635	72,300	72,400	4,012
52,900	53,000	2,887	59,400	59,500	3,264	65,900	66,000	3,641	72,400	72,500	4,018
53,000	53,100	2,893	59,500	59,600	3,270	66,000	66,100	3,647	72,500	72,600	4,024
53,100	53,200	2,899	59,600	59,700	3,276	66,100	66,200	3,653	72,600	72,700	4,030
53,200	53,300	2,905	59,700	59,800	3,282	66,200	66,300	3,659	72,700	72,800	4,036
53,300	53,400	2,910	59,800	59,900	3,287	66,300	66,400	3,664	72,800	72,900	4,041
53,400	53,500	2,916	59,900	60,000	3,293	66,400	66,500	3,670	72,900	73,000	4,047
53,500	53,600	2,922	60,000	60,100	3,299	66,500	66,600	3,676	73,000	73,100	4,053
53,600	53,700	2,928	60,100	60,200	3,305	66,600	66,700	3,682	73,100	73,200	4,059
53,700	53,800	2,934	60,200	60,300	3,311	66,700	66,800	3,688	73,200	73,300	4,065
53,800	53,900	2,939	60,300	60,400	3,316	66,800	66,900	3,693	73,300	73,400	4,070
53,900	54,000	2,945	60,400	60,500	3,322	66,900	67,000	3,699	73,400	73,500	4,076
54,000	54,100	2,951	60,500	60,600	3,328	67,000	67,100	3,705	73,500	73,600	4,082
54,100	54,200	2,957	60,600	60,700	3,334	67,100	67,200	3,711	73,600	73,700	4,088
54,200	54,300	2,963	60,700	60,800	3,340	67,200	67,300	3,717	73,700	73,800	4,094
54,300	54,400	2,968	60,800	60,900	3,345	67,300	67,400	3,722	73,800	73,900	4,099
54,400	54,500	2,974	60,900	61,000	3,351	67,400	67,500	3,728	73,900	74,000	4,105
54,500	54,600	2,980	61,000	61,100	3,357	67,500	67,600	3,734	74,000	74,100	4,111
54,600	54,700	2,986	61,100	61,200	3,363	67,600	67,700	3,740	74,100	74,200	4,117
54,700	54,800	2,992	61,200	61,300	3,369	67,700	67,800	3,746	74,200	74,300	4,123
54,800	54,900	2,997	61,300	61,400	3,374	67,800	67,900	3,751	74,300	74,400	4,128
54,900	55,000	3,003	61,400	61,500	3,380	67,900	68,000	3,757	74,400	74,500	4,134
55,000	55,100	3,009	61,500	61,600	3,386	68,000	68,100	3,763	74,500	74,600	4,140
55,100	55,200	3,015	61,600	61,700	3,392	68,100	68,200	3,769	74,600	74,700	4,146
55,200	55,300	3,021	61,700	61,800	3,398	68,200	68,300	3,775	74,700	74,800	4,152
55,300	55,400	3,026	61,800	61,900	3,403	68,300	68,400	3,780	74,800	74,900	4,157
55,400	55,500	3,032	61,900	62,000	3,409	68,400	68,500	3,786	74,900	75,000	4,163
55,500	55,600	3,038	62,000	62,100	3,415	68,500	68,600	3,792	75,000	75,100	4,169
55,600	55,700	3,044	62,100	62,200	3,421	68,600	68,700	3,798	75,100	75,200	4,175
55,700	55,800	3,050	62,200	62,300	3,427	68,700	68,800	3,804	75,200	75,300	4,181
55,800	55,900	3,055	62,300	62,400	3,432	68,800	68,900	3,809	75,300	75,400	4,187
55,900	56,000	3,061	62,400	62,500	3,438	68,900	69,000	3,815	75,400	75,500	4,193
56,000 56,100 56,200 56,300 56,400	56,100 56,200 56,300 56,400 56,500	3,067 3,073 3,079 3,084 3,090	62,500 62,600 62,700 62,800 62,900	62,600 62,700 62,800 62,900 63,000	3,444 3,450 3,456 3,461 3,467	69,000 69,100 69,200 69,300 69,400	69,100 69,200 69,300 69,400 69,500	3,821 3,827 3,833 3,838 3,838 3,844	75,500 75,600 75,700 75,800 75,900	75,600 75,700 75,800 75,900 76,000	4,199 4,205 4,211 4,217 4,223
56,500	56,600	3,096	63,000	63,100	3,473	69,500	69,600	3,850	76,000	76,100	4,229
56,600	56,700	3,102	63,100	63,200	3,479	69,600	69,700	3,856	76,100	76,200	4,235
56,700	56,800	3,108	63,200	63,300	3,485	69,700	69,800	3,862	76,200	76,300	4,241
56,800	56,900	3,113	63,300	63,400	3,490	69,800	69,900	3,867	76,300	76,400	4,247
56,900	57,000	3,119	63,400	63,500	3,496	69,900	70,000	3,873	76,400	76,500	4,253
57,000	57,100	3,125	63,500	63,600	3,502	70,000	70,100	3,879	76,500	76,600	4,259
57,100	57,200	3,131	63,600	63,700	3,508	70,100	70,200	3,885	76,600	76,700	4,265
57,200	57,300	3,137	63,700	63,800	3,514	70,200	70,300	3,891	76,700	76,800	4,271
57,300	57,400	3,142	63,800	63,900	3,519	70,300	70,400	3,896	76,800	76,900	4,277
57,400	57,500	3,148	63,900	64,000	3,525	70,400	70,500	3,902	76,900	77,000	4,283
57,500	57,600	3,154	64,000	64,100	3,531	70,500	70,600	3,908	77,000	77,100	4,289
57,600	57,700	3,160	64,100	64,200	3,537	70,600	70,700	3,914	77,100	77,200	4,295
57,700	57,800	3,166	64,200	64,300	3,543	70,700	70,800	3,920	77,200	77,300	4,301
57,800	57,900	3,171	64,300	64,400	3,548	70,800	70,900	3,925	77,300	77,400	4,307
57,900	58,000	3,177	64,400	64,500	3,554	70,900	71,000	3,931	77,400	77,500	4,313
58,000	58,100	3,183	64,500	64,600	3,560	71,000	71,100	3,937	77,500	77,600	4,319
58,100	58,200	3,189	64,600	64,700	3,566	71,100	71,200	3,943	77,600	77,700	4,325
58,200	58,300	3,195	64,700	64,800	3,572	71,200	71,300	3,949	77,700	77,800	4,331
58,300	58,400	3,200	64,800	64,900	3,577	71,300	71,400	3,954	77,800	77,900	4,337
58,400	58,500	3,206	64,900	65,000	3,583	71,400	71,500	3,960	77,900	78,000	4,343

H H H H H H H Taxable Income Ta												
Is Over Tax Is Over Over Tax Is Over Over Tax \$77.000 \$78.100 \$43.50 \$44.500 \$44.500 \$44.500 \$44.500 \$51.50 \$77.000 \$77.800 \$77.000 \$77.800 \$77.000 \$77.000 \$77.000 \$77.000 \$77.000 \$77.000 \$57.500 \$77.000 \$77.000 \$57.500 \$77.000 \$77.000 \$57.500 \$77.000 \$77.000 \$57.800 \$77.000 \$77.000 \$57.800 \$77.000 <td< td=""><td></td><td>Income</td><td></td><td></td><td>ncome</td><td></td><td></td><td>ncome</td><td></td><td></td><td></td><td></td></td<>		Income			ncome			ncome				
77.100 77.200 4.355 84.700 4.745 91.100 91.200 51.35 97.600 97.700 57.251 78.200 7.84.00 4.367 84.300 84.300 4.757 91.200 91.400 51.41 97.700 97.200 5.231 78.400 75.00 4.373 85.700 85.700 4.785 91.400 91.400 51.84 99.700 98.100 55.81 78.600 78.700 4.337 85.300 85.400 4.787 91.800 91.400 51.84 98.100 98.100 98.400 55.81 78.000 78.000 4.337 85.300 85.400 4.787 91.800 91.000 51.81 98.400 98.400 98.400 55.57 79.000 74.300 4.421 85.700 85.800 85.700 82.700 92.400 5.215 98.700 98.800 98.600 98.700 98.800 98.600 98.700 98.800 98.600 5.577 79.000 74.400 4.425 85.800 86.700 4.811 92.200 5.213	ls Over		Tax	Is Over		Tax	ls Over		Tax	ls Over		Tax
78,600 78,700 74,800 4,385 85,100 85,200 4,775 91,600 91,800 5,175 98,200 5,555 78,000 78,300 4,337 85,200 88,400 4,787 91,800 5,171 98,200 5,557 79,000 4,409 85,600 85,700 4,805 92,200 5,189 98,600 92,700 5,189 98,600 98,700 5,807 79,100 4,401 85,600 85,700 88,600 4,811 92,200 5,189 98,600 92,700 5,109 98,600 5,537 79,600 7,9,500 4,423 88,000 86,100 4,823 92,600 5,731 99,000 98,000 5,619 79,600 7,9,700 4,441 88,100 4,814 92,700 5,251 99,000 99,000 5,621 79,800 4,451 86,200 86,300 4,814 92,200 93,000 5,240 93,000 5,240 99,000 99,000	78,100 78,200 78,300 78,400	78,200 78,300 78,400 78,500	4,355 4,361 4,367 4,373	84,600 84,700 84,800 84,900	84,700 84,800 84,900 85,000	4,745 4,751 4,757 4,763	91,100 91,200 91,300 91,400	91,200 91,300 91,400 91,500	5,135 5,141 5,147 5,153	97,600 97,700 97,800 97,900	97,700 97,800 97,900 98,000	5,525 5,531 5,537 5,543
79,100 79,200 4,415 85,600 85,600 84,000 5,201 98,600 98,700 5,851 79,200 79,300 4,427 85,700 85,800 4,811 92,200 5,201 98,700 5,860 5,591 79,400 79,500 4,433 85,800 86,000 4,811 92,200 5,213 98,800 98,800 5,591 79,600 79,500 4,443 86,100 66,200 4,835 92,600 5,225 99,100 99,100 5,603 79,500 4,451 86,600 86,400 4,647 92,800 5,237 99,300 99,400 99,500 5,633 79,800 4,451 86,700 86,600 86,700 4,865 93,100 93,200 5,243 99,800 99,800 5,651 80,000 80,100 4,467 86,800 4,871 93,200 93,200 5,249 99,800 99,800 5,651 80,000 80,500 4,871 83,200 93,300 5,227 99,800 99,800 5,651 80	78,600 78,700 78,800	78,700 78,800 78,900	4,385 4,391 4,397	85,100 85,200 85,300	85,200 85,300 85,400	4,775 4,781 4,787	91,600 91,700 91,800	91,700 91,800 91,900	5,165 5,171 5,177	98,100 98,200 98,300	98,200 98,300 98,400	5,555 5,561 5,567
73,700 73,700 4,445 86,200 4,835 92,700 92,205 93,100 99,200 93,200 5,515 73,800 73,800 4,457 86,300 86,400 4,847 92,800 92,201 93,300 5,221 93,300 93,400 95,500 5,633 80,000 80,000 4,463 86,600 4,859 93,300 93,200 5,255 99,700 99,800 99,800 99,600 95,600 95,700 5,643 80,200 80,400 4,447 86,600 86,700 4,885 93,300 93,400 99,800 100,000 5,661 80,800 80,800 4,447 86,800 4,871 93,300 93,400 5,217 99,900 100,000 5,661 80,800 80,800 4,511 87,200 87,600 4,913 33,700 93	79,100 79,200 79,300	79,200 79,300 79,400	4,415 4,421 4,427	85,600 85,700 85,800	85,700 85,800 85,900	4,805 4,811 4,817 4,823	92,100 92,200 92,300	92,200 92,300 92,400	5,195 5,201 5,207	98,600 98,700 98,800	98,700 98,800 98,900	5,585 5,591 5,597
80,100 80,200 4,475 86,600 86,700 4,865 93,100 93,200 5,255 99,700 99,700 5,661 80,300 80,400 4,481 86,600 4,877 93,200 93,400 5,267 99,800 99,800 5,651 80,400 80,500 4,493 86,900 87,100 4,889 93,500 93,600 5,267 99,800 4,511 87,200 87,200 4,889 93,500 93,800 5,287 80,600 80,700 4,511 87,200 87,300 4,907 93,800 5,287 80,800 81,000 4,511 87,700 87,800 4,913 94,000 5,301 81,100 4,523 87,600 87,900 4,931 94,400 94,400 5,327 81,400 81,400 4,513 87,600 4,931 94,400 94,400 5,321 81,400 81,600 4,553 87,900 88,000 4,931 94,400 5,333 81,600 4,571 88,300 4,9491 94,500 5,35	79,600 79,700 79,800	79,700 79,800 79,900	4,445 4,451 4,457	86,100 86,200 86,300	86,200 86,300 86,400	4,835 4,841 4,847	92,600 92,700 92,800	92,700 92,800 92,900	5,225 5,231 5,237	99,100 99,200 99,300	99,200 99,300 99,400	5,615 5,621 5,627
80,600 80,700 4,505 87,100 87,200 4,895 93,600 93,700 5,285 80,800 80,900 4,511 87,200 87,200 4,907 93,800 5,297 80,900 81,000 4,523 87,400 87,500 4,913 93,900 94,000 5,303 81,000 81,200 4,523 87,600 87,700 4,925 94,100 94,200 5,315 81,200 4,531 87,700 87,800 4,931 94,200 94,300 5,321 81,300 81,400 4,553 87,000 88,000 4,943 94,400 5,321 81,400 81,500 4,553 88,000 84,943 94,400 5,333 81,500 81,600 4,571 88,200 4,955 94,600 5,333 81,500 81,700 4,583 88,000 4,967 94,800 94,900 5,367 81,900 82,000 4,571 88,700 89,900 95,000 5,363 82,000 82,000 4,977 95,900 95,000	80,100 80,200 80,300	80,200 80,300 80,400	4,475 4,481 4,487	86,600 86,700 86,800	86,700 86,800 86,900	4,865 4,871 4,877	93,100 93,200 93,300	93,200 93,300 93,400	5,255 5,261 5,267	99,600 99,700 99,800	99,700 99,800 99,900	5,645 5,651 5,657
	80,600 80,700 80,800	80,700 80,800 80,900	4,505 4,511 4,517	87,100 87,200 87,300	87,200 87,300 87,400	4,895 4,901 4,907	93,600 93,700 93,800	93,700 93,800 93,900	5,285 5,291 5,297			
8160081700 $4,665$ 8810088200 $4,955$ $94,600$ $94,700$ $5,345$ 81,70081,8004,57788,30088,4004,961 $94,700$ $94,800$ $5,351$ 81,90082,0004,58388,40088,500 $4,973$ $94,900$ $95,000$ $5,363$ 82,00082,2004,58388,40088,600 $4,973$ $94,900$ $95,000$ $5,363$ 82,00082,2004,58988,600 $4,973$ $94,900$ $95,100$ $5,363$ 82,20082,3004,60188,70088,800 $4,991$ $95,200$ $5,375$ 82,20082,3004,60188,70088,800 $4,991$ $95,200$ $5,381$ 82,30082,4004,61788,80089,900 $5,001$ $5,387$ 82,40082,6004,61989,00089,100 $5,003$ $95,700$ $5,401$ 82,60082,7004,62589,10089,200 $5,031$ $95,700$ $5,411$ 82,80082,9004,63789,30089,400 $5,027$ $95,800$ $5,411$ 82,80083,1004,64389,400 $89,500$ $5,031$ $95,900$ $5,411$ 82,80083,0004,66189,700 $89,600$ $5,039$ $96,000$ $5,432$ 83,00083,1004,66189,700 $89,600$ $5,039$ $96,000$ $5,443$ 83,20083,6004,67389,900 $90,000$ $5,660$ <t< td=""><td>81,100 81,200 81,300</td><td>81,200 81,300 81,400</td><td>4,535 4,541 4,547</td><td>87,600 87,700 87,800</td><td>87,700 87,800 87,900</td><td>4,925 4,931 4,937</td><td>94,100 94,200 94,300</td><td>94,200 94,300 94,400</td><td>5,315 5,321 5,327</td><td></td><td></td><td></td></t<>	81,100 81,200 81,300	81,200 81,300 81,400	4,535 4,541 4,547	87,600 87,700 87,800	87,700 87,800 87,900	4,925 4,931 4,937	94,100 94,200 94,300	94,200 94,300 94,400	5,315 5,321 5,327			
82,100 $82,200$ $4,595$ $88,600$ $88,700$ $4,981$ $95,100$ $95,200$ $5,375$ $82,200$ $82,300$ $4,607$ $88,800$ $88,900$ $4,997$ $95,300$ $5,381$ $82,300$ $82,400$ $4,607$ $88,800$ $89,900$ $5,003$ $95,400$ $5,387$ $82,400$ $82,500$ $4,613$ $88,900$ $89,000$ $5,003$ $95,400$ $95,500$ $5,393$ $82,600$ $82,700$ $4,625$ $89,000$ $89,000$ $5,015$ $95,500$ $5,393$ $82,600$ $82,700$ $4,625$ $89,100$ $5,021$ $95,700$ $5,600$ $5,411$ $82,800$ $82,900$ $4,631$ $89,200$ $89,300$ $5,021$ $95,900$ $5,411$ $82,800$ $82,900$ $4,631$ $89,400$ $5,027$ $95,800$ $5,411$ $82,900$ $4,631$ $89,400$ $89,500$ $5,033$ $96,000$ $5,411$ $82,900$ $4,643$ $89,400$ $89,500$ $5,033$ $96,000$ $5,411$ $82,900$ $83,100$ $4,643$ $89,700$ $89,600$ $5,033$ $96,000$ $5,411$ $83,200$ $83,00$ $4,643$ $89,700$ $89,700$ $5,045$ $96,100$ $5,423$ $83,000$ $83,00$ $4,661$ $89,700$ $5,051$ $96,200$ $96,300$ $5,441$ $83,300$ $83,600$ $4,673$ $89,900$ $5,057$ $96,300$ $5,441$ $83,500$ $83,600$ $4,673$ $89,900$ $5,057$ <td>81,600 81,700 81,800</td> <td>81,700 81,800 81,900</td> <td>4,565 4,571 4,577</td> <td>88,100 88,200 88,300</td> <td>88,200 88,300 88,400</td> <td>4,955 4,961 4,967</td> <td>94,600 94,700 94,800</td> <td>94,700 94,800 94,900</td> <td>5,345 5,351 5,357</td> <td></td> <td></td> <td></td>	81,600 81,700 81,800	81,700 81,800 81,900	4,565 4,571 4,577	88,100 88,200 88,300	88,200 88,300 88,400	4,955 4,961 4,967	94,600 94,700 94,800	94,700 94,800 94,900	5,345 5,351 5,357			
82,600 $82,700$ $4,625$ $89,100$ $89,200$ $5,015$ $95,600$ $95,700$ $5,405$ $82,700$ $82,800$ $4,631$ $89,200$ $89,300$ $5,021$ $95,700$ $95,800$ $5,411$ $82,800$ $82,900$ $4,637$ $89,300$ $89,400$ $5,027$ $95,800$ $95,900$ $5,417$ $82,900$ $83,000$ $4,643$ $89,400$ $89,500$ $5,033$ $95,900$ $96,000$ $5,423$ $83,000$ $4,649$ $89,500$ $89,600$ $5,039$ $96,000$ $96,100$ $5,429$ $83,100$ $83,200$ $4,655$ $89,600$ $89,700$ $5,045$ $96,100$ $96,200$ $5,435$ $83,200$ $83,200$ $4,667$ $89,800$ $89,700$ $5,051$ $96,200$ $96,300$ $5,441$ $83,300$ $83,400$ $4,667$ $89,800$ $89,900$ $5,057$ $96,300$ $96,400$ $5,447$ $83,400$ $83,500$ $4,673$ $89,900$ $90,000$ $5,063$ $96,400$ $96,500$ $5,453$ $83,600$ $83,700$ $4,685$ $90,100$ $90,200$ $5,075$ $96,600$ $5,453$ $83,600$ $83,700$ $4,685$ $90,100$ $90,200$ $5,087$ $96,800$ $5,471$ $83,800$ $4,697$ $90,300$ $5,087$ $96,800$ $5,471$ $83,800$ $4,697$ $90,300$ $5,087$ $96,800$ $5,477$ $83,900$ $4,697$ $90,300$ $5,087$ $96,800$ $5,477$ $83,900$	82,100 82,200 82,300	82,200 82,300 82,400	4,595 4,601 4,607	88,600 88,700 88,800	88,700 88,800 88,900	4,985 4,991 4,997	95,100 95,200 95,300	95,200 95,300 95,400	5,375 5,381 5,387			
83,100 83,200 4,655 89,600 89,700 5,045 96,100 96,200 5,435 83,200 83,300 4,661 89,700 89,800 5,051 96,200 96,300 5,441 83,300 83,400 4,667 89,800 89,900 5,057 96,300 96,400 5,447 83,400 83,500 4,673 89,900 90,000 5,063 96,400 96,500 5,453 83,500 83,600 4,679 90,000 90,100 5,069 96,600 96,700 5,465 83,700 83,800 4,691 90,200 5,075 96,600 96,700 5,465 83,700 83,800 4,691 90,200 90,300 5,081 96,700 96,800 5,471 83,800 83,900 4,697 90,300 90,400 5,087 96,800 96,900 5,477 83,800 84,000 4,703 90,400 90,500 5,093 96,900 97,100 5,483 84,000 84,100 4,721 90,700 97,105 97	82,600 82,700 82,800	82,700 82,800 82,900	4,625 4,631 4,637	89,100 89,200 89,300	89,200 89,300 89,400	5,015 5,021 5,027	95,600 95,700 95,800	95,700 95,800 95,900	5,405 5,411 5,417			
83,600 83,700 4,685 90,100 90,200 5,075 96,600 96,700 5,465 83,700 83,800 4,691 90,200 90,300 5,081 96,700 96,800 5,471 83,800 83,900 4,697 90,300 90,400 5,087 96,800 96,900 5,477 83,900 84,000 4,703 90,400 90,500 5,093 96,900 97,000 5,483 84,000 84,100 4,703 90,600 90,700 5,105 97,100 5,489 84,100 84,200 4,715 90,600 90,700 5,105 97,100 97,200 5,495 84,200 84,300 4,721 90,700 90,800 5,111 97,200 97,300 5,501 84,300 84,400 4,727 90,800 90,900 5,117 97,300 97,400 5,507	83,100 83,200 83,300	83,200 83,300 83,400	4,655 4,661 4,667	89,600 89,700 89,800	89,700 89,800 89,900	5,045 5,051 5,057	96,100 96,200 96,300	96,200 96,300 96,400	5,435 5,441 5,447			
84,100 84,200 4,715 90,600 90,700 5,105 97,100 97,200 5,495 84,200 84,300 4,721 90,700 90,800 5,111 97,200 97,300 5,501 84,300 84,400 4,727 90,800 90,900 5,117 97,300 97,400 5,507	83,600 83,700 83,800	83,700 83,800 83,900	4,685 4,691 4,697	90,100 90,200 90,300	90,200 90,300 90,400	5,075 5,081 5,087	96,600 96,700 96,800	96,700 96,800 96,900	5,465 5,471 5,477			
	84,100 84,200 84,300	84,200 84,300 84,400	4,715 4,721 4,727	90,600 90,700 90,800	90,700 90,800 90,900	5,105 5,111 5,117	97,100 97,200 97,300	97,200 97,300 97,400	5,495 5,501 5,507			

YOUR RIGHTS AS A KENTUCKY TAXPAYER

As a Kentucky taxpayer, you have the right to expect the DOR to honor its mission and uphold your rights every time you contact or are contacted by the DOR.

RIGHTS OF TAXPAYER

Privacy—You have the right to privacy of information provided to the DOR.

Assistance—You have the right to advice and assistance from the DOR in complying with state tax laws.

Explanation—You have the right to a clear and concise explanation of:

- basis of assessment of additional taxes, interest and penalties, or the denial or reduction of any refund or credit claim;
- procedure for protest and appeal of a determination of the DOR; and
- tax laws and changes in tax laws so that you can comply with the law.

Protest and Appeal—You have the right to protest and appeal a determination of the DOR if you disagree with an assessment of tax or penalty, reduction or a denial of a refund, a revocation of a license or permit, or other determination made by the DOR.

Conference – You have the right to request a conference to discuss the issue.

Representation—You have the right to representation by your authorized agent (attorney, accountant or other person) in any hearing or conference with the DOR. You have the right to be informed of this right prior to the conference or hearing. If you intend for your representative to attend the conference or hearing in your place, you may be required to give your representative a power of attorney before the DOR can discuss tax matters with your authorized agent.

Recordings—You have the right to make an audio recording of any meeting, conference, or hearing with the DOR. The DOR has the right to make an audio recording, if you are notified in writing in advance or if you make a recording. You have the right to receive a copy of the recording.

Consideration—You have the right to consideration of:

- waiver of penalties or collection fees if "reasonable cause" for reduction or waiver is given ("reasonable cause" is defined in KRS 131.010(9) as: "an event, happening, or circumstance entirely beyond the knowledge or control of a taxpayer who has exercised due care and prudence in the filing of a return or report or the payment of monies due the department pursuant to law or administrative regulation");
- installment payments of delinquent taxes, interest and penalties;
- waiver of interest and penalties, but not taxes, resulting from incorrect written advice from the DOR if all facts were given and the law did not change or the courts did not issue a ruling to the contrary;

- · extension of time for filing reports or returns; and
- payment of charges incurred resulting from an erroneous filing of a lien or levy by the DOR.

Guarantee—You have the right to a guarantee that DOR employees are not paid, evaluated or promoted based on taxes assessed or collected, or a tax assessment or collection quota or goal imposed or suggested.

Damages—You have the right to file a claim for actual and direct monetary damages with the Kentucky Board of Claims if a DOR employee willfully, recklessly and intentionally disregards your rights as a Kentucky taxpayer.

Interest—You may have the right to receive interest on an overpayment of tax.

DEPARTMENT OF REVENUE RESPONSIBILITIES

The DOR has the responsibility to:

- perform audits, conduct conferences and hearings with you at reasonable times and places;
- authorize, require or conduct an investigation or surveillance of you only if it relates to a tax matter;
- make a written request for payment of delinquent taxes which are due and payable at least 30 days prior to seizure and sale of your assets;
- conduct educational and informational programs to help you understand and comply with the laws;
- publish clear and simple statements to explain tax procedures, remedies, your rights and obligations, and the rights and obligations of the DOR;
- notify you in writing when an erroneous lien or levy is released and, if requested, notify major credit reporting companies in counties where lien was filed;
- advise you of procedures, remedies and your rights and obligations with an original notice of audit or when an original notice of tax due is issued, a refund or credit is denied or reduced, or whenever a license or permit is denied, revoked or canceled;
- notify you in writing prior to termination or modification of a payment agreement;
- furnish copies of the agent's audit workpapers and a written narrative explaining the reason(s) for the assessment;
- resolve tax controversies on a fair and equitable basis at the administrative level whenever possible; and
- notify you in writing at your last known address at least 60 days prior to publishing your name on a list of delinquent taxpayers for which a tax or judgment lien has been filed.

* * * * * * * * * * * * * *

This information merely summarizes your rights as a Kentucky taxpayer and the responsibilities of the Department of Revenue. The Kentucky Taxpayers' Bill of Rights may be found in the Kentucky Revised Statutes (KRS) at Chapter 131.041–131.081. Additional rights and responsibilities are provided for in KRS 131.020, 131.110, 131.170, 131.183, 131.500, 131.654, 133.120, 133.130, 134.580 and 134.590.





Electronic Filing

It's fast, it's easy, it's simply the best way to file.....

Free File options

- Many taxpayers are eligible to *e-file* using *free* commercial online tax preparation software.
- Visit www.revenue.ky.gov and click on to see if you qualify for free federal and **free** Kentucky filing options offered by the tax software industry.

It's fast, easy and convenient.

- Faster refund.
- *Direct deposit* and receive your refund even faster. *Direct deposit is available only through e-file.*
- Sign your return electronically and file a completely paperless return.
- Get an electronic acknowledgment that the Department of Revenue has received your return.
- Pay any additional tax owed by using direct debit. Direct debit is available only through e-file.
- Prepare and file your federal and state returns at the same time.
- File from the comfort of your home 24 hours a day, 7 days a week.

It's accurate and secure.

- Approved software ensures more accurate returns due to edits within the program.
- Department of Revenue computers quickly and automatically process return information.
- IRS/Kentucky *e-file* meets or exceeds all government security standards.
- Over 60% of Kentucky taxpayers chose *e-file* in 2010.